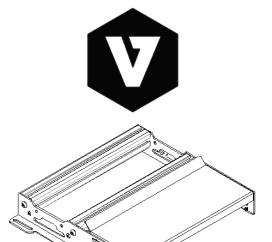
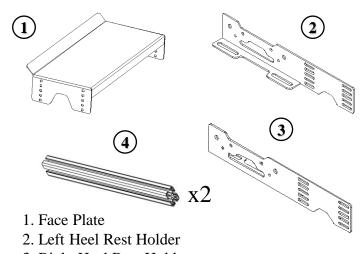
VNM PEDAL HEEL REST **Quick Guide**



Content



- 3. Right Heel Rest Holder
- 4. Aluminum Profiles

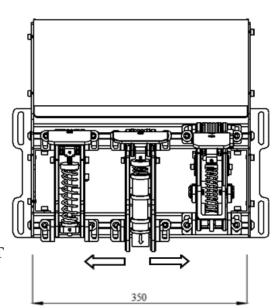
Set up with VNM Pedal Set

✓ The Control box can be installed on the back of pedal heel rest. Install by M6 scew and T nut with profile 4040 aluninum bar.

M6x16

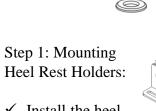


✓ Install your pedal units to the aluminum profile. Tighten the bolts with the included T nuts and washers

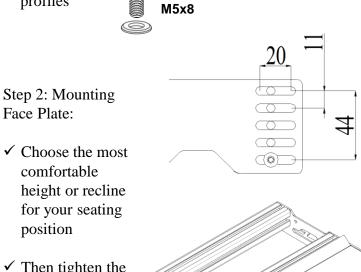


Set up

M8x20



✓ Install the heel rest holders on the aluminum profiles



- Face Plate:
- ✓ Then tighten the bolts with the included nuts and washers





Mounting Drawing

