
OFFICE FURNITURE TECH LTD

A

Pe

CONNEX MODULAR BENCH DESKING

Connex bench desking is based on one principle – simplicity. With its clean lines and elegant form, Connex offers a choice of classic tried and tested configurations from a single desk to hundreds of workstations in a wide variety of sizes to fit any office space. The legs can be shared between bench clusters, which not only look aesthetically pleasing, but save space and decreases costs.



PRODUCT SPECS

BS EN527-2:2016



DESK SHAPES



Straight



Triple back-to-back bench desks



Single Desks

Single Add-on Units



CODE	W	D	Н	RRP	W
CO128	1200	800	725	£410	•
CO148	1400	800	725	£431	D
CO168	1600	800	725	£461	

Single straight desks 800mm deep with two cable access ports
Rectangular steel framework in silver or white with excellent strength & stability



CODE	W	D	Н	RRP	W
CO128-AB	1200	800	725	£291	• • •
CO148-AB	1400	800	725	£314	D D
CO168-AB	1600	800	725	£370	

White (WH)

Walnut (W)

· Single desk add-on units 800mm deep, supplied with a recessed centre leg · Recessed leg is positioned in the centre of the bench desks



Oak (O)

Grey Oak (GO)

Beech (B)

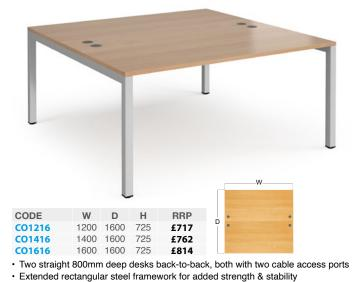
Silver (S)

White (WH)



Back-to-Back Desks

Back-to-Back Add-on Units






Two straight 800mm deep add-on units back-to-back, supplied with a centre leg

· Recessed leg is positioned in the centre of the bench desks and can be extended

Double Back-to-Back Desks



Triple Back-to-Back Desks





Start simple then Connex add-on units!



Step 1

Select a starter unit which can be single desk or back-to-back desks. Choose your add-on unit in the same width and finish as the starter unit



Step 2

Remove one set of legs from the starter unit and add to the end of the add-on unit



Step 3

Connect the add-on unit to the starter unit. Simply repeat the process connect more add-on units to create runs of desks

Beam

Steel legs and framework for enhanced strength and stability

Mass cable riser

Manages all the cables from the desk to the floor

CODE	W	D	Н	RRP
COUEDCR	450	50	700	£165



Offering choice is essential when creating a space for an agile workforce, and Connex's clever design and versatile components help you to do more with less.

Through its twin fixed beam steel frame construction, Connex is robust enough to cope with the rigours of a busy office and is an ideal modular system for high density office spaces.

Double cable trays

Double trays to fit back-to-back desks

CODE	USAGE	W	D	Н	RRP
COU12DCT	Fits 1200 wide desk	1000	300	100	£116
COU14DCT	Fits 1400 wide desk	1200	300	100	£126
COU16DCT	Fits 1600 wide desk	1400	300	100	£141

Cable trays

Central drop down cable trays for easy cable management on back-to-back desks

Single cable trays

Single trays to fit single desks

CODE	USAGE	W	D	Н	RRP
COU12SCT	Fits 1200 wide desk	1000	75	50	£74
COU14SCT	Fits 1400 wide desk	1200	75	50	£84
COU16SCT	Fits 1600 wide desk	1400	75	50	£94

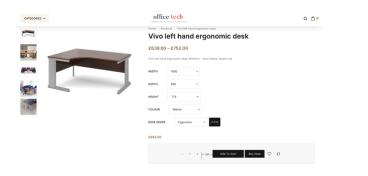


did you knowhow quick, simple and easy it is to place your order online with us?

select your products

SEATING SOFT SEAT	TING SCREENS	STEEL STORAGE	WOODEN	HOME OFFICE POWER MODULES
				< 0 0 0 0
		Į.	赤	*
desk	dec	ip .	Vantage 200 3 lever asynchro operators cha	
2752.00 £639.00 - £	2752.00 £43	34.00 - £559.00	£220.00 - £278.00	£185.00 - £256.00
	desk	desk des	desk deep	desk deep asynchro operators cha

select your specification and add it to the cart



and fill in the form with your invoice details

	Buy with & Pay	
	- 0R-	
Billing details	Ship to a different address?	
RST NAME *	ORDER NOTES (OPTIONAL)	
	Notes about your order, e.g. special notes for d	elivery.
AST NAME *		
	Your order	
COMPANY NAME (OPTIONAL)	Wid	
	160	
COUNTRY / REGION *	Dep	ch:
United Kingdom (UK)	. 800	
TREET ADDRESS .	Hei	pin:
House number and street name	Vivo left hand ergonamic desk × 1725	£682.00
House manufact and screet manufactor	Col	
Apartment, suite, unit, etc. (optional)	Visi	
TOWN / CITY :		k Shape: momic
COUNTY (OPTIONAL)	Subtotal	E682.00
	TOTAL	£682.00
OSTCODE -	Credit Card (Stripe)	
	Pay with your credit card via Stripe.	
HONE (OPTIONAL)	CARD NUMBER *	=
	EXPRY DATE -	lac. 1
	MARY MALE -	
MAIL ADDRESS *	CARD CODE (CVC) *	
	ovo	