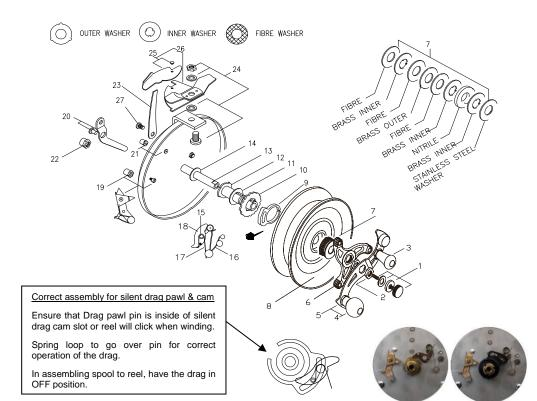
A BETTER WAY TO FISH.™

ALVEY



A BETTER WAY TO FISH.™

ALVEY

SALT &

10 YEAR

Key	Part	Description	Key	Part	Description
1	R6E4	Spindle Screw Set	15	R7M3	Drag Pawl Rivet
2	R7F2	Handle-plate Lock Nut	16	R5H1	Drag Lever Spring
3	R4F5	Rapid Handle Assy	17	R5G3-LH	Drag Pawl Spring
4	R4F7	Power Handle Assy	18	R7J4	Drag Pawl
5	R7E21	Handle-plate Assembly	19	R5E6	Ratchet Assembly
6	R7D11	Drag Tension Star	20	R5C2	Drag Lever & Rivet
7	R7B/C5	Drag Washer Set	21	R7K2	Drag Knob & Wheel
8	R4A-700	Spool Only	22	R6F3	Dome Nut
9	R7L1	Silent Drag Cam	23	R2G11	Base Lock Spring
10	R5B5	Fish Alert Wheel	24	R2DEF2	Base Bolt Assembly
11	R7H1	Friction Tube Washer	25	R2H2	Lever & Rivet
12	R7A4-LH	Friction Tube	26	R2A2-LH	Index Plate Assembly
13	R6A12	Spindle	27	R2M1	B/L Spr Screw & nut
14	R6J5	Spindle Washer			



SALT &

10 YEAR



A BETTER WAY TO FISH.

CONGRATULATIONS and thank you for purchasing one of our Australian made rapid retrieve star drag reels as your choice of fishing reel. These reels are constructed from the highest quality materials to ensure your reel will last for many years.

Plus, all these other advantages -

Long, accurate casts: Now, with only the minimum of practice you will be able to cast further and more accurately than ever before.

Control large fish with ease: Powerful one-to-one direct wind means you only need about a quarter of the effort required to lift a similar weight on a spinning reel.

You can fish harder and longer: Simple, rugged construction means you can forget that fiddly maintenance, because your Alvey reel will resist the effects of saltwater and sand.

Reel Icon Pty Ltd Trading as Alvey Reels Australia ABN 57 625 261 707 2-6 Antimony Street Carole Park Qld 4300 t: +61 7 3271 2844 f: +61 7 3271 2451

Special Features

- → Rapid Retrieve Handle Plate
- → Stainless Steel Back
- → Multi-plate Clutch
- \rightarrow Silent Drag
- \rightarrow Fibreglass Spool
- → Large Line Capacity

More comfortable fishing: Low winch-mount rods let you fish with your arms in a relaxed position.

No line twist: Use a small free-running swivel as the last piece in any rig and you'll minimise any line twist. (See illustrations inside)

10	YEAR	SALT &			
*	WARR	ANTY +			
UNSTOPPABLE UNBEATABLE					

Alvey 10 Year Guarantee: Any faulty Alvey part or reel will be replaced at no charge providing the manufacturer finds the part or reel has had normal usage and attention.

For more hints and tips on maintenance, please visit the **spare parts** page at **www.alvey.com.au** e: info@alvey.com.au **#alveyreels**

Recommended Line Size

Your 70CR reel will hold approximately 900 metres of 9 kg line. If fishing near rocks or other hazards use heavier line to help avoid line breakage.

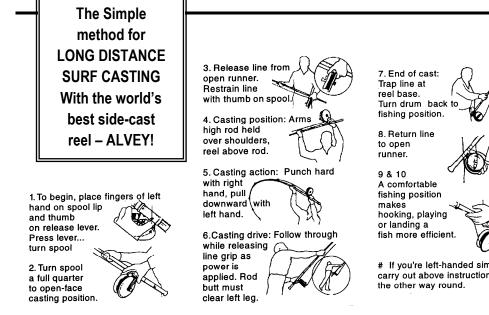
Filling the Spool with Line

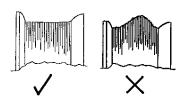
Always take the line from the front of the dispenser, never the side.

Wind firmly and evenly onto the spool, spreading the line with your fingers to give a smooth casting base.

Never stretch a nylon monofilament onto a spool; when it goes back to its original length it will exert strong enough crushing action to damage your spool.

Never allow loose coils to develop on your spool through careless uneven winding. Adopt the habit of applying light finger tension when retrieving line and spread evenly over its bed.





Selecting a Rod

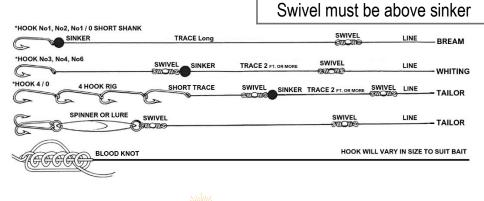
Your rod and reel outfit should be balanced so you can hold it comfortably over long periods. A matched set. which has a point of balance where it's held in the left hand, will give you the most comfortable posture. The ideal rod for this reel should be 3.3 to 4.8m in length.

The use of a short butt brings the reel into a natural position for rewinding with your elbows at your side and without strain.

Rigs & Swivels

When used properly a brass swivel is a very inexpensive and efficient way to keep a fishing line in good condition. Curls and twists in a line can be caused by many things, but can be kept to a minimum by the correct use of a swivel

Swivel Sizes		
Line breaking strain	Swivel size	
1 – 5 kg	No 14	
5 – 8 kg	No 12	
8 – 15 kg	No 10	
15 – 20 kg	No 9	





SURF CHAMPION

Non-Reversing Drag Models

The non-reverse series of reels allows line to be released under a pre-set pressure while the reel handle remains in a stationary position. The position of the star on the front of the reel allows easy adjustment while playing a fish.

Setting the Drag

70CR

Using a small spring balance, pull the line off the reel. Set the tension of the drag to be approximately one third of the breaking strain of your line by rotating the drag tensioning star on the front of the reel. (Clockwise to increase tension)

It is better to have the drag set light as a short sharp run from a large fish could snap the line on an over set drag. The star is easily adjusted while fighting the fish, and the unique style of the Alvey reel allows extra drag pressure to be applied directly to the spool by using the palm of your hand against the bottom of the reel.

Playing the fish

Once the fish has been hooked always keep a bend in the rod by holding it at an angle to the fish. With the power of an Alvey reel you are in control. Do not rush the fish. Allow the drag to tire the fish. Many times the fish is lost in the shore break. Keep a steady tension on your line, a bend in the rod and ease the fish ashore.

Fish Alert

When leaving the rod and reel unattended, activate the fish alert on the back of the reel. If a fish takes line a warning noise will be heard.

Maintenance

To lubricate your reel, remove the spindle screw and put 4 to 5 drops of light machine oil down the hole. Then lightly oil the handle, index mechanism and drag pawl. After each day of fishing relieve the drag tension, wash off salt and sand and lubricate as above before storage.

If you're left-handed simply carry out above instructions