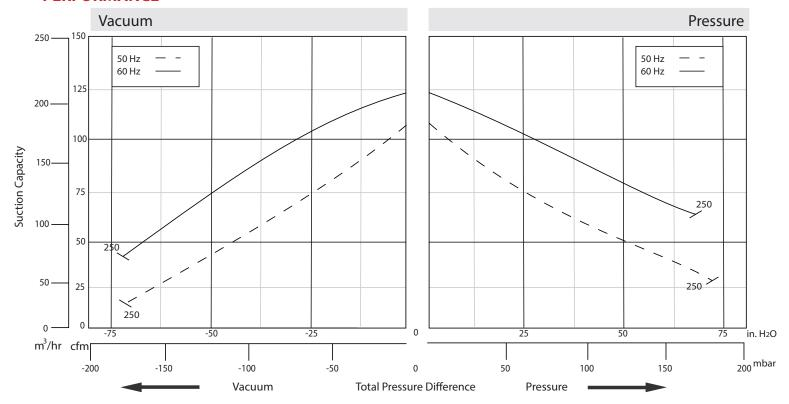


Republic offers a complete line of regenerative blowers for high vacuum or compressed air applications in both horizontal and vertical mounted positions. TEFC motors are rated for 50/60 Hz operation and are IE3, cUL, UL, and CE certified. The impeller is directly connected to the motor shaft, providing powerful air force without undue friction. The bearings are outside the compression chamber, ensuring maximum operational reliability under high differential pressure. Constructed in robust diecast aluminum, this low-maintenance, oil-free design provides continuous, dependable service to our customers.





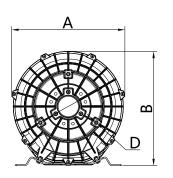
PERFORMANCE

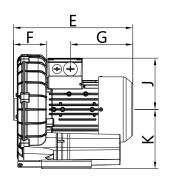


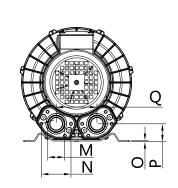
	Model	Phase	Frequency (Hz)	Air flow (CFM/m³/hr)	Rated Vacuum (in. H ₂ O/mbar)	Rated Pressure (in. H ₂ O/mbar)	Motor (HP/kW)	Voltage (V)	Current (A)	Sound Level (dB)	Weight (lb/kg)	
	LIDC 250	,	50	106/180	72/180	72/180	1.7/1.3	190 YY/ 380 Y	6.6 YY/3.8 Y	64	40/10	
ĺ	HRC 250	3	60	124/210	72/180	68/170	2.0/1.5	230 YY/460 Y	6.9 YY/4.0 Y	65	40/18	

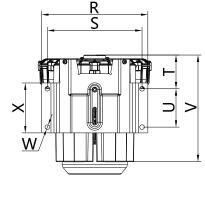
The performance curves are based on air at a temperature of 59 °F and an atmospheric pressure of 29.91 inch Hg with a tolerance of +/-10%. The total pressure differences are valid for inlet and ambient temperatures up to 77 °F. Suction capacity relates to inlet conditions. Pressure capacity relates to atmospheric conditions. For other conditions please contact Republic. Three phase motor tolerances are +/-10% for fixed voltage motors and +/-5% for voltage range motors. Single phase machines are designed with a +/-5% tolerance. The frequency tolerance is +/-2% maximum.

APPROXIMATE DIMENSIONS







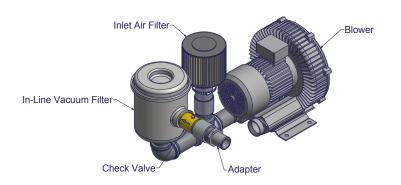


	Model	Unit	Α	В	D	E	F	G	J	K	М	N	0	Р	Q	R	S	Т	U	V	W
ſ	HRC	in	11.26	11.89	MAC	12.17	3.78	6.26	4.72	6.06	1.50	2.83	0.12	1.81	5.35	10.04	8.86	3.54	3.74	10.04	0.47
	250	mm	286	302	M6	309	96	159	120	154		72	3	46	136	255	225	90	95	255	12

Available Options

All Republic Regenerative Blowers are available in pre-assembled kits for either pressure or vacuum applications. These kits include an inlet filter, gauge and relief valve, and are factory tested prior to shipment. Optional items for these kits include check valve, and tube adaptor; washdown motors, explosion proof motors, or other specialty motors; noise enclosures; and control panels such as VFD's, PLC's, or starter panels.

VACUUM KIT



PRESSURE KIT

