

Longlife Gates

Composite Gates installation guide 2021

Composite gates by SAiGE are easy to install whilst offering a long-lasting and stylish solution.

Please ensure Installation is followed as per the Installation Guides for SAiGE's warranty to apply. For any clarification or information please contact a member of the SAiGE Team on 01789 721 576 or email info@saigedecking.com

HIGH STRENGTH

HIGH SPECIFICATION

BRITISH DESIGN

AWARD WINNING

QUALITY AND TEST CERTIFICATION

100% QUALITY INSPECTION









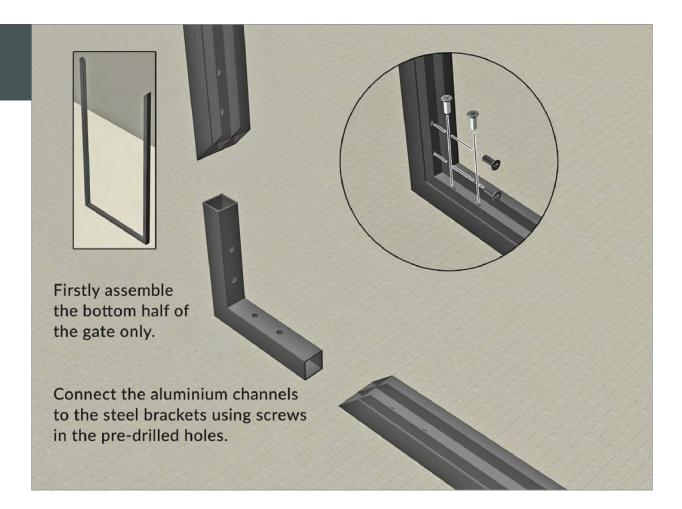


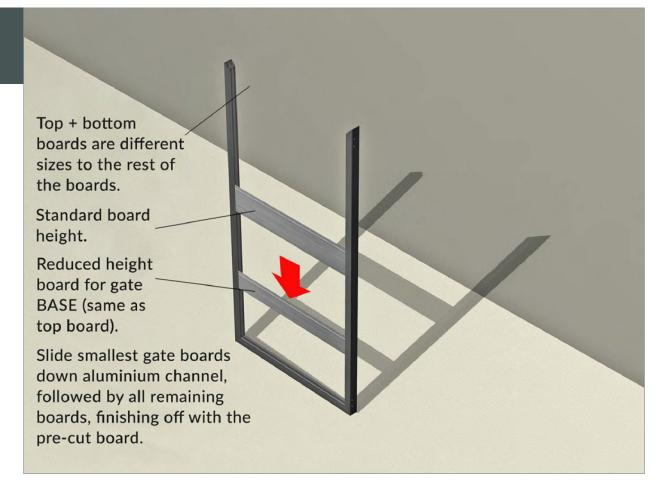
Composite Gates by SAiGE




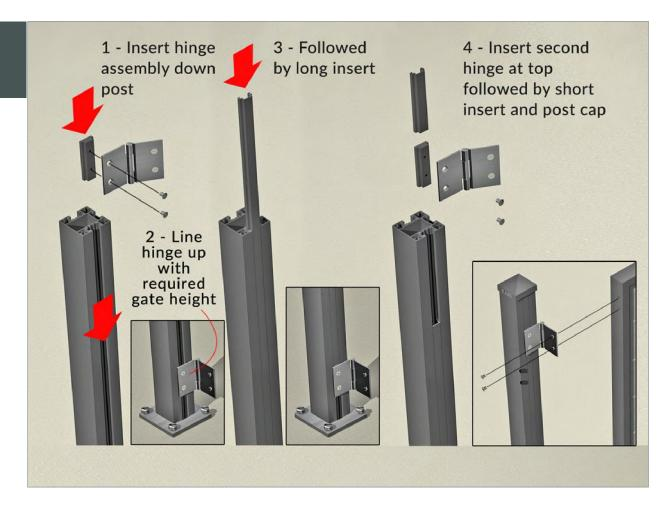
Gate Component list

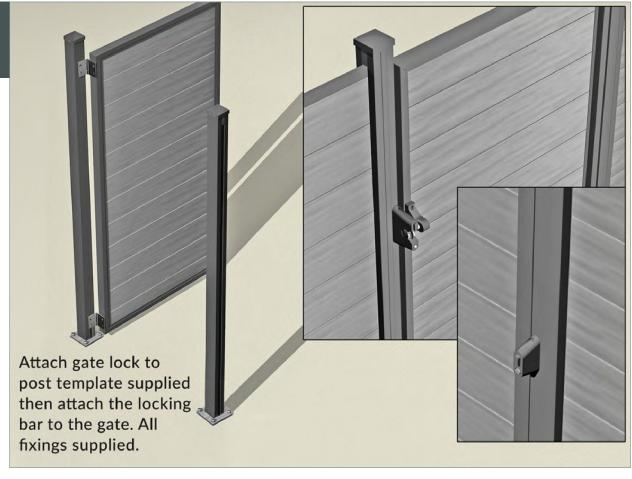
| Image | Quantity per bay | Product Description | Dimensions | Weight |
|--|---------------------|---|------------------------|---------------|
| Composite Gate | | | | |
| | 2 | Sides of standard gate | 1757mm long | 1.5kg |
| | 4 | Angled bracket to connect gate extrusion | | 2kg e.a. |
| | 2 | Gate hinge | 88mm x 50mm | 0.4kg |
| | 1 | Bottom Rail | - 887mm long | 0.77kg |
| | 1 | Top Rail | | |
| | 1 pack | Screws to connect gate extrusions and brackets (one pack contains 16 screws) | | 0.075kg |
| | 1 | FSC [®] 100% Composite Bottom Gate Board | 103mm x 824mm x 19.5mm | 1.7kg |
| | 10 | FSC [®] 100% Composite Gate Boards | 145mm x 824mm x 19.5mm | 1.9kg e.a. |
| | 1 | FSC [®] 100% Composite Top Gate Board | 145mm x 824mm x 19.5mm | 1.75kg |
| (See separate drawing in lock packaging) | 1 | Gate Lock | | 1.1kg |



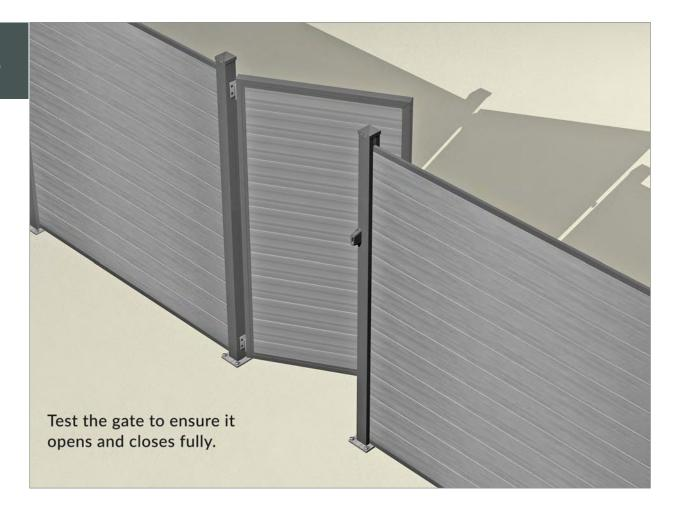












Notes

Notes

