

# USING OPERATION

RADIO: ON/OFF Button Push the button to turn on the speaker

Press the "M" button to choose from FM m ode/Aux/ Mp3 mode.

Scan and Save Stations Long press the Play/Pause ( ►II ) button to scan and save the available radio stations. Short press Next (+) or Prev(-) button to switch between the saved stations.

ANTENNA: For FM and AM reception, a telescopic antenna has been provided and for SW reception a ferrite antenna has been built-in. These antennas are direction oriented and it is recommended to rotate the set for proper signal reception.

SOLAR PANEL: A solar panel is provided on the back of the speaker to charge it using solar energy.

### MEDIA DI AVER:

Press the Mode (M) button to switch to Bluetooth/MP3 mode. You can play music by connecting via bluetooth or by inserting TF/SD card or USB drive.

Short press the Next/FF (+) or Prev/Rew (-) button to choose the desired song. Long press the Next (+) or Prev (-) button to adjust to the desired volume level.

BLUETOOTH: Change from FM mode to Bluetooth mode by pressing the Mode (M) button. Once in bluetooth mode the voice prompt will say "Welcome to iGear Music"

Turn on the bluetooth of your device (mobile/tablet) and search for the name "iGear Goldie" and connect it.

### POWER OPERATION

## DC OPERATION:

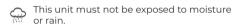
Plug in one end of charging cable into the radio and other end into a USB adapter or other charging source to charge the radio.

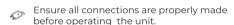
Note: Please make sure that the charging current mentioned on the set corresponds to the voltage of the charging source.

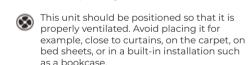
## SPECIAL ATTENTION

Warning sign alerting the user of important instruction accompanying the product.





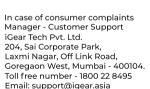






Name of Commodity: Goldie Net Weight: 625 ams Net Quantity: 1 unit Dimensions: 17.8cm x 8.5cm x 10.9cm Voltage: DC 5V Wattage: 5W Warranty Period: 1 Year

Imported and Marketed By: IGear Tech Pvt. Ltd. 204. Sai Corporate Park. Laxmi Nagar, Off Link Road, Goregaon West, Mumbai - 400104.



(Between 10am to 5pm, Mon-Fri)



Scan QR Code

