# SHR50150 Base Mount Hose Reels



## **SPECIFICATIONS**

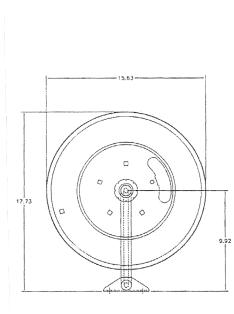
PART NUMBER	SHR50150
3/8" Hose Capacity	150 ft.
Swivel Pressure Rating	5000 PSI
Inlet	3/8" NPT-F
Outlet	3/8" NPT-F
Max. Temp	400° F

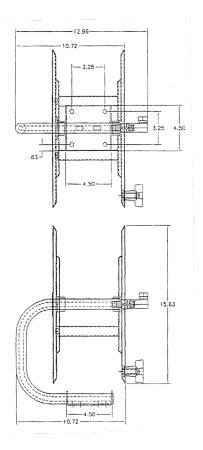
### **FEATURES / BENEFITS**

- Direct hand-crank rewind with locking pin
- Stainless steel construction
- Can be mounted vertical or horizontal
- 180° Swivel

### DIMENSIONS (in/mm)

- Made in the USA
- Shipped fully assembled







General Pump is a member of the Interpump Group



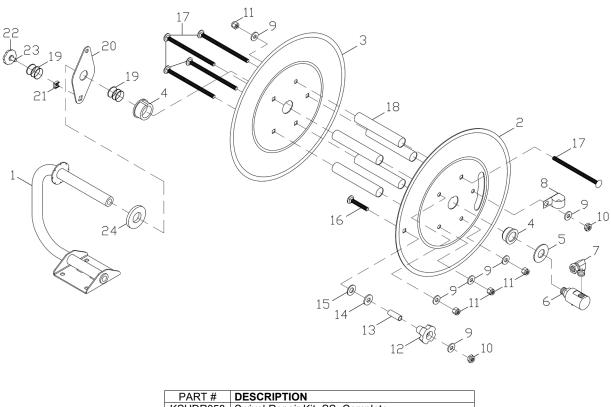
Ref 310187 Rev A 01-20 GENERAL PUMP

ACCESSORIES

## GENERAL PUMP <u>A member of the Interpump Group</u>

# SHR50150 Base Mount Hose Reels

#### EXPLODED VIEW



KSHDR058 Swivel Repair Kit, SS, Complete

#### SAFTY PRECAUTIONS

- 1. Make sure incoming pressure does not exceed the rated pressure.
- 2. Use proper eye protection when assembling and using the hose reel.
- 3. Assemble the hose reel on a clean workbench free of debris and moisture.
- 4. Use soap and water when checking for air leaks.
- 5. Keep children away from work area.

## WARNING!

Exposure of skin directly to pressurized air or fluids could result in severe bodily injury!

