GENERAL PUMP <u>A member of the Interpump Group</u>



ZSPEED

3,000 PSI



FEATURES Speedmatic Adjustable Throttle Control

The Speedmatic Adjustable Throttle Control is designed to reduce gas engine speed when pump is in bypass and immediately return to full operating RPM when pump operation resumes. Easy to install and simple to adjust, the Speedmatic saves wear on both the pump and the gasoline engine during interruptions in the cleaning process.

Minimum Operating Pressure725 PSIMaximum Temperature140° FPort Sizes: Inlet3/8-19 BSP-MDimensions2.72" x 2.12" x 1.44"
With 42" CableWeight1.0 lb.MaterialsBrass, Stainless Steel, Plastic

SPECIFICATIONS

Maximum Operating Pressure

Part Number

4
3
2
1-6

No.	Part Number	Description	Qty.
1	10044041	Body	1
2	10044502	Lever	1
3	10044151	Cover	1
4	99127200	Screw	4
5	10044601	Cable	1
6	99150700	Screw	1
7	10019262	Plug	1
8	10044770	Adjusting Screw	1
9	94734600	Spring	1
10	10044270	Piston	1
11	90502500	Anti-extrusion Ring	1
12	90357600	O-ring	1
13	540009	Cable Bending Tool (not pictured)	1

See reverse side for assembly and use instructions.



General Pump is a member of the Interpump Group



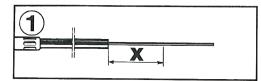
Ref 300574 Rev B 06-15

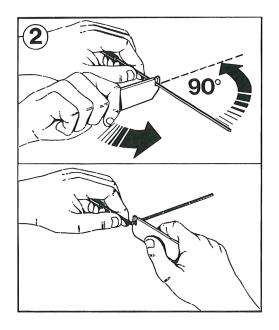


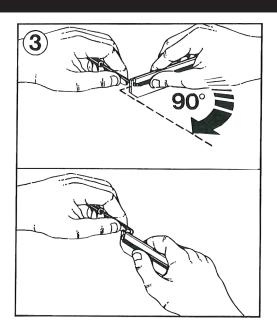
PARTS LIST

GENERAL PUMP <u>A member of the Interpump Group</u>

INSTRUCTIONS FOR ASSEMBLY

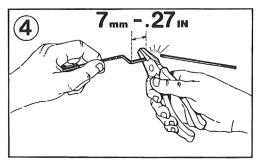


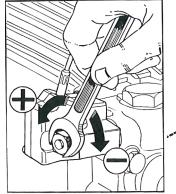


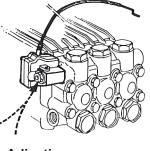


Z-Speed

Throttle Control







Adjusting screw

 The stroke can be adjusted from 0 - 30 mm (0 - 1.18 in.)

> Ref 300574 Rev B 06-15

