# **TECHNICAL BROCHURE**

B1SC R3



#### **FEATURES**

Casing: AISI 304 SS. Corrosion resistant, non-toxic, non-leaching.

Impeller: FDA compliant, glass filled Noryl<sup>®</sup>. Corrosion and abrasion resistant.

**Mechanical Seal:** Silicon/carbide sealing faces; all metal components of AISI type 300 stainless steel running in protected oil chamber.

Elastomers: BUNA-N.

Motor Shell and Lifting Handle: Constructed of AISI type 304 series stainless steel.

**Shaft:** AISI type 304 stainless steel high strength keyed pump shaft with impeller locking cap screw.

**Discharge:** 1<sup>1</sup>/<sub>4</sub>" NPT vertical discharge connection.

Suction Strainer: Detachable for easy clean out.



Listed, 3 phase only





# **Residential Water Systems**

# Goulds Water Technology

## APPLICATIONS

Submersible water pumps designed for pumping out of reservoirs and storage tanks:

- Homes and farms
- Mobile home parks and motels
- Schools and hospitals
- Municipal applications
- Industrial applications
- Commercial applications

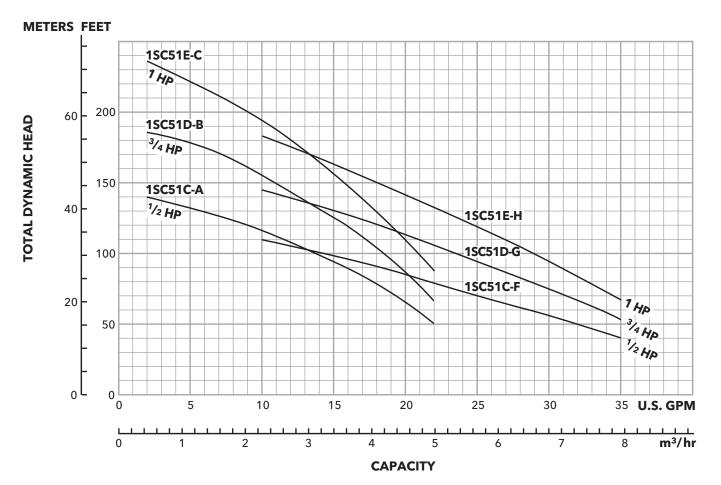
#### SPECIFICATIONS

#### Pump

- 1¼" NPT discharge and open suction.
- Maximum suspended solids ½".
- Capacities: to 35 U.S. GPM (7.9 m<sup>3</sup>/h).
- Total heads: to 240 feet TDH (70 m).
- Temperature: 104°F (40°C) continuous 140°F (60°C) intermittent.
- Maximum submergence: to 65 feet (20 m).
- Continuous duty rated, non-overloading motor.

### Motor:

- Single phase: 3450 RPM, 115 and 230 V, 60 Hz
- Three phase: 3450 RPM, 230 V and 460 V, 60 Hz
- Non-overloading
- Class F insulation
- cCSAus listed, three phase only
- Thermal overload protection: built-in with automatic reset on single phase.
- Three phase models require external overloads in panel.
- Power cord: All 30' long.
  Single phase 16/3, with 115 V or 230 V plug Three phase - 16/4 STO, bare leads
  - **NOTE:** See accessory section for separate control panels.
  - \*100' cords available by adding "J" suffix in place of "A" on end of part number.
  - \*100' cord not available for 1/60/115 models.

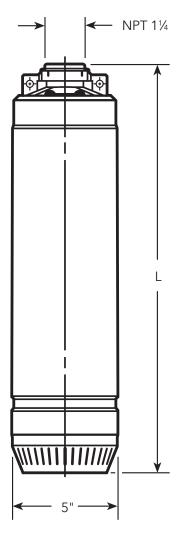


#### MECHANICAL DATA

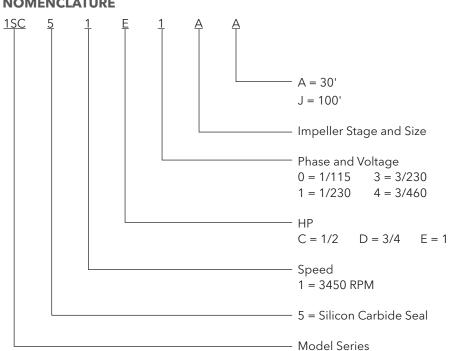
Series	Number of Stages	НР	Volts	Phase	Maximum Amps	RPM	Weight (lbs.)
1SC51C0AA	3	1/2	115	1	10.6	3450	31
1SC51C1AA			230		4.5		
1SC51C3AA				3	3.0		
1SC51C0FA			115	1 -	10.7		
1SC51C1FA			230		4.5		
1SC51C3FA				3	3.0		
1SC51D1BA	4	3/4		1	5.4		33
1SC51D3BA				3	3.5		
1SC51D1GA				1	5.3		
1SC51D3GA				3	3.5		
1SC51E1CA	5	1		1	6.4		38
1SC51E3CA				3	4.1		
1SC51E1HA				1	6.8		
1SC51E3HA				3	4.3		
1SC51E4HA			460	3	2.2		

\*Additional cord length of 100' available

#### DIMENSIONS



Series	HP	Phase	"L" Dimensions in inches	Discharge Size	
1SC	1/2	1,3	191⁄8		
	3⁄4	1,3	201⁄8	1 1⁄4	
	1	1,3	21¾		



## NOMENCLATURE

Component	Material		
Outer Casing and Upper Support	Stainless Steel (AISI 304)		
Motor Casing	Stainless Steel (AISI 304)		
Suction Strainer	Stainless Steel (AISI 304)		
Motor Shaft	Stainless Steel (AISI 304)		
Impeller	Noryl		
Diffuser	Stainless Steel (AISI 304)		
Upper Cover	Technopolymer		
Mechanical Seal Housing	Technopolymer		
Lower Bearing Support	Aluminum Die Cast		
Lower Bearing	Urethane Resin		
Elastomers	Buna-N		
Lower Mechanical Seal	Silicon Carbide/Silicon Carbide		
Upper Lip Seal	Nitrile Rubber		



#### SUCTION INLET CONNECTOR

- Created for the Rain Water Harvest Market
- Hose Inlet

Sold Seperately as an accessory.

Part No. A9RW5



Xylem Inc. 2881 East Bayard Street Ext., Suite A Seneca Falls, NY 13148 Phone: (866) 325-4210 Fax: (888) 322-5877 www.gouldswatertechnology.com Goulds is a registered trademark of Goulds Pumps, Inc. and is used under license. Noryl is a registered trademark of GE Plastic. © 2015 Xylem Inc. BISC R3 April 2015