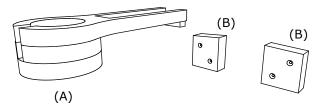


## Parts List

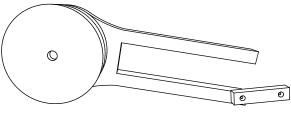
- 1 (A) Cup Holder
- 2 (B) Support Blocks Hardware
- 4 2" Screws

## Tools Required

#2 Square Drive Bit (Not Included)

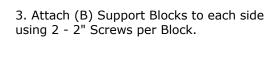


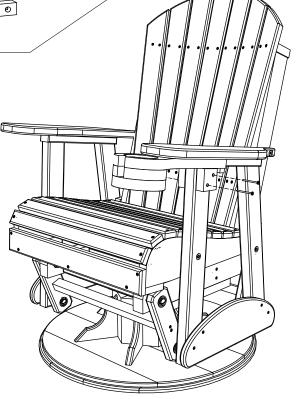
1. Remove 1 Screw from backside of (A) Cup Holder & swing block to one side.



Screw removed in step 1.

2. Install Cup Holder & Install









Slide Out Poly Cup Holder Assembly Instructions

10/16/ 2017

R.M.