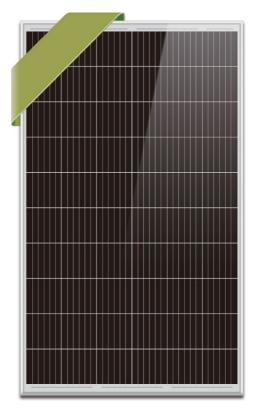
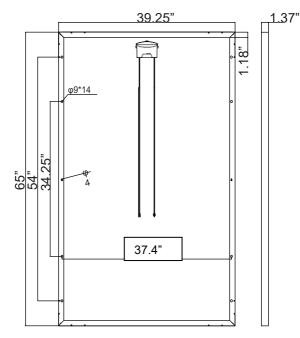
Monocrystalline Solar PV Module 330 WATTS



9550 Gateway Drive | Reno, NV 89521 775-359-6703







100%					
97.5%					
90%					
80%	5	10	15	20	25 years
1 5 10 15 20 25 years AIMS Power linear power output warranty					
Indu	istry quality a	ssurance			

25 25 years linear power output warranty



MODEL	PV330MONO
Maximum Power/Pmax(Wp)	330
Optimum Operating Voltage/Vmp(V)	33.9
Optimum Operating Current/Imp(A)	9.73
Open Circuit Voltage/Voc(V)	41.5
Short Circuit Current/Isc(A)	10.22
Cell Efficiency	21.47%
Module Efficiency	19.78%
Power Tolerance	0~+3W
Maximum Series Fuse Rating(A)	20A
Maximum System Voltage	1500VDC
Operating Module Temperature	-40°C to +85°C °C

Storage Temperature	From -40°C to +85°C	°C
Insulation Cut Voltage	1000	DC
Maximum Wind Resistance	60m/s	N/m² or max KM/h
Surface Maximum Load Capacity	200	Kg/m²
Maximum Hail Load Capacity	5mm	80km/h

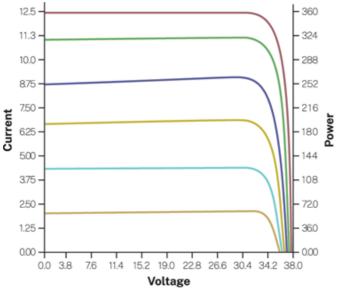
Nominal Operating Cell Temperature (NOTC)	45±2° ℃
Temperature Coefficient of Pmax	-0.38%/ °C
Temperature Coefficient of Voc	-0.29%/°C
Temperature Coefficient of Isc	-0.048%/°C

Number of cells	60 (10*6)	
Cell Dimension(mm)	158.75 * 158.75	
Dimension(inch)	65 x 39.25 x 1.37	
Weight (lb)	39.7	
Frame Material	Clear anodized aluminum frame	
Thickness of Glass	3.2mm tempered glass	
Frame	Anodized aluminum alloy	
Laminating Material	EVA (Light transmittance more than 92%)	
Backsheet Material	TPT (High weather resistance)	
Junction Box	lp68 (1500V system voltage available)	
Output cable	90cm 2x4.0mm ² MC4 connector (35.5")	
Bus Bar	5BB	

Sun:1200, Vmp:31.945, Pmax:358.391 Sun:1000, Vmp:32.500, Pmax:320.028 Sun:800, Vmp:32.338, Pmax:256.359 Sun:600, Vmp:32.295, Pmax:190.937 Sun:400, Vmp:32.116, Pmax:125.597 Sun:200, Vmp:31.577, Pmax:59.553

- 324 - 288 - 252 - 216 - 180 - 180 - 144 - 108 - 108 - 144 - 108 - 144 - 108 - 144 - 108 - 252 - 216 - 180 - 144 - 108 - 252 - 216 - 180 - 144 - 108 - 252 - 216 - 144 - 108 - 252 - 216 - 144 - 108 - 252 - 216 - 144 - 108 - 252 - 216 - 144 - 108 - 252 - 216 - 144 - 108 - 252 - 216 - 144 - 108 - 252 - 216 - 144 - 108 - 252 - 216 - 144 - 108 - 252 - 216 - 144 - 108 - 252 - 216 - 144 - 108 - 252 - 216 - 144 - 108 - 252 - 216 - 144 - 108 - 252 - 216 - 144 - 108 - 252 - 216 - 144 - 108 - 252 - 216 - 144 - 108 - 252 - 216 - 144 - 108 - 252 - 216 - 144 - 108 - 252 - 216 - 144 - 108 - 252 - 216 - 200, Vmp:32 - 360 -

I-V CURVE



9550 Gateway Drive | Reno, NV 89521 | <u>www.aimscorp.net</u> | 775-359-6703