## PATTERN NOTES.

## RECIPE FOR CARE.

This yarn is designed to have a low pilling\* quotient however its tough to avoid forever. Pilling occurs as a natural result of friction. A careful snip with scissors will restore your item to its original glory. If required, gently hand wash in cold water then lay flat in the shade to dry.

Handle with care and try not to bring into contact with sharp objects.

\*Pilling does not constitute a defect

// plumpandco.com

# RECIPE INSPIRATION.






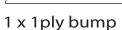
## PATTERN NOTES.

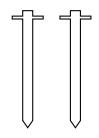
#### XS bowl pattern.

size may vary depending on your knitting tension so free up those arms and grow your bowl!

### ingredients.







1 x set of 32mm needles

#### recipe.

cast on 10 stitches knit approximately 4 rows

knit one row

purl one row

knit one row

purl one row

measure the length of the needle of yarn and thread through stitches on needle, then pull off and tighten.

hand sew up the side seam.

-		