## PATTERN NOTES.

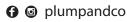
# RECIPE FOR CARE.

This yarn is designed to have a low pilling\* quotient however, its tough to avoid forever. Pilling occurs as a natural result of friction. A careful snip with scissors will restore your item to its original glory. If required, gently hand wash in cold water then lay flat in the shade to dry.

Handle with care and try not to bring into contact with sharp objects.

\*Pilling does not constitute a defect

// plumpandco.com



# RECIPE INSPIRATION.






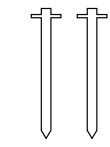
#### pet mat.

approximately 110cm x 65cm

size may vary depending on your knitting tension so free up those arms and grow your mat!

#### ingredients.





2 x 1 or 2ply bumps

1 x set of 45mm needles

#### recipe.

cast on 25 stitches pattern below:

row one: K1, P1 repeat to last stitch, K1 row two: K1, P1 repeat to last stitch, K1 row three: wrong side P1, K1 to last stitch row four: wrong side P1, K1 to last stitch



complete 5 patterns as above cast off

### PATTERN NOTES.