PATTERN NOTES.

RECIPE FOR CARE.

This yarn is designed to have a low pilling* quotient however its tough to avoid forever. Pilling occurs as a natural result of friction. A careful snip with scissors will restore your item to its original glory. If required, gently hand wash in cold water then lay flat in the shade to dry.

Handle with care and try not to bring into contact with sharp objects.

*Pilling does not constitute a defect

// plumpandco.com

RECIPE INSPIRATION.







PATTERN NOTES.

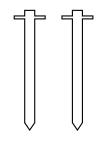
large hanging plant hanger.

size may vary depending on your knitting tension so free up those arms and grow your hanger!

ingredients.







1 x set of 32mm needles

recipe.

cast on 20 stitches knit approximately 7 rows

Measure the length of the needle of yarn and double, thread through stitches on needle, then pull off and tighten. hand sew up the side seam. Leave a large loop and tie a knot to hang off a hook.