

A170 - Product Code: TRA170 Fascia Trim - Fitted to roof edges to allow drainage.

A200 - Product Code: TRA200

Fascia Trim - Fitted to roof edges to allow drainage into gutter. Compatible with C1, C2 and C4 corner trims.

A250 - Product Code: TRA250 Fascia Trim - Fitted to roof edges to allow drainage into gutter. Compatible with C1. C2 and C4 corner trims.

AF200 - Product Code: TRAF200 Advanced Drip Fascia Trim - The new design eliminates water kick-back and only requires a single support batten.



<u>−−95</u>−−

<u>−90</u>

-40-

-40-

-40-

TRIM LENGTH

F150

F150

F300

F300

F300

150MM WIDTH - 20M

150MM WIDTH - 10M

300MM WIDTH - 20M

300MM WIDTH - 10M

300MM WIDTH - 3M

B230 - Product Code: TRB230 Raised Edge Trim - Flat roof edge detail to prevent water run off. Drip matches A170.

B260 - Product Code; TRB260 Raised Edge Trim - Flat roof edge detail to prevent water run off. Compatible with C1, C2 and C4 corner trims.

B300 - Product Code: TRB300 Deep fascia raised edge trim. Ideal for a warm roof specification. Drip matches with A250 trim.

\*Do not topcoat

C100 - Product Code: TRC100 Simulated Lead Flashing - Replaces traditional lead flashing. Dark grey, non adhesive finish to simulate the appearance of lead.

C100L - Product Code: TRC100L Simulated Lead Flashing Long Leg - As C100 with deep wall penetration.



C100MT - Product Code: TRC100MT Simulated Lead Flashing with Moisture Trap - As C100 with integral self-securing moisture trap.

C150 - Product Code: TRC150 Simulated Lead Flashing - Replaces traditional lead flashing. Dark grey, non adhesive finish to simulate the appearance of lead.

C150L - Product Code; TRC150L Simulated Lead Flashing Long Leg - As C150 with deep wall penetration.





# D300 - Product Code; TRD300

Long Flange Wall Fillet - Extra wide asymmetric fillet for use against abutting walls. Also provides expansion.

# E280 - Product Code: TRE280

Raised Ridge Roll - Used as an expansion joint on larger roofs and to create rolls on any ridge details. Compatible with C5 preformed closures.

### ER15 - Product Code: TRE15 Simulated Zinc Standing Seam Trim - Simulates the appearance and finish of a traditional Zinc standing seam roof.

raised rolled lead joints. Compatible with C6 preformed closures.

Flat Flashing - Flat section for use as continuous flashing under slates

LENGTH

600MM WIDTH - 20M

600MM WIDTH - 10M

600MM WIDTH - 5M

900MM WIDTH - 20M

900MM WIDTH - 10M

F150/300/600/900

PRODUCT CODE

TRF15010MTR

TRF30010MTR

TRF3003MTR

roof edge detail.

TRF150

TRF300

G180 - Product Code; TRG180

S500 - Product Code: TRS500

OLB300 - Product Code: TROJ B300

existing edge detail when using RoofCell.

RoofCell Overlay Trim - Extra wide trim to encapsulate

at a roof junction. It can also be used as a gutter lining.

Min width: 150 - Max width: 900 Max length: 20m Roll

TRIM

F600

F600

F600

F900

F900

Soffit Trim - To fully encapsulate a concrete edge or similar

Gulley Trim - Used on larger roofs to aid drainage.

-80-

PRODUCT CODE

TRF60010MTR

TRF6005MTR

TRF90010MTR

-

ROOFCell

TRF600

TRF900



ER35/40 - Product Code: TRER35/40 Simulated Lead Rolled Joint (Rolled Rib) - Simulates the appearance of



C.4 - Product Code: C4 Iniversal Internal Corner - For use with A200 and B260 trims to form a left or right hand corner.

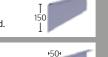
profiles.

E280 and all A trims.



PRODUCT CODE Eve Wash - 500ml bottle EYEWASH500 Disposable Gloves - 100 Latex Pack GLOV

Heavy Duty Trim available





AT195Int - Product Code: TRAT195IT Internal Angle Trim - High adhesion surface on inner face for forming upstands, gutter floors etc.



**−**90**−** 

**−**90 **−** 

AT195Ext - Product Code: TRAT195E External Angle Trim - High adhesion finish on outer face for step details, cover flashings etc.

AT300Ext - Product Code: TRAT300EXT External Angle Trim - Extra-long external angle trim for encapsulating block/step features including parapet wall detail.



Universal External Corner - For use with all A and B trims to form a left or right hand corner.

C3 (Int) - Product Code: C3INT Internal Fillet Corner - Used as a preformed internal corner for all D-trims. Avoids mitring in situ.

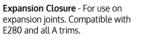
C6 (ER35/40) - Product Code; C6

Rolled Rib Closure - Preformed closure trim for use with ER35/40

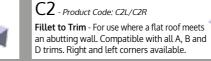
C7 (Ext) - Product Code; C7EXT Simulated Lead Flashing Corner -Preformed external corner for C100

C9A - Product Code: C9A

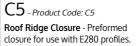
and C150 type flashings.







C3 (Ext) - Product Code: C3IEXT External Fillet Corner - Used as a preformed external corner for all D trims. Avoids mitring in situ.







and C150 type flashings.



C8B - Product Code; C8B Expansion Closure - For use on expansion joints. Compatible with E280 and all B trims.

C11D - Product Code; C11D Expansion Closure - For use on expansion joints. Compatible with E280 and all D trims.







# PRODUCTS

# Now featuring...



Ring and Latch Lid - Re-sealable lid

PRODUCT CODE LID

# Roofing Resin

Used to form the GRP laminate with

the reinforcement mat.		
UNIT	COVERAGE	PRODUCT
SIZE		CODE
10kg	6.75m <sup>2</sup>	RESCUREIT10
20kg	13.5m <sup>2</sup>	RESCUREIT20



Used for cleaning tools, spillages

PRODUCT COD

ACETONECURE

CUREN

CONPRIME

and as a surface decontaminant.

Roofing Topcoat

UNIT COVERAGE

Acetone

JNIT SIZE

raphite Grey Topcoat provides the

shed colour and surface appearance

12.5m<sup>2</sup> TOPCUREITGRAPHI 25m<sup>2</sup> TOPCUREITGRAPHIT 50m<sup>2</sup> TOPCUREITGRAPHITI

PRODUCT COD

## Hardener Dispenser

Hardener should not be added to resin or topcoat without the safet dispenser

PRODUCT COD CATDCURF







### **Concrete Primer** Primer for preparing concrete ubstrates. JNIT COVERAGE PRODUCT COD 2.5kg 5m<sup>2</sup> CUREITCONCRETEPRIMER2.5



### Hardener

CURET

Trim Adhesive

Slate Granules

anule

UNIT SIZE

Used to achieve coated aggregate finish or anti-slip for F.AA fire rating.

PRODUCT CODE

lsed for bonding GRP edge trims

around the perimeter of the roof.

narachei	
Hardener for resi	in and topcoat.
UNIT SIZE	PRODUCT CODE
1kg Summer 5kg Summer 1kg Winter 5kg Winter 1kg Extra Slow 5kg Extra Slow	CATCURESI CATCURES5 CATCUREW1 CATCUREW5 CATCURELPT1 CATCURELPT5
-	IMPORTANT Read handling and storage instructions.

CUREIT

PRODUCT CODE

# 10-12m<sup>2</sup> Roof Kit

E

9

E

RE IT

The Cure It GRP roof kit includes all of the laminating materials you need for a 10-12m<sup>2</sup> Cure It GRP laminate.

PRODUCT CODE

# Reinforcements

### Reinforcement Mat

Forms the GRP laminate when combined with Roofing Resin.

CURE

Standard Weight Chopped Strand Mat

UNIT SIZE	COVERAGE	PRODUCT CODE
6.6kg	13m <sup>2</sup>	CSM450CURE15
16.5kg	32.5m <sup>2</sup>	CSM450CUREHALF
33kg	66m <sup>2</sup>	CSM450CURE

Heavyweight Chopped Strand Mat for walkways and balconies

SIZE	COVERAGE	CODE
16.5kg	25m²	CSM600CUREHALF
33kg	50m²	CSM600CURE

CURE IT

# **Reinforcement Bandage**

Used as reinforcement for forming corners and other detail on the roof. 75mm x 75m

ERAGE	PRODUCT CODE
m x 75m	BAND75CURE

# Detail Tissue

For finishing corner and joint detail. PRODUCT CODE COVERAGE

Pre-Mix Topcoats - Provides the finished colour and surface appearance. Available to order now.

COLOUR	UNIT SIZE	COVERAGE	PRODUCT CODE	COLOUR	UNIT SIZE	COVERAGE	PRODUCT CODE
Battleship Grey	5kg	12.5m <sup>2</sup>	TOPCURECT805KG	Stratus Grey	5kg	12.5m <sup>2</sup>	TOPCURECT225KG
Battleship Grey	10kg	25m <sup>2</sup>	TOPCURECT8010KG	Stratus Grey	10kg	25m <sup>2</sup>	TOPCURECT2210KG
Battleship Grey	20kg	50m <sup>2</sup>	TOPCURECT8020KG	Stratus Grey	20kg	50m <sup>2</sup>	TOPCURECT2220KG
Cacao Brown	5kg	12.5m <sup>2</sup>	TOPCURECT395KG	Sherwood Green	5kg	12.5m <sup>2</sup>	TOPCURECT775KG
Cacao Brown	10kg	25m <sup>2</sup>	TOPCURECT3910KG	Sherwood Green	10kg	25m <sup>2</sup>	TOPCURECT7710KG
Cacao Brown	20kg	50m <sup>2</sup>	TOPCURECT3920KG	Sherwood Green	20kg	50m <sup>2</sup>	TOPCURECT7720KG
Anthracite Grey	5kg	12.5m <sup>2</sup>	TOPCURECT485KG	Midnight Green	5kg	12.5m <sup>2</sup>	TOPCURECT565KG
Anthracite Grey	10kg	25m²	TOPCURECT4810KG	Midnight Green	10kg	25m <sup>2</sup>	TOPCURECT5610KG
Anthractie Grey	20kg	50m <sup>2</sup>	TOPCURECT4820KG	Midnight Green	20kg	50m <sup>2</sup>	TOPCURECT5620KG

# 7

# Applicatio

UNIT SIZE 70mm 140mm



INIT SI7F



# Accessory Pack

The accessory pack includes all of the tools and accessories required for laminating a GRP roof. The rollers and brushes in this pack are designed for use with our resins. Other third party products are likely to be unsuitable for this purpose.

produces are likely to be on	soluble for and porpose.	resirraria
	PRODUCT CODE CUREITACCESSORY	UNIT SIZE 70mm 140mm 230mm
		6
n Roller	175mm Premium Roller (5 pack)	175mr Sleev
PRODUCT CODE ROLLER3 ROLLER6 ROLLER9	UNIT SIZE PRODUCT CODE   5 pack ROLLER7CUREITBOX5   50 pack ROLLER7CUREITBOX50	<mark>UNIT SIZE</mark> 5 pack 50 pack
	88	

Laminating Brush For detail work and bandaging. PRODUCT COD BRUSH1 BRUSH2 BRUSH3 BRUSH4





# Paddle Roller

A critical part of the system. Used to saturate the reinforcement mat with resin and remove trapped air.

> PRODUCT CODE PADDLEROLLERCUREI PADDLEROLLERCUREI PADDLEROLLERCUREI



nm Premium Roller ves (5 pack)

PRODUCT COD RollerSleeve7cureitbo OllerSleeve7cureitbox





PRODUCT CODE







www.roofcell.co.

	SCAN	M
Suitable	for	
Felt		
Asphalt		
Concrete*		
GRP		

SCAN ME

Primer is required	for
pplications onto	concrete

oofCell	Topcoat
NIT SIZE	PRODUCT CODE
lkg Dkg	TOPROOFCELL10 TOPROOFCELL20

Overlay Trim	
UNIT SIZE	PRODUCT CODE
3M	TROLB300

