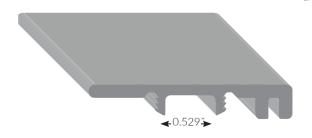


TRANSITIONINSTALLATION



Dimension: 1.5"w x 0.25"h

Floor 1 1/4" > MANAGEMENT Súbfloor

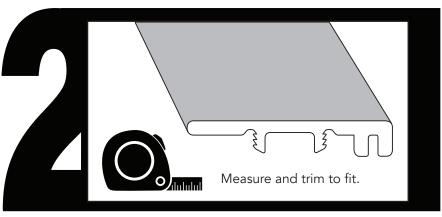
Install the flooring leaving a 1-1/4" gap between the two floor surfaces for the end cap installation.

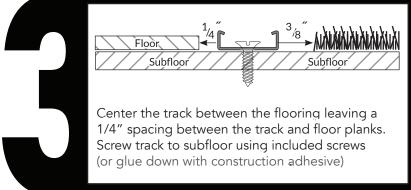
V-EC-14

WATERPROOF **END CAP**

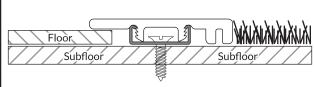
Used to fill the gap between the floor and carpet, hearths or against sliding doors.

Used with floors ranging from 2-6mm height.





Surface: Wear resistant **Core Material:** Rigid PVC



Starting at one end, press the molding into the track inching along the length of the molding. It will NOT snap in all at once. You may also use a rubber mallet.