



Unlock the power of productivity with Aura Pods: Elevate your privacy, enhance communication, boost concentration, and enjoy versatile, sustainable solutions that are true assets to your workspace.



Environment Control

Tailor your AURA

Our **AURA** acoustic booth features a **smart control system** with a dimmer panel for **customizable ventilation** and **lighting**. **Adjust airflow**, **light strength**, **and temperature** for a personalized, productive workspace. An **IR sensor** automates settings for energy efficiency, while manual mode allows for further control. Enjoy a comfortable, ecofriendly environment with **reduced energy costs**.





Lighting

Essential Eye-caring

Our booth uses OSRAM LED lights with high CRI [92] and glare-reducing lenses for accurate color and reduced eye strain. The flicker-free design ensures comfortable, eye-friendly lighting for extended work periods



Details

2024

More than just acoustic

We design our booths to captivate and engage, ensuring exceptional user experience with meticulous attention to detail. Our goal is to create a seamless, enjoyable acoustic sanctuary for effortless use.



Magnetic door lock

Lever handle lock with magnetic deadbolt.




Concealed door closer

Concealed cam-action door closer.



Modular power outlet

With USB type A/C, Optional multitype socket and keystone module available.



Stainless steel door thread

Stainless steel made that you could customize your label on.



15 W wireless charger

Optional 15W wireless charger embedded into table top



Compact laminate table

Compact laminate, scratch and chemical resistant, optimal MDF board available.


In ISO 23351-1:2020



Easy to assemble, move and extend

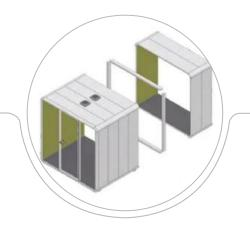
Designed for evolving office

AURA booth is set up in under an hour with just two people. No trimming, bolting, or gluing is needed, generating no waste. All packaging is recyclable for immediate use.



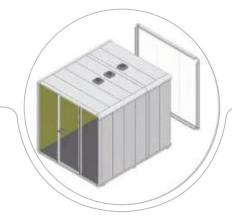
AURA easily expands or combines with other booths for larger needs and adapts quickly with new parts for permanent changes.

Remove the back frame and glass of the booth



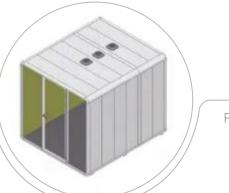
Connect the booth with the extensional parts by connect frame





Put the back frame and glass back.





Finished

04

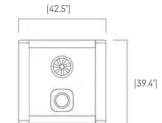


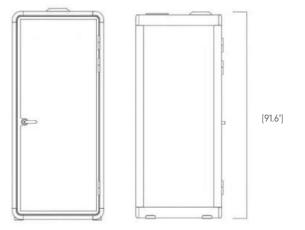












Internal Size		
W: 37.1"		
D: 37.8"		
H: 34.5"		
Door Passage		
W: 36.1"		
H: 83.4"		
Floor Space		
10.8 sq ft		
Net Weight		
609 lbs		

Packaging Size

W: 91.3"

D: 22.8" H: 49.8"

Technical Features

Capacity	<u>•</u>
Power Input	85~264VAC, 47~63hz;
Ventilation	0~91yd³/hr adjustable,
	1.6mins/change maximum, auto-refresh;
Lighting	3000k-6000k, 0-18001m, adjustable,
	Anti-glare index 20, CRI 92Ra, flicker-free;
Maximum Power	40W;
Power Supply	5 Hole universal outlet x 2,
	USB TypeA x 1, USB Type C x 1;



WM perch seat + WM shelf table



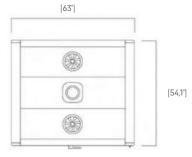
Pneumatic adjustable stool + WM L - shape shelf table



Square bench + C - table



External Size







Internal Size		
W: 57.6"		
D: 52.6"		
H: 84.5"		
Door Passage		
W: 29.2"		
H: 83.4"		
Floor Space		
23.7 s'q ft		
Net Weight		
902 lbs		
Packaging Size		
W: 91.3"		



D: 35.4" H: 49.8"

Capacity	**
Power Input	85~264VAC, 47~63hz;
Ventilation	0~143yd³/hr adjustable
	2.3 mins/change, auto-refresh;
Lighting	3000k-6000k, 0-18001m, adjustable,
	Anti-glare index 20, CRI 92Ra, flicker-free;
Maximum Power	52W
Power Supply	5 Hole universal outlet x 2,
	USB TypeA x 1, USB Type C x 1;



Swivel armchair + WM working table



Pneumatic adjustable stool x 2 + WM bar table



Corner bench x 2 + WM F2F table

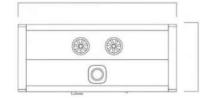


Privacy couch + C-shaped end table



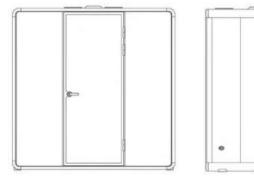
External Size

[90,6"]



[38"]

[91.6"]



Internal Size		
W: (85.1") D: (36.5") H: (84.5")		
Door Passage		
W: (29.2") H: (83.4")		
Floor Space		
23.8. sq ft		
Net Weight		
1038 lbs		
Packaging Size		



82 couch x 2 + Trapezoid coffee Table



82 couch x 2 + Back pilaster + Trapezoid coffee Table

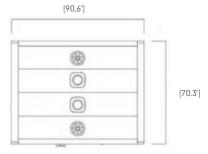
Technical Features

W: 91.3" D: 29.9" H: 49.8"

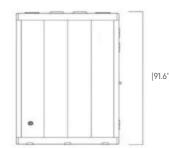
Capacity	**
Power Input	85~264VAC, 47~63hz
Ventilation	0~143yd³/hr adjustable
	2.3 mins/change, auto-refresh
Lighting	3000k-6000k, 0-1800lm, adjustable,
	Anti-glare index 20, CRI 92Ra, flicker-free;
Maximum Power	60W
Power Supply	5 Hole universal outlet x 2,
	USB TypeA x 1, USB Type C x 1;



External Size







Internal Size		
W: (85.1") D: (36.5")		
H: (84.5")		
Door Passage		
W: (29.2") H: (83.4")		
Floor Space		
44 sq ft		
Net Weight		
1336 lbs		

Technical Features

W: 91.3" D: 43.3" H: 49.8"

Capacity	****
Power Input	85~264VAC, 47~63hz;
Ventilation	0~283yd³/hr adjustable,
	2.2 mins/change, auto-refresh
Lighting	3000k-6000k, 0-18001m, adjustable,
	Anti-glare index 20, CRI 92Ra, flicker-free;
Maximum Power	100W
Power Supply	5 Hole universal outlet x 2,
	USB TypeA x 1, USB Type C x 1;



163 couch x 2 + 125 meeting Table



163 couch x 2 + Back pilaster + WM 125 meeting Table



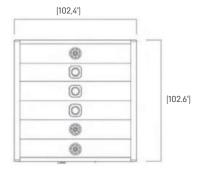
Ergonomic office chair + Electrical adjustable desk

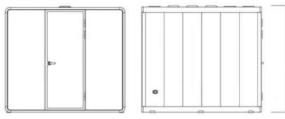


200 L-shape couch + C-table



External Size





Internal Size		
W: 96.6"		
D: 101"		
H: 84.5"		
Door Passage		
W: 29.2"		
H: 83.4"		
Floor Space		
72.9 sq ft		
Net Weight		
1728lbs		
Packaging Size		
W: 91.3"		
D: 43.3"		

Technical Features

H: 49.8"

Capacity	*****
Power Input	85~264VAC, 47~63hz;
Ventilation	0~283yd³/hr adjustable,
	4 mins/change, auto-refresh;
Lighting	3000k-6000k, 0-18001m, adjustable,
	Anti-glare index 20, CRI 92Ra, flicker-free;
Maximum Power	100W
Power Supply	5 Hole universal outlet x 2,
	USB TypeA x 1, USB Type C x 1:



Meeting chair x 6 + 180 meeting Table




Pneumatic adjustable stool x 6 + Back pilaster + WM 180 bar table



Swivel armchair x 4 + Rounded table



230 L-shape couch + C-table



Surface Material



Interior - PET acoustic felt



Interior - Fabric



Furniture - Melamine & Powder coating



- More fabric colours available, please contact us for details.
- Customer-provide fabric accept.