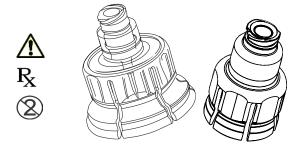
HALKEY | ROBERTS®

Cat. No.: 245700021, 245720021





Instructions for Use

Accessing the Swabable Valve

Single Use Only. Do not reprocess or reuse. Not made with natural rubber latex.

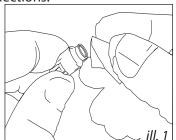
The Robertsite[®] valve is used in several different medical devices. The technique for accessing the valve is the same.

Cautions:

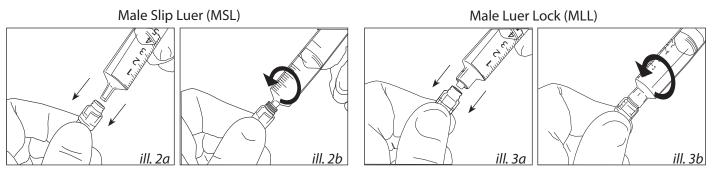
- To prevent valve damage, **DO NOT USE** needles or blunt cannula to access the swabable valve.
- Carefully follow the directions below to maintain the valve integrity.
- Only use standard Luer connection devices; non-standard syringes or connectors can damage the swabable valve. A standard luer connection must conform to the harmonized standards, ISO 80369-7, ISO 594-1 and/or ISO 594-2. Syringes and male luer connectors have a large variety of configurations and can vary significantly in design and dimensions.
- DO NOT OVER-TIGHTEN connections. DO NOT USE any instruments to tighten connections.
- 1. Using aseptic technique, remove the sterile device from the package. Discard if packaging is not intact.
- 2. Using a sterile alcohol wipe, swab the surface of the valve (*illustration 1*). Let it air dry.

3. Carefully connect the syringe or extension set to the valve by pushing the syringe or other Luer connection <u>straight</u> into the swabable valve using a clockwise, twisting motion. **DO NOT** try to insert at an angle or try to pry open the slit in the valve.

Note: When using rotating collar MLL connectors ensure that collar is rotated and connection is secure.



(See illustrations 2 (a and b) and 3 (a and b) for proper accessing techniques.)



4. Twist counterclockwise to disconnect. The swabable valve completely closes after each use and therefore does not require a separate injection site cap.

- 5. Flush the swabable valve device after each use per facility protocol.
- 6. Change swabable device per facility protocol.
- 7. Dispose of used device per facility protocol for biocontaminated materials.

All HR[®] Medical Components are shipped bulk, non-sterile and are single patient use medical device components requiring further processing (e.g. assembly, packaging, sterilization) before clinical use. The buyer is responsible for determining effects of processing/multiple usage on these components, appropriateness of the component in the final application, and pre/post shelf life.

Halkey-Roberts® 2700 Halkey-Roberts Pl. N. St. Petersburg, FL 33716 USA 727.471.4200 www.halkeyroberts.com sales@halkeyroberts.com

US Patents 6,089,541~ 6,651,956 and foreign patents issued and pending Made in the USA