Breckenridge Vent-Free See-Through Peninsula Firebox **VFP36SB**





INCLUDES

- Junction Box
- Banded Brick Liner
- · Standard Hood, Black (2)

REQUIRES

- Burner
- · Log Set
- Extended Hoods for installation where the firebox surround materials are thicker that 1-inch

ACTUAL DIMENSIONS

39" W x 41 1/8" H x 24" D

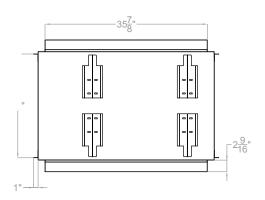
TECHNICAL INFORMATION

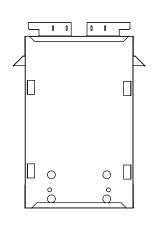
- · Weight: 136 lbs.
- · Flush Front or Louver

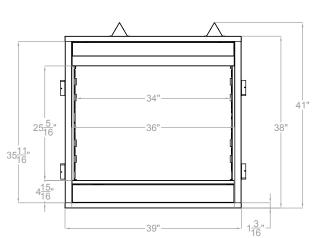
FIELD INSTALLED ACCESSORIES

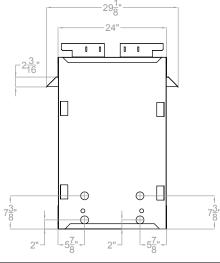
- · Liners: Black Porcelain, Stainless Steel
- Super Ember Kit
- Blower
- Light Kit with Dimmer Control
- Decorative Hood: Hammered Pewter, Matte Black, Stainless Steel,
- Decorative Arch Door Set: Mission Arch or regular Arch in Hammered Pewter or Matte Black
- Outer Steel Frame: Hammered Pewter or Matte Black

VFP36SB



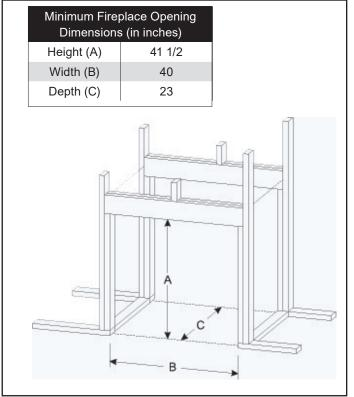






Mantel Clearances with Standard Hood Mantel Clearances with Optional Extended Hood

Clearance to Combustibles



Empire is committed to continuous product improvement; specifications are subject to change without notice. Dimensions in this brochure are approximate; read and follow the framing dimensions in the owners manual supplied with your Empire product. Flame size, shape, and color will vary from photos. Our mantels feature natural veneers and hand-rubbed finishes - wood grain and color will vary. Adjust light levels and use "natural light" incandescent bulbs to enhance the dramatic look for your

Member of the following industry associations:









This appliance is design-certified to the ANSI standard by:







SINCE 1932

Empire Comfort Systems Inc. 918 Freeburg Ave. Belleville, IL 62220-2623 info@empirecomfort.com