modern verve®

2909 16th Ave. S., Seattle, WA. 98144 (206) 265-2844 sales@modernverve.com www.modernverve.com

Like musical notes traveling across open ceiling spaces, this beautiful light exhilarates and celebrates the experience of any space. Handcrafted in Seattle, Washington.

Stock Number - DUAL FLEW2-H1-REC
This fixture is comprised of (2) of our
Flute Series Horizontal Wand H-1 LED fixtures
Stock Number FLEW2-H1.

Designer - Shea Bajaj

Materials

Machined brass and aluminum with hand formed milk glass cylinders.

Lamping

(12) 120 volt 5 watt (60 watts total) E12 LED 3000 kelvin, 80 CRI, 15,000 hour, 500 lumens each lamp. Lamps included. Fully dimmable & re-lampable. 2700 kelvin lamps & 240 volt version available.

Certifications

UL & cUL Listed for dry locations.

Finish options

- Brushed nickel w/ milk glass (standard).
- Brushed black w/ milk glass (standard).
- Brushed brass w/ milk glass (custom).
- Custom finishes available upon request.

Size

35" standard stem can be field adjusted Custom stem lengths available.

Canopy -

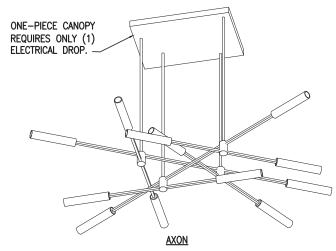
22" x 15" x 1 1/2" deep rectantular canopy painted to match finish.

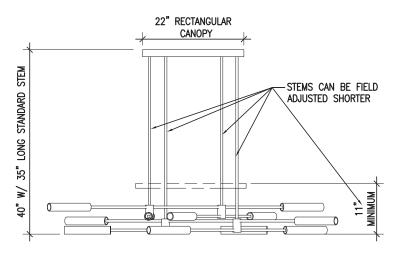
Weight - 40 pounds

Availability

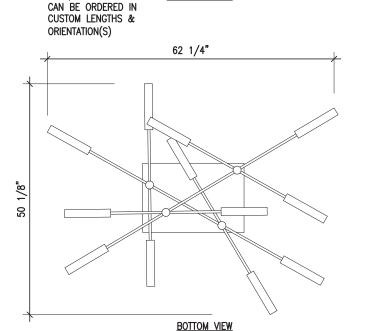
6 to 8 weeks. See Terms and Conditions

Flute Series DUAL Endless Horizontal Wand LED H-1 w/ (1) Canopy





SIDE ELEVATION



NOTE; ARM LENGTHS

