Protruded with 'biteRight' inserted To be used in conjunction with the MSi Mandibular advancement device

DOWNLOAD INSTRUCTIONS

Clinical instructions







Unit 6, Ryefield Way, Silsden, BD20 0EF www.dbortho.com






i 2 A





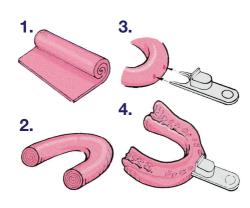






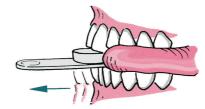


USER GUIDE



Correct Alignment

Although biteRight will ensure the depth of your bite is perfect, it is important to ensure the bite is protruded, as far as possible, and centred correctly.



Make sure your bite is not skewed to the right or left.

