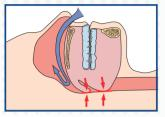
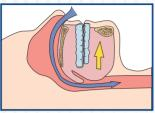
Clinically proven, The MSi appliance (Mandibular Snoring Inhibitor) provides an effective treatment for snoring and obstructive sleep apnoea. The appliance positions the lower jaw forward, opens up the throat and restores the airflow.



Blocked airway causes snoring and obstructive sleep apnoea



Anti-snoring appliance opens up the airway



FREQUENTLY ASKED QUESTIONS

HOW DO I QUALIFY FOR THE MSi?

Your dentist will carry out a consultation which involves an overall oral health check and a questionnaire to establish your level of snoring and risk of obstructive sleep apnoea. The MSi is suitable for all adults; male or female, young and old.

AM I AT RISK OF OBSTRUCTIVE SLEEP APNOEA?

A questionnaire is provided to help establish if you are at risk of OSA. Your dental practitioner may refer you to your GP. Although the MSi can be prescribed to an OSA sufferer, it is recommended that an overnight sleep study is carried out by a medical professional to fully diagnose the severity of the condition.

WHEN WILL I STOP SNORING?

The MSi is adjusted to posture the lower jaw forward in small increments. When the appliance has been adjusted to the correct position, you will have a clear airway and snoring will cease. To ensure optimum comfort for the wearer, the adjustments of the device should be gradual. As all wearers are different, the desired results can happen at different times.

HOW DO I CLEAN IT?

Your dentist will advise you on the correct cleaning routine. However, do not use toothpaste as it can be abrasive and scratch the surface of your appliance – leaving spaces for bacteria to grow.





Mandibular Snoring Inhibitor
DB0042 - Issue 2

ASK YOUR DENTIST ABOUT
ANTI SNORING SOLUTIONS TODAY



WHAT IS SNORING?

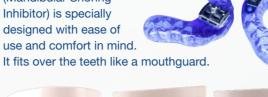
Snoring occurs when the airflow is partially obstructed at the back of the throat, causing noisy vibrations during sleep. In many cases snoring doesn't wake the snorer, it disturbs the person who shares the same room or living space.

WHAT IS OBSTRUCTIVE SLEEP APNOEA?

Obstructive sleep apnoea is a serious condition which occurs when the throat muscles relax and completely close the airway at various intervals during sleep. Each time this happens, breathing is eventually resumed with an involuntary gasp for air.

Obstructive sleep apnoea can have severe side effects on the sufferer's everyday life including feeling exhausted, wanting to doze off at any time and an inability to concentrate.

The MSi appliance (Mandibular Snoring Inhibitor) is specially designed with ease of use and comfort in mind.









The upper and lower parts become connected by a hook at the front which positions the lower jaw forward.

EACH MSi IS TAILOR-MADE FOR YOU TO ENSURE:



Durable outer shell with a soft inner lining and allows side to side (lateral) movement. Lips can close; no risk of dry mouth.



PRECISION

Provides 10mm of protrusive adjustment.



HYGIENE

No plaque traps - all parts accessible and easy to clean.



PERFORMANCE

Extremely strong and hard wearing - built to withstand bruxism & clenching.



EFFECTIVENESS

