Silo Timber Sconce

The rippled form and glass sphere casts a soft diffused glow, providing a gentle and glare free light source perfect for residential and commercial interiors.


Technical Details

Dimensions	Ø135 x 95mm (incl. bulb)	
Material	Hardwood, Glass	
LED	Cree Integral LED	
Bulb	ø80mm Matte Opal Glass Sphere	
Input Voltage	6V via 240V remote driver	
CRI	90	
Wattage	2W	
Lumens	450lm approx.	
Colour Temperature	2700K 3000K	
Dimming	Phase-cut, DALI other dimming types on request	
Warranty	3 Years	

Create a Custom Sconce

Design	Silo Timber Sconce	ST
Timber Species	American Oak American Oak - Black Finish Walnut	AO OB WA
Wall Plate Finish	White Black	WP BP
LED Colour Temperature	2700K 3000K	27K 3K

Example Code: ST - AO - WP - 27K



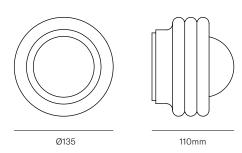
Timber Species



Wall Plate Finish



Dimensions

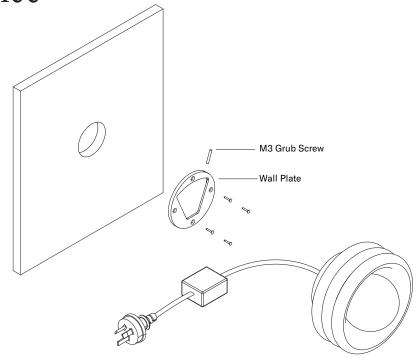




Silo Timber Sconce

Installation Details

- 1. Prep the wall with a (minimum) 40mm hole.
- 2. Screw the wall plate onto the wall with the appropriate fasteners for the wall material.
- 3. Terminate cables appropriately. The transformer needs to be accessible for maintenance purposes.
- 4. Mount the timber body to the wall plate using the attached bracket. Secure the two brackets together using the M3 grub screw. (A suitable hex key is supplied)
- 5. Test installation meets the requirements of AS/NZS 3000.



Wall Plate Details

Ø86mm + Ø 74mm Hole Centre

Driver Details

