# Lander (short)

Lander is a collection of classic light fixtures reimagined through the craft of woodturning. The statement hardwood pieces are paired with the timeless illuminated sphere. Light is captured and gently dispersed by the solid walls of the timber shade, creating a gentle atmosphere reminiscent of the moon on a clear night.

#### **Technical Details**

Application	Bedside Tables, Feature Pendant	
Dimensions	ø171 x 165mm	
Material	Solid Hardwood, Glass Opal Bulb, E27 Lampholder, Textile Cord	
Bulb	ø95mm Matte Opal Glass. Environ- mentally friendly and flicker-free light	
Input Power	240V AC	
CRI	90	
Wattage	8W	
Lumens	800lm	
Colour Temperature	3000K Warm White	
Dimming	Yes	

#### Create a Custom Pendant

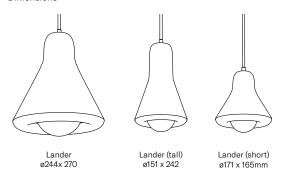
Pendant	Lander (short)	LS
Timber	Victorian Ash Tasmanian Blackwood White Oak Custom	VA TB WO C
Cable Colour	White Textile Black Textile Custom	WC BC CC
Gripper Colour	White Black Solid Brass Custom	WH BL BR CU
Ceiling Plate	Canopy Ø80	80
Ceiling Plate Colour	White Black Solid Brass Solid Copper Custom Powdercoat	W B C B
Cable Drop Length	1.5m Standard Custom	1.5m m



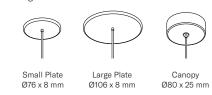
#### Timber



### Dimensions



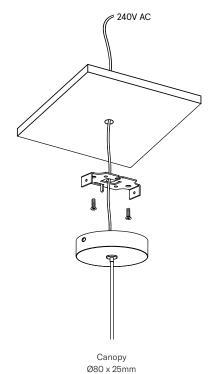
## Ceiling Plate





# Lander (short)

Ceiling Plate Details



Suitable for full ceiling access to place the remote driver from above.

Cutout hole: 10-20mm

