### AUSTRALIAN MADE AND OWNED



SharkBite® fittings and pipe are manufactured in Australia by Reliance Worldwide Corporation (Aust.) Pty. Ltd. in state of the art facilities. Stringent quality control and advanced manufacturing procedures guarantee product satisfaction.

### 25 YEAR WARRANTY<sup>1</sup>



The SharkBite® range of fittings and PEX pipe can be relied upon to perform year after year. SharkBite® is backed by the Reliance Worldwide Corporation (Aust.) Pty. Ltd. 25 year warranty.

### **VERSATILE AND REUSABLE**



Can be easily disconnected using the SharkBite® Disassembly Clip or Tongs. Fittings can be rotated once installed, allowing for a more versatile, easier use, especially in confined spaces. This feature is particularly useful where repairs and or maintenance are required.

### QUICK AND EASY



SharkBite® is quick and easy to install, making it the most time effective plumbing system available, allowing the installer to move onto the next job faster than ever before.

Utilising state of the art push-toconnect design, DR brass fittings, the SharkBite® system is easily assembled by hand.

### STANDARDS APPROVED



SharkBite® fittings and PEX pipe comply with and are approved to Australian Standards AS 2537 and AS 2492 – 1994 respectively.

## SHARKBITE® PLUMBING SYSTEM

SharkBite<sup>®</sup> has established a reputation as the world's #1 push-to-connect plumbing system.

- Quick and easy to use
- Fittings for PEX and Copper Pipe
- Conversion Fittings to other pipe systems
- Assemble by hand, no costly tools
- For use on hot and cold water
- Approved for behind walls and in ground
- Can be disconnected and reconnected
- Australian made and owned
- 25 year warranty<sup>1</sup>
- For a copy of the Technical Manual, refer to the SharkBite<sup>®</sup> website

<sup>1</sup> See sharkbite.com.au for further information on SharkBite® warranty.

Contents of this brochure are subject to change, please visit our website for most up-to-date product information.



- 📞 1800 810 803 🛛 🖂 sales@rmc.com.au
- sharkbite.com.au
- 🔰 @SharkBiteAus 🛛 💿 @SharkBiteAus

27-28 Chapman Place Eagle Farm QLD 4009, Australia

RWC

Reliance Worldwide Corporation (Aust) Pty. Ltd. ABN 71 004 784 301  $\mid \ \ \ ^{\odot}$  March 2020



# NOTHING BEATS THE SHARK





F4001 Starter Pack (fittings sold separately)

Whether you're a fresh faced apprentice or an experienced tradie looking to start your SharkBite® collection, the SharkBite® Starter Pack provides the essentials to get your job underway.

The F4001 Starter Pack is a basic kit that includes the essential tools and accessories used for joining Copper Tube and PEX Pipe. The SharkBite<sup>®</sup> Starter Pack comes housed in a sturdy Exactapak, which includes multiple stock-wells, so that as you build up your SharkBite<sup>®</sup> fittings over time, you'll always have a place to store them neatly, keep them clean and free from contamination.

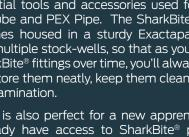
This pack is also perfect for a new apprentice who may already have access to SharkBite® plumbing fittings but requires their own installation tools.

### Starter Pack Includes:

- Tube Cutter 16mm to 25mm PEX
- Copper Depth Gauge and Deburrer
- 4 x Disassembly Tongs (16mm PEX, 20mm PEX, DN15 Cu & DN20 Cu)
- 6 x Disassembly Clips (2 x 16mm PEX, 1 x 20mm PEX, 2 x DN15 Cu & 1 x DN20 Cu)

arkBite

Hard Case Exactapak



# PEX FITTINGS

- Used to connect SharkBite<sup>®</sup> PEX Pipe
- PEX fittings have mustard coloured ends
- Fittings are rotatable after connection н.
- Fittings can be installed on wet pipe even with water flowing
- Fittings can be disconnected and reconnected as required

### INSTALLATION OF PEX PIPE

Safe Seal Indicator Marks



### Cut Using SharkBite® PEX Pipe Cutters, cut the pipe squarely between two of the SharkBite® safe seal indicator marks as shown in the picture. Ensure pipe is round, clean and free

### Push

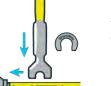
of debris.

Insert the pipe through the release collar to rest against the grab ring. Push the pipe firmly with a twisting action and push to the SharkBite® safe seal indicator mark.



### Done Ensure the SharkBite® safe seal

indicator mark aligns with the release collar as shown.



## **INSTALLATION PER AS 3500**



# COPPER **FITTINGS**



- Used to connect copper systems
- Copper fittings have black coloured ends
- A range of fittings and adapters are available

### INSTALLATION OF COPPER PIPE



### Using a pipe cutter, cut the copper tube to length making sure the pipe is cut squarely. Ensure pipe is round, clean and free of debris.

### Deburr

Cut

Remove burrs from the pipe using the SharkBite® deburrer and depth gauge.

### Mark

Mark the pipe with a marker using the depth gauge.

### Push

Insert the pipe by pushing firmly until a positive click is heard.

### Done

Ensure the mark made with depth gauge aligns with the release collar.

### Disassembly

Using the Disassembly Tongs or Clip, fittings can be easily changed, removed and the fittings reused.



### **INSTALLATION PER AS 3500**




Disassembly Using the Disassembly Tongs or



### **PEX FITTINGS**

SHARKBITE® 25MM OD PEX CONNECTIONS CAN BE USED FOR PEX OR COPPER (DN25CU)



PIPE PROTECTION & SUPPORT \_

F820

F830

F850

F822

Tube Clips

**TEMPERING VALVES** 

4 in 1 Tempering Valves

- DOWN

- UP

MIX11014D Mix 16mm SB

MIX11013D Mix 20mm SB

4 in 1 Tempering Valves

MIX11014U Mix 16mm SB MIX11013U Mix 20mm SB











F704 200m Flat Coil Note: To suit 16mm, 20mm & 25mm SB



## Silicone Wrap (self-adhesive)

**Tube Bend Support** 

20mm

25mm

F840 16mm

**Shark**Bite

F842

# 20mm OD Metal Stud F838 **Chasing Sleeve**

25406 50mm x 3m

16mm OD Timber Nail

20mm OD Timber Nail

16mm OD Masonry Nail

25mm OD Timber Nail



# Pipe De-Coiler

UFH034 Pipe De-Coiler Note: For use with 16mm & 20mm 50m & 100m coils

1800 810 803



MIXSB16

MIXF11012

MIXF11117



**Tube Cutter** 

🌒 sharkbite.com.au

with SharkBite® PEX Fittings

Tempering Valves with SharkBite® Copper Fittings

MIXRA11009I 15mm Cu Insulated Standard MIXRA11116I 15mm Cu Insulated Ultra Solar

16mm PEX Standard

20mm PEX Insulated Standard

16mm PEX Insulated Ultra Solar

20mm PEX Insulated Ultra Solar

 F700
 16mm OD to 25mm OD (Ratchet)

 F701
 16mm OD to 25mm OD

32	
	Je

Disassembly Tongs

16mm OD Yellow (PEX) F711 20mm OD Green (PEX) F715 25mm OD Chrome (PEX) RA711 DN15 Red (Cu)

f

DN20 White (Cu) RA713

/SharkBiteAustralia



20mm OD and DN20Cu

Disassembly Clips

16mm OD

DN15Cu

(O) @SharkBiteAus

F710

RA710



@SharkBiteAus

Copper Deburrer & Depth Gauge F702 DN15, DN20, DN25

F4001 Starter Pack (fittings sold separately)