







# Introducing... the CUBE

When you choose Sanremo Coffee Machines, you are not just buying a professional tool or a piece of design: you are acquiring the key to enter our world of "coffee lovers".

When you turn on a Sanremo, you turn on your passion for coffee.

The perfect fit for everyone.



## Small machine, big impact

The CUBE is our most compact coffee machine to date. But beneath its minimal exterior lies the technology and power you would expect from any Sanremo machine. Style, and serious substance.



Not just a coffee machine, it's a lifestyle.

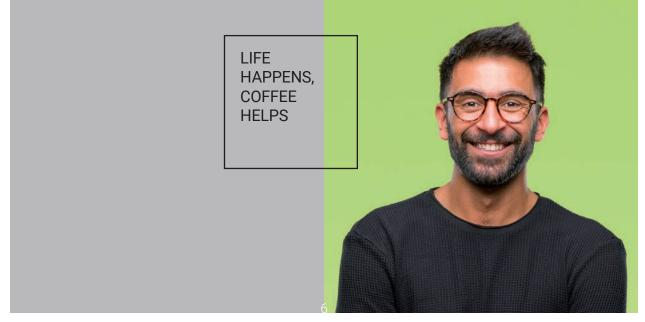
•

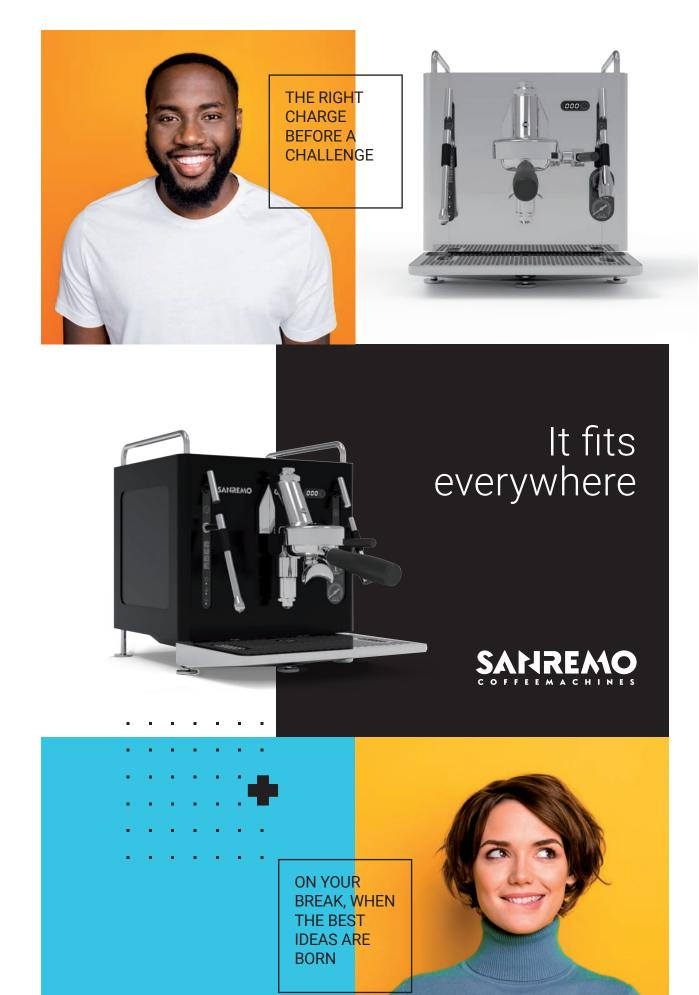
















#### **Technical Features**

- + 1.9L heat exchanger boiler stainless steel AISI 316
- + 1.8L internal water tank
- + E61 themosiphon group with mechanical pre-infusion
- + Vibration pump

888

- + Boiler power 1500W/230Vac - 1300W/120Vac
- Energy Saving System
- + WiFi connection with Web App
- + Complete set of accessories for user experience








#### **Plus features**

- + Selectable water supply from internal tank or main line
- High performance volumetric pump rated 54L/h
- + Diglital display







8







9



# Make it yours

Customise your CUBE with different colour and finish options. From simple and chic, to bright and bold - build your dream machine.



Both CUBE V and CUBE R are available in 3 different body styles: A, B & C.



## **CUBE A**



The A version is the simplest and most minimal solution, suitable for a domestic customer. The cover panels of the machine are in a single color.

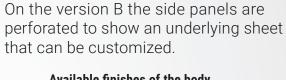
#### Standard finishes



**Special finishes** 



## **CUBE B**

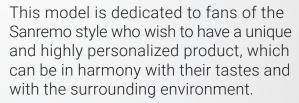






## CUBE C Custom

Wood Leather Fabric on demand





It's possibile to customize the central box with special colours and/or your own logo.





#### **Power, in your hands**

With WiFi technology and the CUBE app you can control your machine from your phone! Including:

- + Remote machine on/off
- + Set-up boiler temperature for CUBE\_R
- + Manage water tank level
- + Enable and manage water filter signaling.
- + Show shot time in real time
- + Statistics: daily, weekly and monthly counters for coffee and water consumption.
- + Weekly scheduler to program up to three different "time slot" per day to fit perfectly around your life!





ON & OFF from your phone

Huge energy saving





Point-to-Point directly with Machine

Cloud to access from anywhere







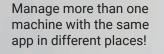
Different connection modes are available with mobile, tablet and PC:

Smart coffee at your finger tips.









Perfect to manage and control for machines in your home, B&B, hotel, office etc...







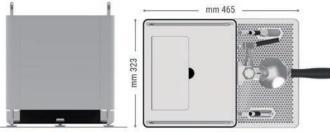
SANREMO







Front View Side View



Rear View Zenith View

The CUBE design was studied to combine its compact size with easy cleaning and simple maintenance.

# CUBE\_V & CUBE\_R DIMENSIONS

Width: mm 323 / 12'-3/4" Depth: mm 465 / 18'-3/8" Height: mm 369 / 14'-1/2"

Weight (CUBE\_V): Kg 22,7 | 50 lbs Weight (CUBE\_R): Kg 26,5 | 58 lbs



# Enjoy your coffee cubed!

Made for coffee lovers. The CUBE allows you to savour those sacred coffee moments.

Join us!









For more information about our coffee machines please contact us at export@sanremomachines.com













SANREMO coffee machines s.r.l.
Via Giacomo Bortolan 52
31050 Vascon di Carbonera [TV] — ITALY
T +39 0422 448900
F +39 0422 448935

www.sanremomachines.com

Sanremo Coffee Machines s.r.l. has a certified Quality Management System according to UNI EN ISO 9001:2015 standard.