DTT

Deck Tension Ties

DTT tension ties are safe, cost-effective connectors designed to meet or exceed code requirements for deck construction. These versatile DTT connectors are also load-rated as a holdown for light-duty shearwalls and braced-wall panel applications.

For new construction or to make an existing deck code-compliant, the DTT1Z can be used as a tension-tie to satisfy the 2015, 2018 and 2021 IRC provision for a 750 lb. lateral load connection to the house at four locations per deck. This code detail permits the lateral connection from the deck joists to be made to top plates, studs or headers within the supporting structure, which eliminates the need to access to the floor joists inside the home. The DTT1Z is available in a kit (DTT1Z-KT) that includes four DTT1Z connectors, four Strong-Drive® SDWH Timber-Hex HDG screws (SDWH27800G) and (26) #9 x 11/2" Strong-Drive SD Connector screws.

The DTT1Z fastens to the narrow or wide face of a single 2x with Strong-Drive SD Connector screws or nails and accepts a 3%" bolt, anchor bolt or lag screw (washer required) or can be installed with the Strong-Drive SDWH Timber-Hex HDG screw with an integral washer.

The DTT2 can be used to satisfy the IRC provision for a 1,500 lb. lateral load connection at two locations per deck. Additionally, the DTT2 has been tested and evaluated in deck guardrail post applications to resist the code-specified lateral forces at the top of railing assemblies. The DTT2 is also available with longer 21/2" Strong-Drive SDS Heavy-Duty Connector screws (model DTT2Z-SDS2.5) to achieve higher loads when needed. The DTT2 fastens easily to the wide face of a single or double 2x using

Strong-Drive SDS Heavy-Duty Connector screws (included) and accepts a 1/2"-diameter bolt or anchor bolt.

For guard post installations using Strong-Drive SDWS Timber screws, see technical bulletin T-F-GRDPSTRL.

Material: 14 gauge

Finish: DTT1Z/DTT2Z - ZMAX[®] coating; DTT2SS stainless steel; see Corrosion Information, pp. 12-15

Installation:

C-C-2021 @2021 SIMPSON STRONG-TIE COMPANY INC.

- Use all specified fasteners; see General Notes
- A standard cut washer (included for DTT2) must be installed between the nut and the seat
- Strong-Drive SDS Heavy-Duty Connector screws (SDS) install best with a low-speed high-torque drill with a %" hex-head driver (Model BITHEXR38-R1)
- Strong-Drive SD Connector screws (SD) install with a 1/4" hex-head driver
- Strong-Drive SDWH Timber-Hex HDG screws install with a %" hex-head driver (Model BITHEXR38-R1)

Codes: See p. 11 for Code Reference Key Chart

- SS For stainless-These products are available with additional corrosion protection. For more information, see p. 14.
- (6) #9 x 1½" SD screws (shown) or (8) 0.148" x 1½" nails 3/8" HDG lag screw with HDG washer or SDWH Timber-Hex HDG screw (shown) into top plate, studs or header LDTT1Z 3" min. thread penetration

Typical DTT1Z Deck-to-House Lateral Load Connection

For more information on lateral load connections, see technical bulletin T-C-DECKLAT at strongtie.com



00	with Strong-Drive [®] SD Connector screws. See
	pp. 348–352 for more information.

		CL	Anchor Diameter		Min. Wood Member Thickness (in.)	Allowable Tension Loads		
	Model No.					DF/SP	SPF/HF	Code Ref.
			214110101			(160)	(160)	
	DTT1Z	3⁄4	³⁄‰ ⁶ or SDWH³	(6) #9 x 1 ½" SD	1 1⁄2	840	840	IBC,
				(6) 0.148 x 1 ½		910	640 ²	
				(8) 0.148 x 1 ½		910	850	
SS	DTT2Z/DTT2SS	Z/DTT2SS 13/16	1⁄2	(8) ¼ x 1 ½ SDS	1 1/2	1,825	1,800	LA
					3	2,145	1,835	
SS	DTT2Z-SDS2.5	¹³ ⁄16	1/2	(8) 1⁄4 x 21⁄2 SDS	3	2,145	2,105	

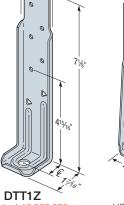
steel fasteners

see p. 21.

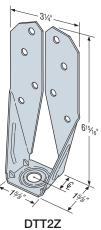
1. Allowable loads have been increased for wind or earthquake loading with no further increase allowed. Reduce where other loads govern.

2. DTT1Z installations with allowable loads below 750 lb. do not satisfy the 2015/2018/2021 IRC requirements for deck-to-house lateral load connections.

- 3. The Strong-Drive® SDWH Timber-Hex HDG screw with a minimum of 3" thread penetration into dry lumber has an allowable withdrawal load (160) of 1,380 lb. into SP, 1225 lb. into DF, and 1,020 lb. into SPF/HF.
- 4. Load values are valid if the product is flush with the end of the framing member or installed away from the end.
- 5. The guardrail post illustration above addresses an outward force on the guardrail. An additional DTT2 can be added at the lower bolt to address an inward force.
- 6. A %" HDG round washer is required with the use of a lag screw.
- 7. Fasteners: Nail dimensions are listed diameter by length. SD and SDS screws are Simpson Strong-Tie® Strong-Drive screws. See pp. 21-22 for fastener information.

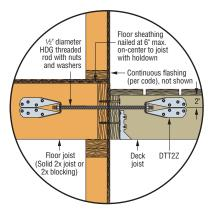


11/3"



US Patent 10,865,558

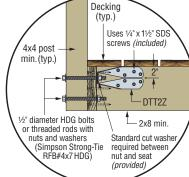




Typical DTT2Z Deck-to-House Lateral Load Connection

For more information on lateral load connections, see technical bulletin T-C-DECKLAT at strongtie.com





DTT2Z Installed for a Deck Guardrail Post For more information on guardrail post connections, see technical bulletin T-C-GRDRLPST at strongtie.com