

Stargazer Domes

Stargazer Geodesic Dome

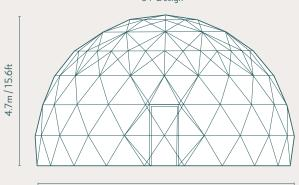
Midsize Stargazer. Small family glamping, a workspace or small yoga studio.

The 8m Stargazer gives a roomy and rich feeling for a couple and can easily fit two beds for additional quests. Offering 50.2 sq m (540 sq ft), this unit has ample space for a full size kitchen and bathroom.



STRUCTURE DIMENSIONS

3V Design




8m / 26.2ft

OVERHEAD DIMENSIONS

Floor Area 50.2sqm

8m / 26.2ft



8m / 26.2ft

SINGLE DOOR FRAME

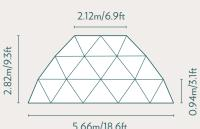
Inside 1.92m/6.3ft x 0.82m/2.69ft



0.9m/2.9ft

CLEAR VIEW STRUCTURE WINDOWS

With Cover On



5.66m/18.6ft

DOUBLE DOOR FRAME

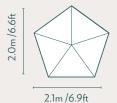
Inside 1.92m/6.3ft x 1.42m/4.66ft



1.5m/4.92ft

SKYLIGHT DIMENSIONS Motorized Blind Dimensions

2.1m/6.89ft²



CIRCLE GLASS WINDOW

(Operable)

52cm /20.67in



CIRCLE PVC WINDOW

(Inoperable)

46cm/18.11in



TRIANGLE ROLL-UP WINDOW

(With Screen)

72cm/28.35in





^{*}Arist rendering only. Discrepencies may occur between picture and final purchased product.

SPECIFICATIONS		
Diameter	8m / 26.2ft	
Center Height	4.7m / 15.6ft	
Floor Area	50.2 sqm / 540 sqrft	
Structure Weight	470kg / 1036lbs	
Structure Design	3V	
Exterior Colours*		
*Custom exterior colours avail	lable on request	

FRAMEWORK

A galvanized steel frame and sturdy geodesic dome design create a strong yet simple structure. Thick steel footing elevates the frame for added protection and allows you to secure your dome to any surface. Need to increase your wind and snow loads or change the color of your powder-coated framework? Visit us online or talk to a Luna associate to learn more about frame upgrades and framework colors.

Standard Framework Thickness	32mm x 2mm
Framework Thickness Upgrade	42mm x 2.5mm

ADD-ONS

Want to customize your Stargazer even more? **Check out pricing online**.

out pricing online.	
Two-layer Insulation	Colour Options
Single Glass Door	Frame Colours O
Double Glass Door	Frame Colours O
Curtains	Colour Options
Keyless Entry	~
Solar Fan	Colour Options 🔾 🌑
Stove Jack 5"or 9"	Colour Options 🔾 🌑
Rooftop Skylight	~
Skylight Motorized Blind	d ~
Circle Glass Windows	~
Circle PVC Windows	

Triangle Roll-up Window with Screen

ADDITIONAL INFORMATION Structure bolt lengths: M10*70 without insulation, M10*90 with insulation Wrench size required: 17mm Installation tools: Electric hand drill/scaffolding.

Placement of windows, doors, stove jack and other add-ons will be specified once quote is received and confirmed.