



How To: Burr Holder Replacement


Encore, Virtuoso, Preciso Time: 2 mins Difficulty: Easy Tools/Supplies: Flathead Screwdriver Parts: <u>Plastic Burr Holder</u> Additional Resources: <u>How to Video</u>

***** Unplug the grinder from power supply *****

Twist hopper counterclockwise past 40, then lift to remove

Lift and remove black silicone gasket


Lift and remove the ring burr and holder assembly (pictured below)








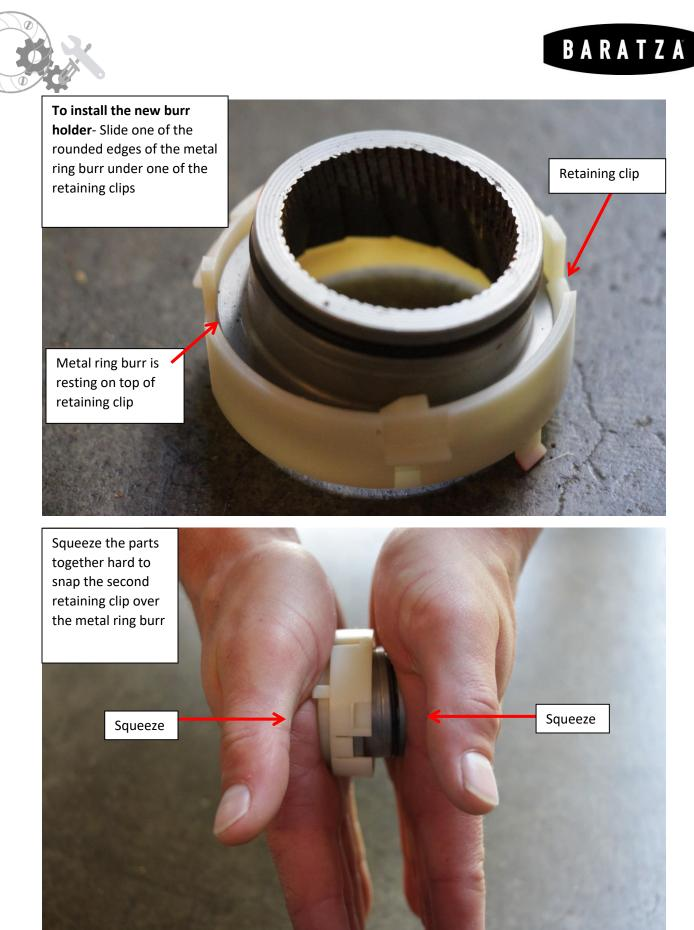
Continued below






Once a retaining tab is broken, the metal will easily separate from the burr holder









-End-

BARATZA