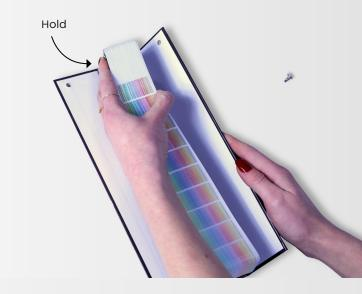
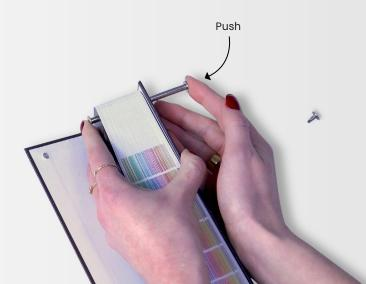


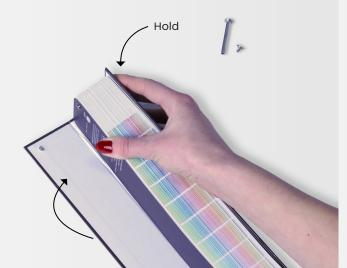
Place the Index in your new cover while still holding the screw and pages together firmly.



Take your new longer screw and push it through the cover and Index while holding the product together. The old screw will be pushed out.



Keep a firm grip of the Index and hold the screw in place while folding up the rest of the cover.



6 Tighten the screw back on.

