MODEL GP-140 COFFEE GRINDER

HIGH CAPACITY DISC-STYLE COFFEE GRINDER FOR ALL GRIND TYPES



Model GP-140 Coffee Grinder

The Model GP-140 is an industrial disc-style grinder designed to run continuously and deliver a superior coffee grind. The GP-140 uses 7.1 inch diameter "diamond hard" grinding discs that are precision-cut to optimize cutting action with infinite adjustment control, resulting in a cool, uniform coffee grind for optimal brew performance.

- High Capacity
- Infinite grind adjustment
- Easy to clean and operate
- "Diamond hard" grinding discs

ACCOMMODATES ALL GRIND SIZES

ESPRESSO	FLAVORED COFFEE
DRIP	VENDING
REGULAR	COARSE







PRECISION

DISC-STYLE GRINDER







SPECIFICATIONS

Disc Size: 7.1 inches [180 mm] in diameter

Grinding Discs can be re-sharpened

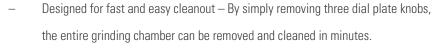
Motor: 5 HP [3.7 kW] / 3 phase / 50 or 60 Hz available

Grind Range: Espresso - Coarse [200-3000 microns]

Capacity: 400-1000 lbs/hr [180-450 kg/hr], espresso to coarse respectively

Drawing: Available for download on website

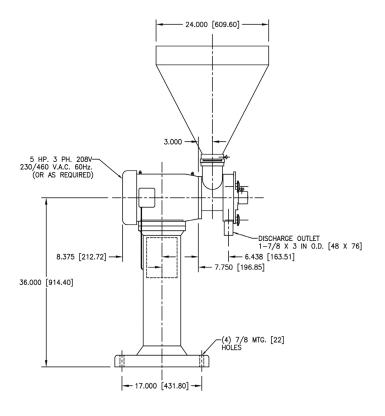


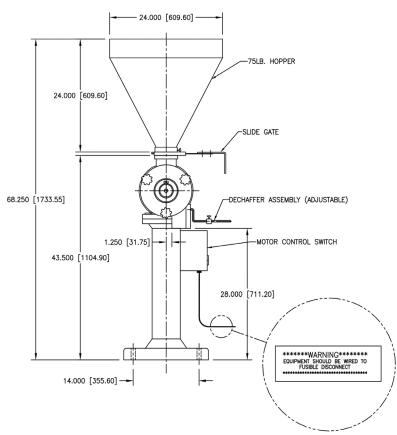


- Simple maintenance and operation With few moving parts, maintenance and operation are easy.
- Various grinding discs offered Gourmet, flavored, and high capacity.
- Sharp teeth and ultra-hard metal alloys ensure both performance and disc longevity. Economical re-sharpening also available.
- Hopper Size: 4 cu-ft (75 lb)
- Bag holder tray (standard) or larger tote container (optional) for ground product collection.
- Hopper grate magnet (optional)









NOTES:

1. DIMENSIONS WILL BE INDICATED AS FOLLOWED, 1 [25,4]

ENGLISH (IN)

METRIC (MM)

				MATERIAL	USED ON UNIT
					GP-790D
				PATTERN NO.	GI -730D
				TATION NO.	
REV.	CHANGE	DATE	BY		

GP/GP-140 ELEVATION GENERAL PURPOSE GRINDER GP-7536 C	MODERN PROCESS EQUIPMENT, Inc. 3125 South title Avenue, Olivape, Black 60023	DRAWN RR DATE 9/29/08 CHECKED	SCALE 8
	GP/GP-140 ELEVATION		С

GP-807B

REFERENCE DRAWINGS:
GENERAL PURPOSE GRINDER ELEVATION