TCP-2.5-40-230



Track circuit protector

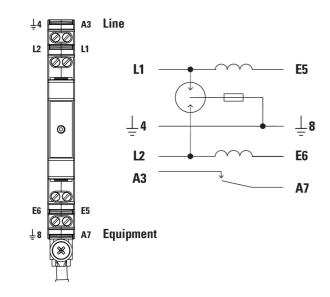
The Novaris TCP is a high energy surge protection device. It is designed specifically for the protection of railway signaling track circuits. It may also be used for any signaling application requiring high energy primary protection with line current up to 2.5A.

Failsafe design – external alarm. Surge protection is provided by a high energy three terminal gas discharge tube with a common mode rating of 40kA. The TCP incorporates an indicating fuse, monitoring the integrity of the GDT. Should this fuse trip due to an excessive surge current a red indicator will appear and a normally closed alarm contact will open providing a means for remote monitoring. This design prevents a permanent short circuit to earth. This is important in many critical applications, particularly railway signaling.

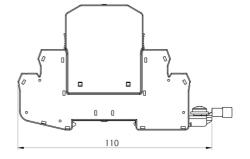
Multistage protection. Following the primary GDT is a series coordinating impedance in each signal leg. This can coordinate with secondary protection contained within the equipment to be protected or the TCP can stand alone.

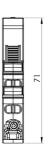
Earthing options. The TCP plugs into a DIN rail mounted base. All protection components are contained within the removable cap. As well as separate earth terminals, the metallic DIN rail clamp provides a low impedance connection to earth via the DIN rail.

Dimensions



Wiring





Standards

IEC 61643-21 AS/NZS 1768 UL497, A, B AS/NZS 4117 SPD connected to telecommunications and singalling networks - Cat C2, D1 Lightning Protection Protectors for telecommunications, data and fire alarm circuits Surge Protective Devices for Telecommunications Applications



♀ 72 Browns Road, Kingston Tasmania 7050 Australia ↓ +61 3 6229 7233 ☑ sales@novaris.com.au

Specifications

Electrical Specifications

Connection type	¥	Series
Number of lines	Ξ	1 pair
Modes of protection	ĥ	Transverse and common
Maximum continuous voltage (DC)	U _c	200V
Maximum continuous voltage (AC)	U _c	140V
Maximum discharge current (8/20 µs)	l _{max}	20kA
Maximum common mode discharge current (8/20 µs)		40kA
Maximum discharge current (10/350 µs)		2.5kA
Maximum common mode discharge current (10/350 $\mu s)$	l _{imp}	5kA
Impulse durability C2 10x8/20µs		10kA
Impulse durability D1 2x10/350µs		5kA
Maximum load current	ľ	2.5A
AC durability 5x1s		5Arms
Overstressed fault mode		Mode 3
Response time	t _A	<100ns
Line resistance		0.3Ω
Line inductance	-m-	20µH
Insertion loss @ 150 Ω	ان.	<0.5dB
3 dB Frequency @ 150 Ω		100MHz

Minimum operating temperature	ß	-40°C
Maximum operating temperature	l	70°C
Minimum operating humidity	٢	5%
Maximum operating humidity	٨	95%
Mounting method	۶¢	TS35 DIN Rail
Environmental rating	Ŵ	IP20
Enclosure material	Ø	Polycarbonate
Terminal type		Screw cage
Terminal capacity	Θ	2.5mm ²
Terminal screw torque	C	0.6Nm
Earthing		Direct
Length	2	110mm
Width	↔	12mm
Height	1	71mm

Electrical (L-L) Specifications

Voltage protection level @ 1 kV/ μs with 50 Ω load	U	<450V
Capacitance	⊣⊢	<1.5pF

Electrical (L-PE) Specifications

Voltage protection level @ 1 kV/ μs with 50 Ω load	U	<500V
Capacitance	⊣⊢	<1.5pF

Indication Specifications

Alarm	¢	Impulse overload current
Alarm isolation	<u>ي</u>	100V

Other Specifications

Product Code		TCP-2.5-40-230
--------------	--	----------------

Shipping Specifications			
Weight	Â	50g	
Customs tariff	<	85363000	

