SD1-100-275



MULTIMOV Surge Diverters

Use SD - MULTIMOV high energy surge diverters for point of entry protection at main switchboards. Models are available for all wiring systems worldwide.

All Mode Protection

Models containing N-E protection (-N versions) feature all mode protection. Protection is provided for all combinations of lines (L-L, L-N, L-E, N-E) ensuring the maximum level of protection is achieved at all times.

Redundant Segments

MULTIMOV surge diverters feature a parallel redundant arrangement of high energy metal oxide varistors (MOVs), thus promoting long life and exceptional surge handling capacity. In the event of a varistor failure the remaining segments continue to provide protection.

Active Monitoring

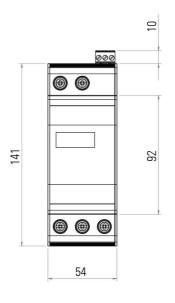
A digital display confirms the device rating by displaying the percentage active of the redundant segments. The display indicates segment status and thermal overload. A failsafe alarm contact allows for remote monitoring.

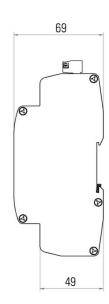
Safe Metal Enclosure

Novaris power protection products are housed in safe, all metal enclosures. In the event of a prolonged overvoltage they will not catch fire or explode.

Wiring

Dimensions





Standards

IEC 61643-11:2011 AS/NZS 1768:2007 UL 1449 3rd edition IEEE 62.41.2:2002

SPD connected to low-voltage power systems - Type 1+2 A.C. power system SPD - Cat C, B

Low voltage SPD - Type 2 Low voltage SPD - Cat B

Product Datasheet

Electrical Specifications

Connection type	¥	Shunt
Modes of protection	'n	L-N
Number of ports		1
Number of phases	∷≡	1
Location		Indoor
Nominal voltage	U _o	230VAC
Short circuit withstand level	SSCR	50kA
Maximum backup fuse	=	63A
Recommended SCB		SCB1-3-80
Earth leakage current	I _{PE}	N/A

Electrical (L-N) Specifications

Maximum continuous voltage AC	\mathbf{U}_{c}	275VAC
Maximum discharge current (8/20 μs)	l _{max}	100kA
Nominal discharge current (8/20 µs)	I _n	40kA
Lightning impulse current (10/350 μs)	l _{imp}	12.5kA
Voltage protection level (3kA 8/20µs)	U _p	<800V
Voltage protection level (In)	U _p	<1500V
Response time	t _A	<25ns
Voltage withstand (5s)	U _T	335V

Indication Specifications

Display	₽	Digital display of % active
Alarm	\Diamond	SPDT power and thermal failure
Alarm isolation	<u>\$</u> 5	4kV

Mechanical Specifications

Minimum operating temperature	P	-40°C
Maximum operating temperature	I	70°C
Minimum operating humidity	%	5%
Maximum operating humidity	&	95%
Mounting method	Æ	TS35 DIN Rail
Environmental rating	ŵ	IP20
Enclosure material	•	Aluminium
Enclosure finish	•	Black powdercoat
Terminal capacity - power	0	16mm²
Terminal screw torque - power	C	2Nm
Terminal capacity - alarms	0	2.5mm²
Terminal screw torque - alarms	C	0.5Nm
Length	2	141mm
Width	\leftrightarrow	54mm
Height	1	69mm

Other Specifications

Product Code SD1-100-275

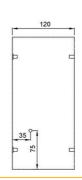
Shipping Specifications

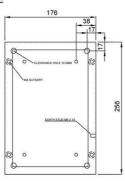
Weight	Â	470g
Customs tariff	*	85363000, 85363010

Optional Mounting Kit

SD1-xxx-xxx-M, Metal Enclosure







Generated Tue Sep 07 2021

Novaris