Ŵ

Model 101-2104

Full product specifications: www.humancentric.com/101-2104 Need help? Contact support: support@humancentric.com

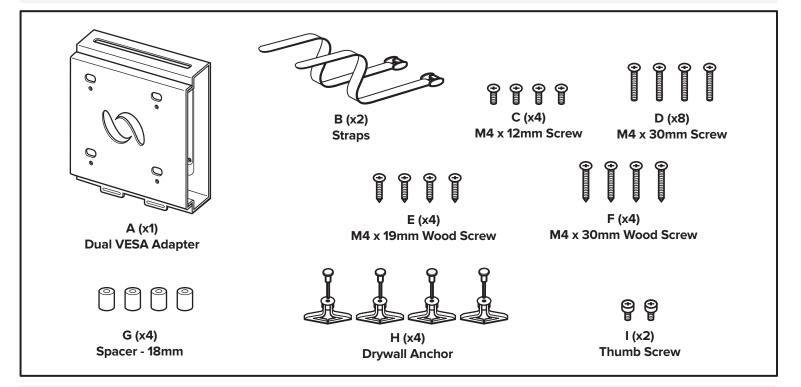
$\underline{\mathbb{M}}$

WARNING

To reduce the risk of injury to persons, read all important precautions and warnings listed below. HumanCentric assumes no responsibility for personal injury or property damage sustained by or through the use of this product:

- 1. Read all instructions carefully.
- 2. Incorrect installation may lead to damages or serious injury. Ensure the product is secured before use.
- 3. Make sure the monitor mount that this product will be mounted to can support the combined weight of the monitor, computer, and adapter.

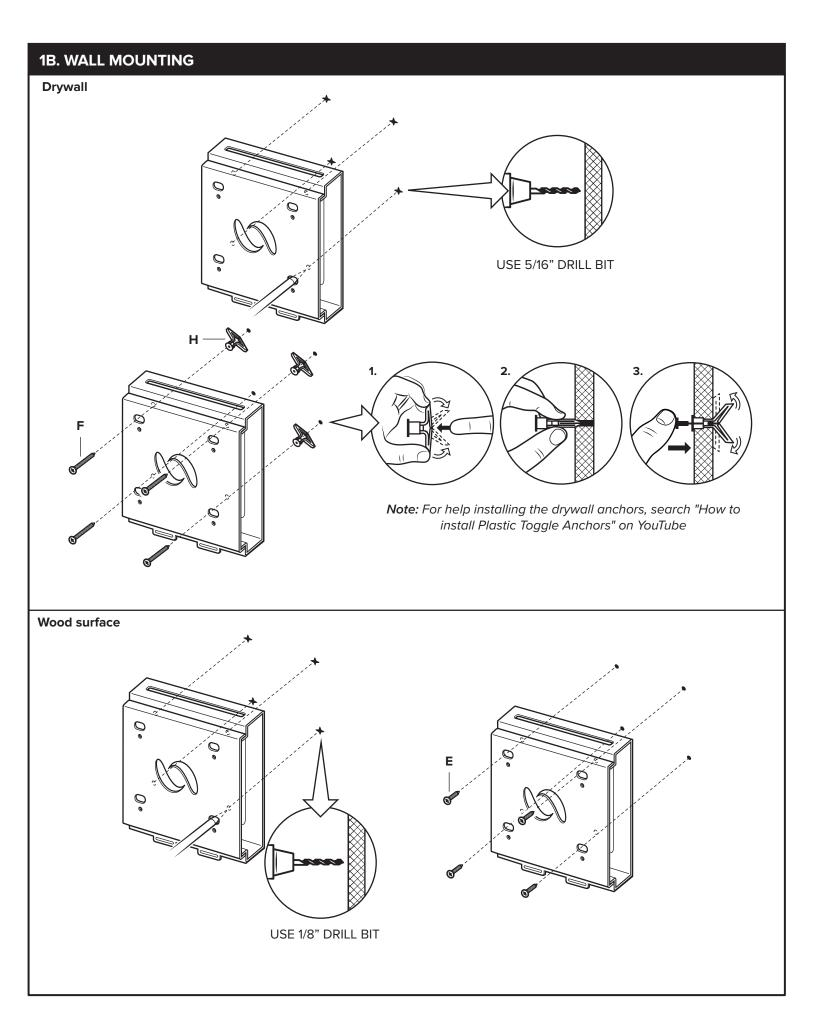
PARTS INCLUDED

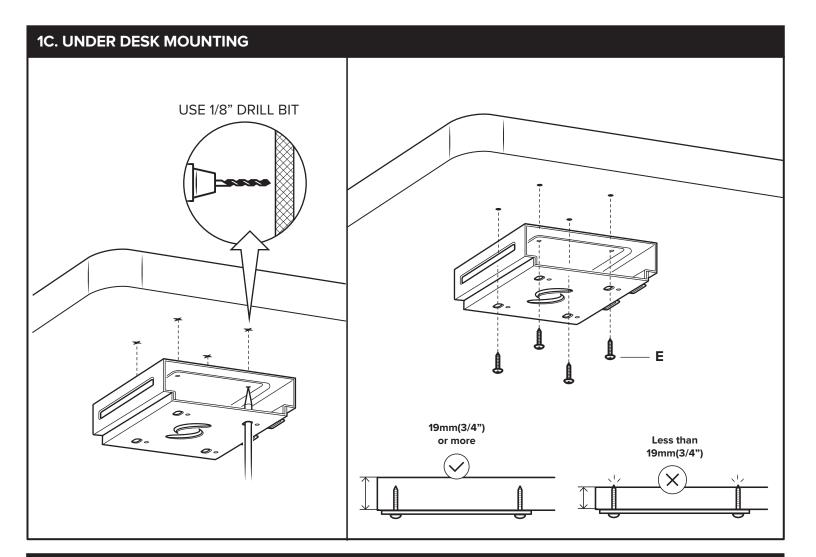


ADDITIONAL TOOLS REQUIRED

Pencil Phillips Screw Driver Drill 5/16" Drill bit 1/8" Drill Bit

1A. MONITOR ARM MOUNTING For recessed VESA holes use spacers (G) and screws (D) \bigcirc G 0 С D MONITOR MONITOR 0 0





2. SECURING DEVICE

