

Nursery rhymes are fun and easy to learn.
A party is sure to be a big hit when everyone is singing along to their favorite nursery rhymes.
Charlesbridge offers several long-time favorites with imaginative new verses that will have everyone singing, laughing, and dreaming of great adventures.



Nursery rhymes like I'm a Little Teapot and The Itsy Bitsy Spider are perfect for a sing-along when you act them out, too.



I'm a Little Teapot

- 1. Put your right hand on your hip and you have a handle for your teapot.
- 2. Put your left hand out and you have a spout.
- 3. Tip yourself over, and pour yourself out.



The Itsy Bitsy Spider

- 1. Alternate your forefingers to your thumbs and climb up the water spout like a spider.
- 2. Flutter your fingers as downfalling rain.
- 3. Wash the spider out like an umpire calling a player "safe."
- 4. Circle your arms over your head like the sun coming out.
- 5. Again, put forefingers to thumbs and climb up the water spout.

If that's not enough fun, we have created a party kit that will have your guests whistling the merry tunes of their favorite nursery rhymes.

This kit contains:

1 Puzzle/Mask

1 connect-the-dots

1 Which One Is Different? Game

Glow in the dark Stickers!

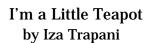
1 coloring sheet

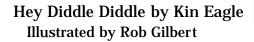
1 matching game

an extended reading list

Now, all that's left to do is open a book and share the fun of nursery rhymes!

Nursery Rhymes to Read and Sing

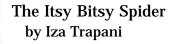




How Much Is That Doggie in the Window? by Iza Trapani* words and music by Bob Merrill

Humpty Dumpty by Kin Eagle illustrated by Rob Gilbert

It's Raining, It's Pouring by Kin Eagle illustrated by Rob Gilbert




Mary Had a Little Lamb by Iza Trapani

Oh Where, Oh Where Has My Little Dog Gone? by Iza Trapani

Row, Row, Row Your Boat by Iza Trapani

Rub a Dub Dub by Kin Eagle illustrated by Rob Gilbert

Twinkle, Twinkle Little Star by Iza Trapani































I'm a Little Teapot —Puzzle/Mask Directions

I am short and stout. I have a handle and I have a spout. "When I get all steamed up, hear me shout. Just tip me over and pour me out." Who am I?

Find out who is hiding in this jumbled picture. Just:

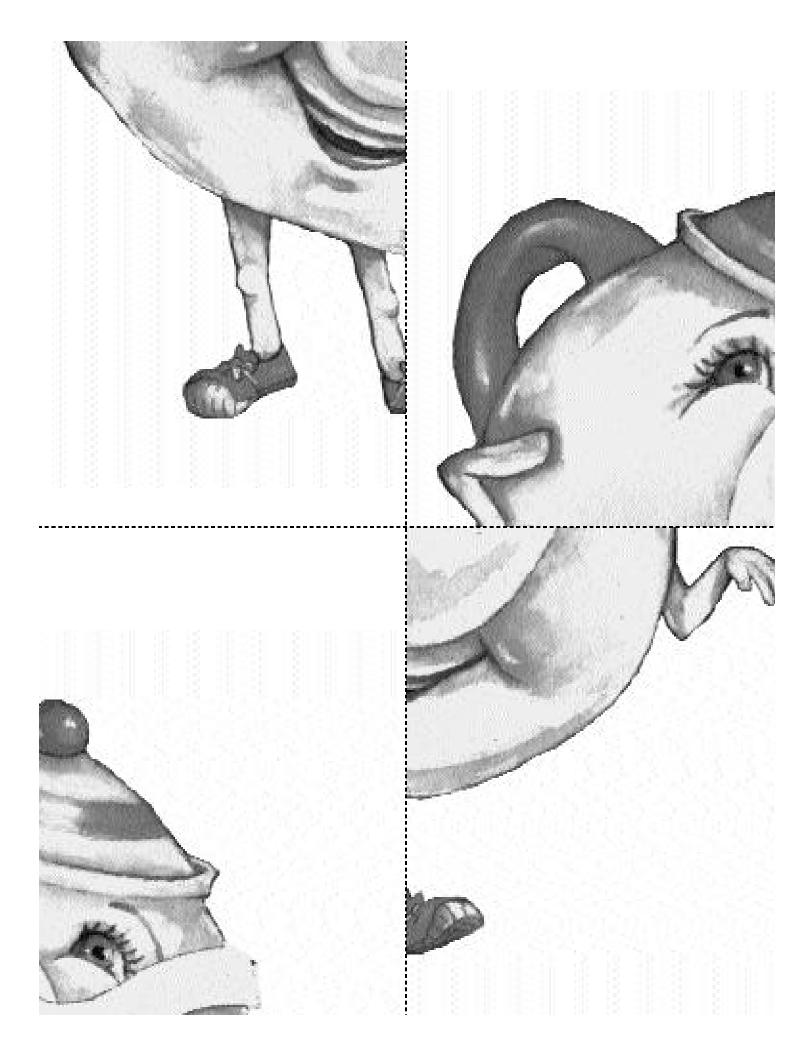
- 1. Cut along the dotted lines.
- 2. Put the pieces of the puzzle together to reveal an adventurous friend.
- 3. Glue the pieces of your puzzle onto sturdy construction paper or a paper plate.
- 4. Color your new mask.
- 5. Put a tiny hole into either side of your mask so you can put a piece of string through to hold the mask in place.
- 6. Put a piece of string through one hole and knot one end so it won't slip through the hole. Repeat on the other side.
- 7. Don't forget to make holes in the nose and mouth so you can breathe!

Bookseller, for this project you will need:

- Childproof scissors
- Gluestick
- Crayons

String

- Hole punch
- Construction paper or paper plates



Who is building this web?



Twinkle, Twinkle Little Star €3 ₹ᢃ €⋧ ₹3 €₿ ξ,

Nursery Khyme Match

Match the characters on the left with what belongs to them on the right. For example:



Oh Dear, Humpty Dumpty almost had a great fall. Which Humpty Dumpty is not like the others?



