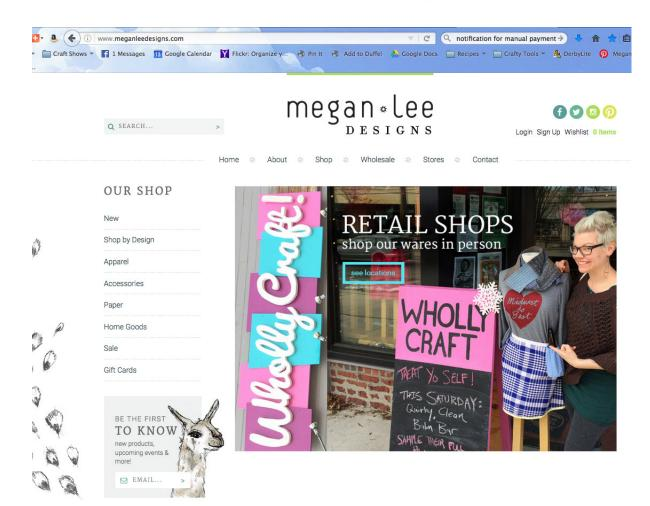
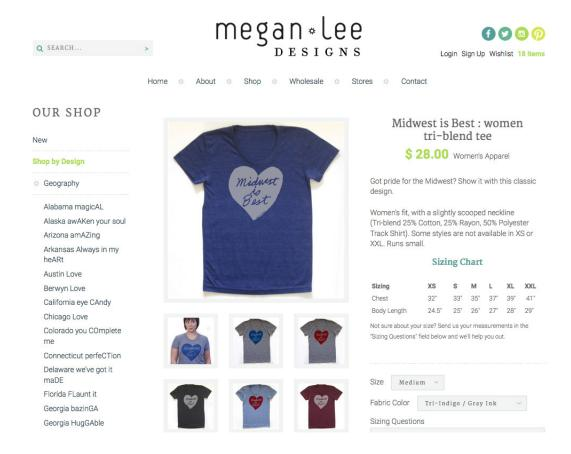


WHOLESALE ORDER QUICK GUIDE

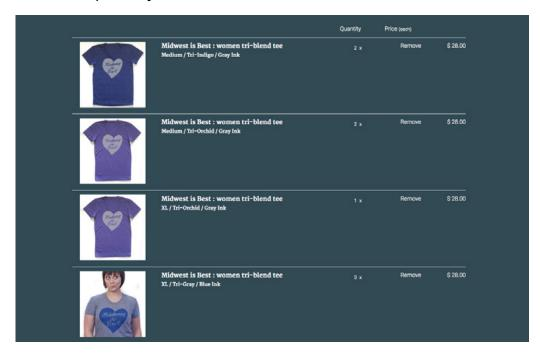
- 1. Send us an email so we can add you as a wholesale customer
- 2. Shop on our website adding any items in your order to the cart. You must order at least 6 of 1 ink color in each design (fabric color there is no minumum). For example you can order 3 t-shirts in Tri-Indigo and 3 t-shirts in Tri-Black as long as they are both printed with gray ink.
- 3. All eligible items will be discounted by 50% for a wholesale price once you enter the discount code. Shipping charges will be added on the final invoice.
- 4. Call Erik at 773-301-1939 with questions or if you can't find an item.



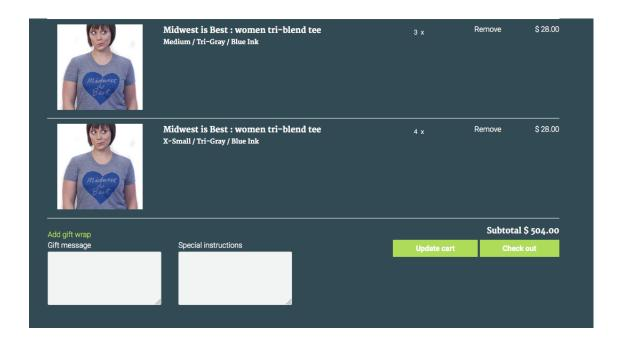
Here is a sample product page. The photo in the cart will match the item you ordered (make sure that you choose the correct item in the drop-down menu, you can use your cart photos to double check your order). Price shown is the retail price, your wholesale price will be half.



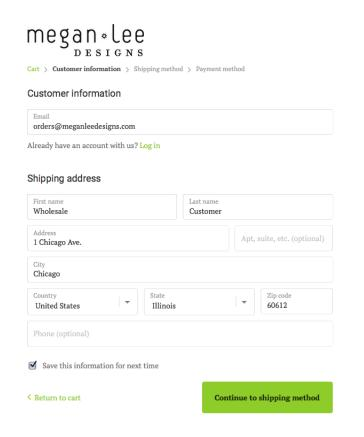
This is what the cart looks like - easy to see colors chosen in photo, size and quantity.

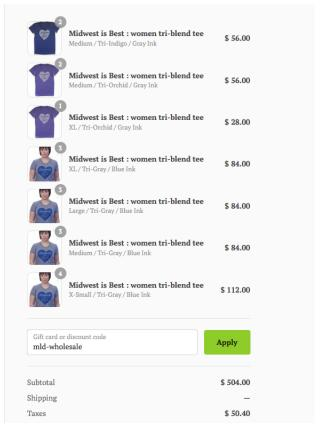


You will enter your discount code after clicking checkout.

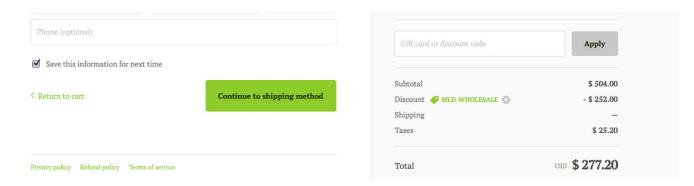


Now you can enter your shipping info and see your whole order at a glance. Enter the code "mld-wholesale" to see the final price.

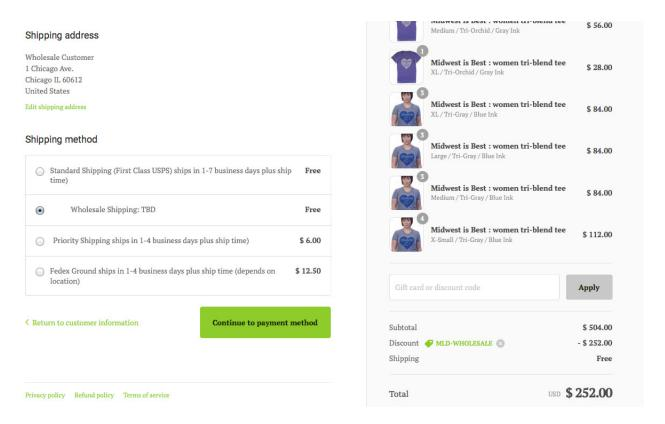




After clicking APPLY you see the new wholesale total. **Taxes will not be taken** off until the next page, but don't worry you won't be charged tax.

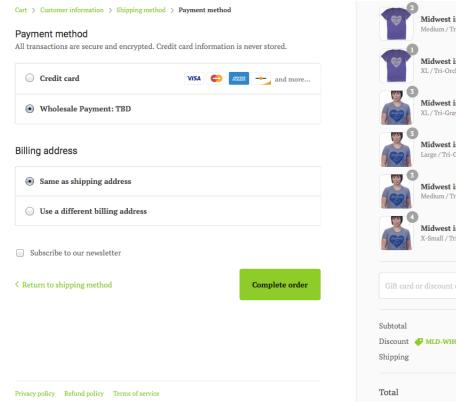


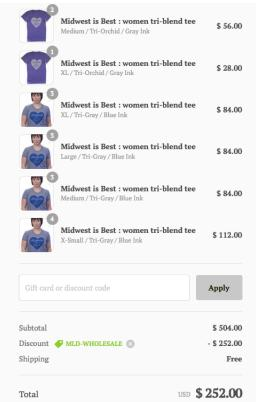
For shipping method please choose the option: Wholesale Shipping TBD



Shipping will be determined on the final invoice, and now you see the total without tax.

For payment method please choose: Wholesale Payment: TBD





This is your order screen, we will send you a follow up email and a final invoice.

