### Instructions - How to Fold a Shirt



The FlipFOLD shirt & laundry folding board comes complete with instructions on how to fold most garments (T-Shirts, Sweaters, Pants, Towels, etc).

You can download a copy of these 'Folding Instructions' by clicking here.

We have also published these folding instructions on our website. Use the links below view various garment folding instructions - to ensure Perfect, Uniform Folds Everytime.

#### How to Fold a Shirt

(Basic T Shirt Folding - short sleeve S/S)

#### **How to Fold a Long Sleeve Shirt**

(Fold Folds L/S T-shirts and Collared Shirts)

#### How to Sleeve Fold a T Shirt

(To show sleeve detail)

#### How to Fold a Sweater

(Folds bulky, L/S or hooded sweatshirts, and sweaters)

#### How to Fold a Collared Shirt

(Folds Polo, Golf or any shirt with a collar)

#### **How to Fold a Printed Shirt**

(This fold features prints, graphics, centered on the front or back of shirt)

#### **Folding Shirts with Monogram Pocket**

(Features chest monogram or pocket detail)

#### **Folding Large Shirts**

(folds extra large XXXL shirts)

#### How to Fold a Towel

(Folds standard bath towels and oversized towels)

#### **How to Fold Pants & Trousers**

(Folds pants & trousers to a uniform size, featuring waistband and pocket detail)

#### **Shirt Folding Tips & Advice**

When flipping and folding, move the boards quickly and firmly - this allows for a flat, neat fold, getting all the air out.

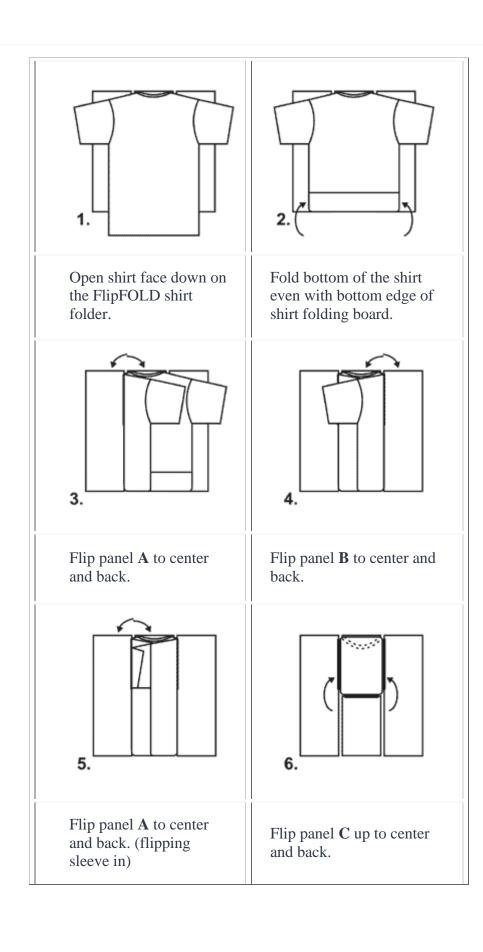
Do you know what our holes are for? They reduce static allowing air to pass through the board, eliminating that pullback effect.

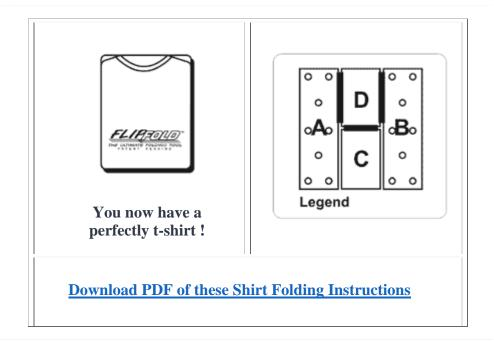
Sweatshirts are bulky, so make your last fold by hand. If your sweatshirt is hooded, fold hood IN even with the edge of the board.

Remember to offset your shirt on center panel D featuring your design. Play with positioning for ideal exposure.

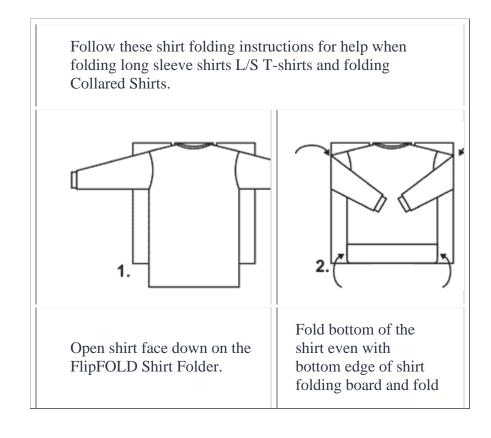
#### How to Fold a T-Shirt - Basic Shirt Folding

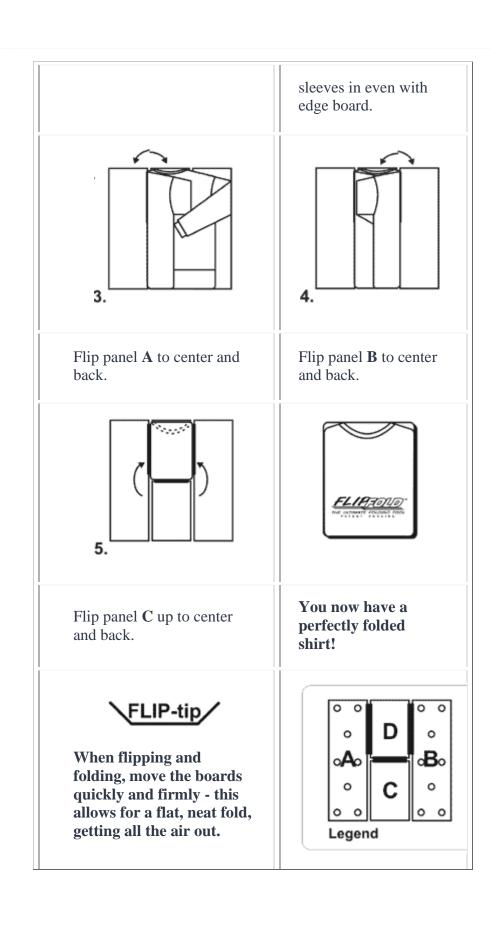
Follow these t-shirt folding instructions for help when folding t-shirts and short sleeved shirts, folding S/S shirt.





### How to Fold a Long Sleeve Shirt

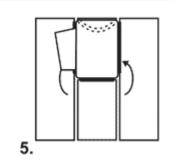




### How to Sleeve Fold a T Shirt

Follow these shirt folding instructions for help when folding shirts & t-shirts with sleeve detail. Fold bottom of the shirt Open shirt face down even with bottom edge of on the FlipFOLD Shirt FlipFOLD shirt folding Folder. board. 3. Flip panel A to center Flip panel **B** to center and and back. back.

2 4 8



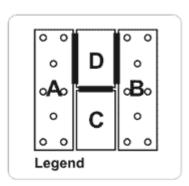


Flip panel **C** up to center and back.

You now have a perfectly folded shirt!



Do you know what our holes are for? They reduce static allowing air to pass through the board, eliminating that pullback effect.

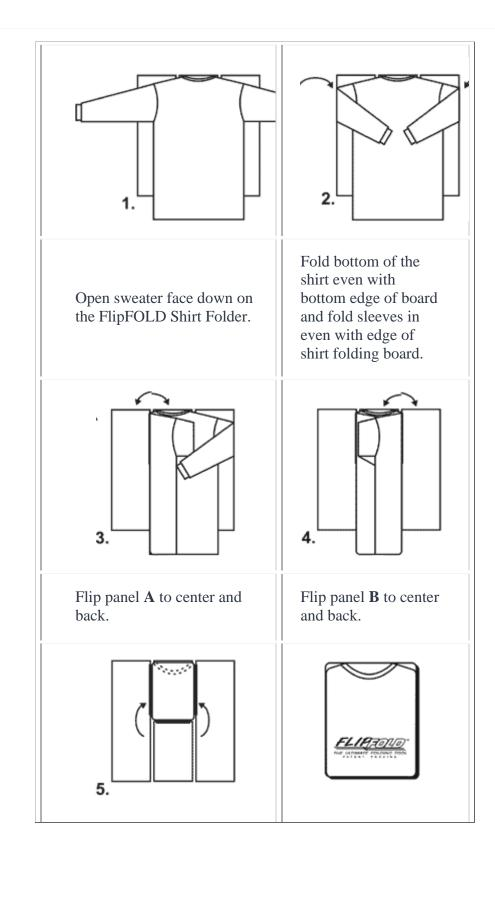


Return to How to Fold a Shirt | Download PDF of these Shirt Folding Instructions

### How to Fold a Sweater

<u>2</u> <u>4</u> 9

Follow these shirt folding instructions for help when folding sweaters, pullovers, jumpers, and hooded sweatshirts.

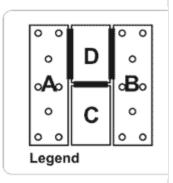


Flip panel **C** up to center and back.

You now have a perfectly folded sweater!



Sweatshirts are bulky, so make your last fold by hand. If your sweatshirt is hooded, fold hood IN even with the edge of the board.

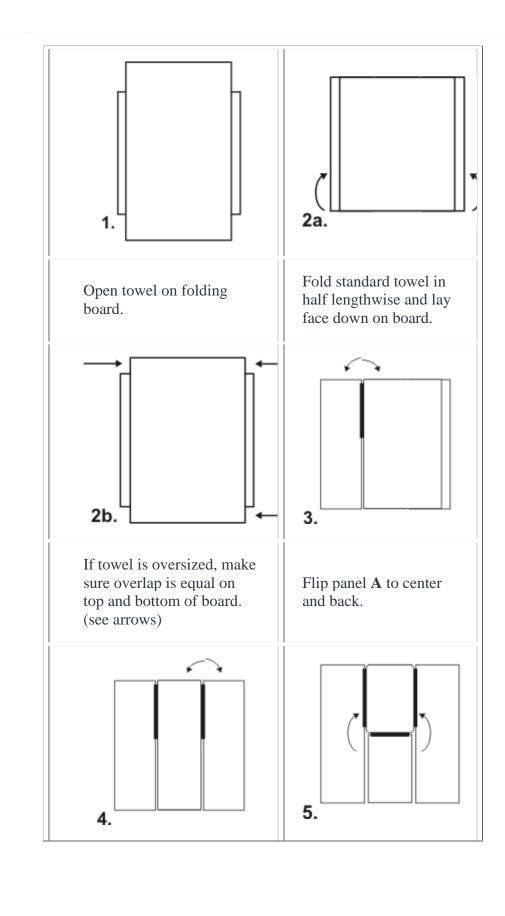



Return to How to Fold a Shirt | Download PDF of these Sweater Folding Instructions

# How to Fold a Towel - FlipFold Laundry Folder

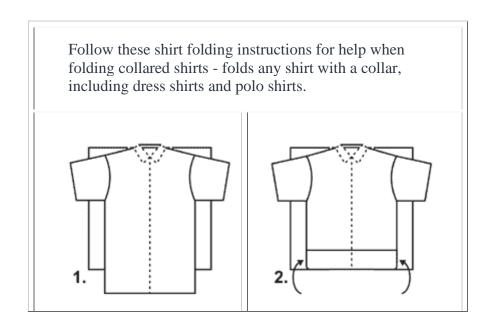
Follow these towel folding instructions for help when folding towels. Folds standard bath towels and oversized towels

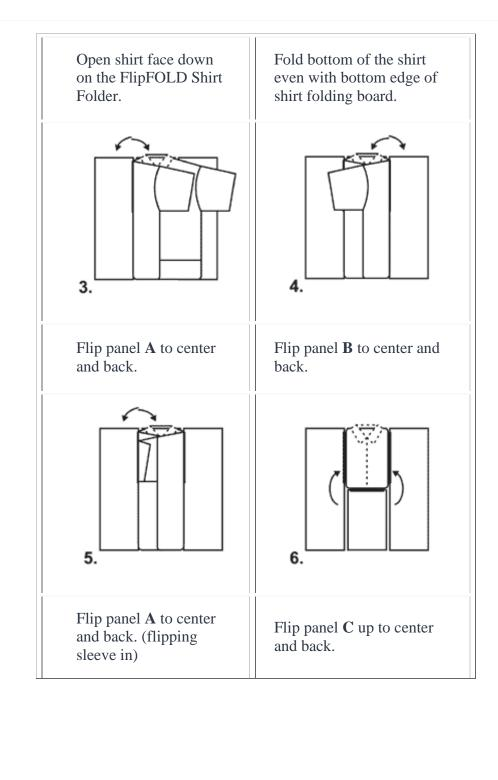
<u>2</u> <u>5</u> 0





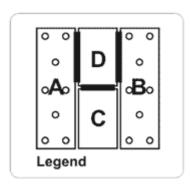
## How to Fold a Collared Shirt - Polo Shirt Dress Shirt







You now have a perfectly folded collared shirt!

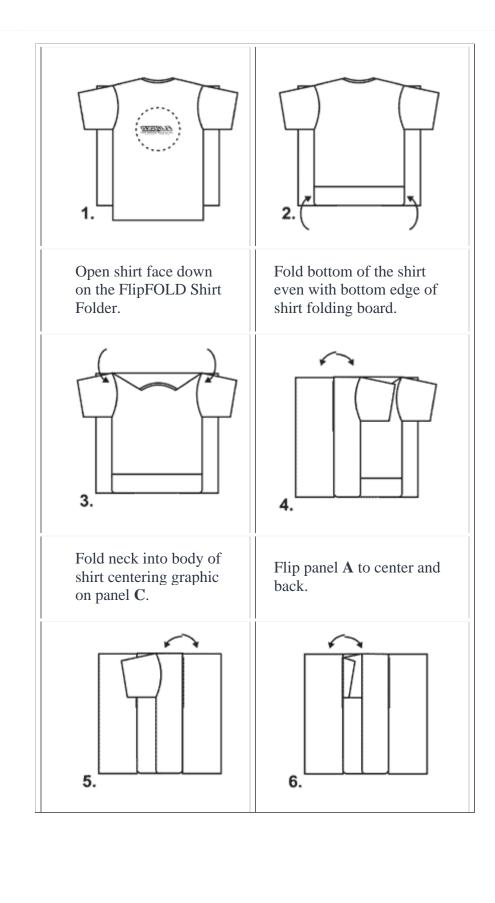


Return to How to Fold a Shirt | Download PDF of these Shirt Folding Instructions

# How to Fold a Printed Shirt - Print Fold

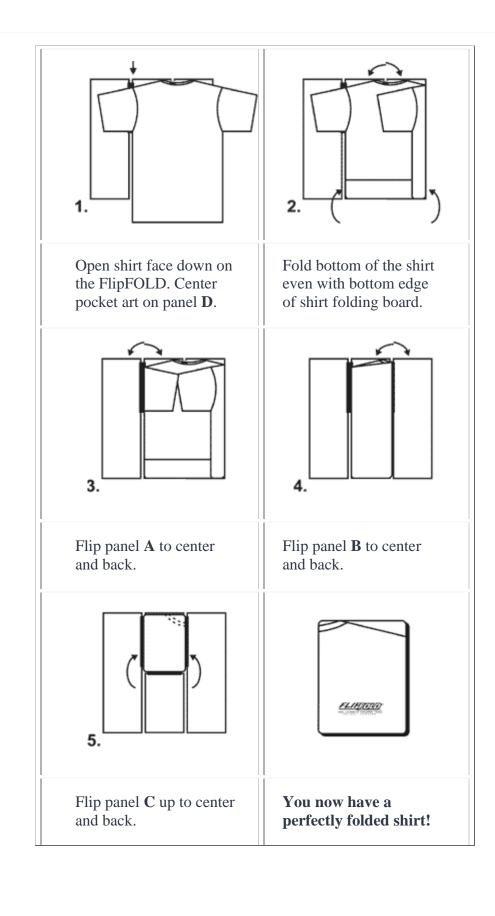
Follow these shirt folding instructions for help when folding shirts & t-shirts with prints, graphics, centered on

the front or back of shirt.



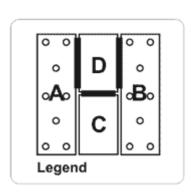
## How to Fold a Shirt with Monogram Pocket - Pocket Fold

Follow these shirt folding instructions for help when folding shirts & t-shirts with chest monogram or pocket detail.



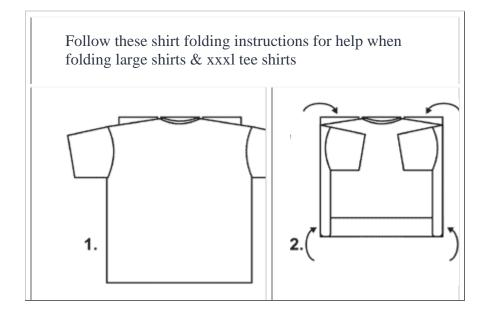


Remember to offset your shirt on center panel D featuring your design. Play with positioning for ideal exposure.



<u>Return to How to Fold a Shirt | Download PDF of these Shirt Folding Instructions</u>

## How to Fold Large T-Shirts | FlipFold XXXL Shirt Folder



2 5 4

Fold bottom of the shirt even with Open shirt face down on the bottom edge of board FlipFOLD. Center pocket and fold sides in even art on panel **D**. with edge of shirt folding board. FLIP-tip Remember, if your shirt is wider than the board, just fold the sides in even 3. with the board's edge. Flip panel **B** to center Flip panel **A** to center and back. and back. 5. Flip panel B to center and Flip panel C up to back. center and back.

## How to Fold Pants & Trousers - Flip Fold Clothes Folder

