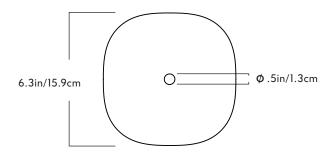
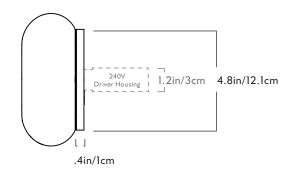
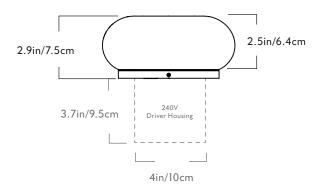
# Roll & Hill







## Roll&Hill

#### <u>Series</u> Sconce 2

#### Product Pillow

### $\underline{\mathsf{Dimensions}}$

L 6.3in/15.9cm x W 6.3in/15.9cm D 2.9in/7.5cm

# $\frac{\text{Weight}}{2.4 \text{lb/1.1kg}}$

#### Materials Brass, Glass

### Pillow 2

#### Finishes/Colors

Unlacquered Brass, Polished Nickel

# $\frac{\mathsf{Glass}}{\mathsf{Opal}}$

### **Driver location**

120V: Driver to be installed in the wall J-box.

240V: Driver to be installed in the provided enclosure.

#### Certifications

ADA compliant UL/cUL (120V) CE (240V) UL/Outdoor wet rated

## 120/277V Illumination

Integrated LED Wattage: 8 W

Lumens: 400 Lumens est.

Color Temperature: 2700 K, 90+ CRI LED Lifetime: 50,000 Hours est. Dimming: 120V - TRIAC, ELV, 0-10V

277V - 0-10V only

#### 240V Illumination

Integrated LED Wattage: 8 W

Lumens: 400 Lumens est.

Color Temperature: 2700 K, 90+ CRI LED Lifetime: 50,000 Hours est. Dimming: TRIAC, ELV or 0-10V

#### Fixture Mounting

Designed to be mounted on standard

4in. Electrical Box.

Two #8-32 screws included.

Additional mounting hardware provided

for 240V versions.