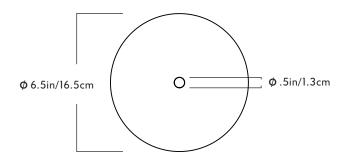
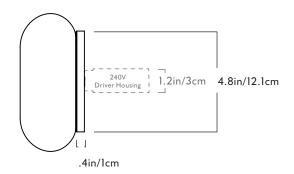
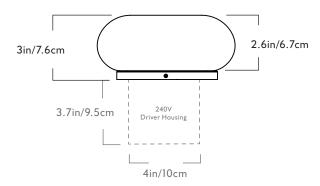
## Roll & Hill







## Roll&Hill

## Pillow 1

## Series

Sconce 1

Product Pillow

Dimensions

L 6.5in/16.5cm x W 6.5in/16.5cm D 3in / 7.6cm

Weight 2.4lb/1.1kg

Materials Brass, Glass Finishes/Colors

Unlacquered Brass, Polished Nickel

 $\frac{\mathsf{Glass}}{\mathsf{Opal}}$ 

Driver location

120V: Driver to be installed in the wall

J-box.

240V: Driver to be installed in the provided enclosure.

Certifications

ADA compliant UL/cUL (120V) CE (240V) UL/Outdoor wet rated  $\frac{120/277V \; Illumination}{Integrated \; LED}$ 

Wattage: 8 W

Lumens: 400 Lumens est. Color Temperature: 2700 K, 90+ CRI

LED Lifetime: 50,000 Hours est.
Dimming: 120V - TRIAC, ELV, 0-10V

277V - 0-10V only

240V Illumination Integrated LED

Wattage: 8 W

Lumens: 400 Lumens est.

Color Temperature: 2700 K, 90+ CRI LED Lifetime: 50,000 Hours est. Dimming: TRIAC, ELV or 0-10V

Fixture Mounting

Designed to be mounted on standard

4in. Electrical Box.

Two #8-32 screws included.

Additional mounting hardware provided

for 240V versions.