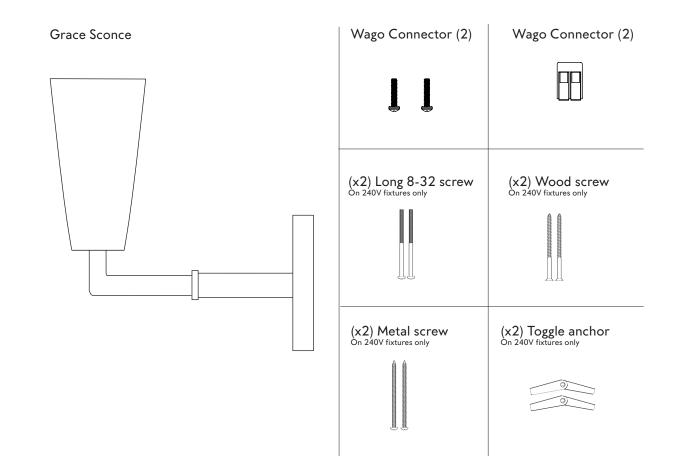
Roll & Hill

CONTENTS



SAFETY INFORMATION

Only one light bulb per socket.

Only suitable for direct mounting on non-combustible surfaces.

Under no circumstances can Grace Sconce be mounted on normally flammable surfaces. Suitable for dry, indoor use only.

Maximum ambient temperatures: 25° C

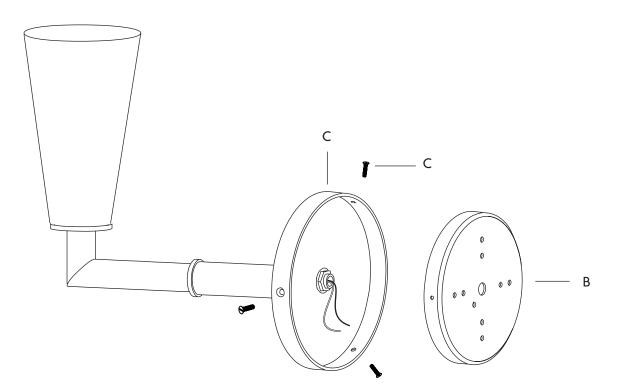
Roll & Hill

)

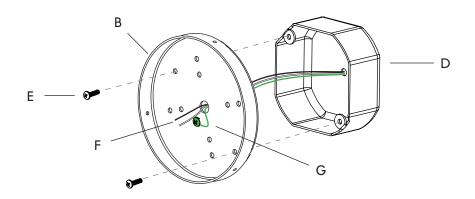
WALL INSTALLATION | GRACE

Note: Please contact a licensed electrician.

1. Start with unscrewing the three screws (A) to release the crossbar (B) from the back-plate (C).



- 2. Mount the crossbar (B) onto J-box (D), and secure it with two screws (E). Be sure to feed the lead and ground (F) wire through the center hole in the crossbar.
- 3. Connect the ground wire to the crossbar using the grounding screw (G).



Roll & Hill

WALL INSTALLATION | GRACE

Note: Please contact a licensed electrician.

- 4. Make the electrical connection between the lead and fixture wires using the provided 2 port wagos (H).
- 5. Fit the fixture (C) over the crossbar (B), and secure it with 3x screws (A).

