

PATIO FURNITURE BUYER'S GUIDE

Selecting the right patio furniture is vital when creating the perfect outdoor space. Your outdoor furniture needs to be functional and comfortable and reflect your style and enhance the overall aesthetics of your outdoor living area. However, choosing the right patio furniture can take time and effort with so many options on the market. In this ultimate guide, we'll walk you through the essential factors to consider when selecting patio furniture and provide tips and tricks to help you create a beautiful and functional outdoor space.



Understand the different types of materials available for patio furniture and their respective advantages and disadvantages.

Here are some of the most common types of patio furniture materials:







Metal

Metal is a popular material for patio furniture because it is durable and weather-resistant. Aluminum, stainless steel and wrought iron are commonly used metals. Aluminum is lightweight and rust-resistant, making it an excellent choice for areas with high humidity. Stainless steel is highly durable and can withstand harsh weather conditions, making it ideal for outdoor use. Wrought iron is also durable but can be heavy and prone to rust if not correctly maintained.

Advantages:

- Durable and long-lasting
- Resistant to harsh weather conditions
- Available in a variety of styles and designs
- Low maintenance

Disadvantages:

- It can be heavy and difficult to move
- Prone to rust if not properly maintained
- It may get hot to the touch in direct sunlight



Wood

Wood is a classic outdoor furniture material known for its natural beauty and durability. Teak, cedar, and eucalyptus are some of the most popular types of wood used in patio furniture. Teak is a dense, durable hardwood resistant to weather, insects, and rot. Cedar is lightweight and has a natural resistance to decay and insects. Eucalyptus is a sustainable hardwood that is durable and resistant to weather and insects.

Advantages:

- Natural and timeless look
- Durable and long-lasting
- Can be refinished or painted
- Available in a variety of styles and designs

Disadvantages:

- Can be expensive
- Requires maintenance such as staining or sealing
- May fade or discolor over time if not properly cared for





Wicker



Wicker is a popular material for outdoor furniture because of its classic and stylish look. Wicker can be made from natural materials such as bamboo, rattan, or willow or synthetic materials such as resin. Natural wicker is lightweight and flexible but may not be as durable as synthetic wicker. On the other hand, synthetic wicker is weather-resistant and easy to clean.

Advantages:

- Stylish and timeless look
- Lightweight and easy to move
- Available in a variety of styles and designs
- Resistant to weather

Disadvantages:

- Natural wicker may not be as durable as synthetic wicker
- May fade or discolor over time
- Synthetic wicker may not be as environmentally friendly





Resin



Resin is a synthetic material that is commonly used in patio furniture. It is lightweight, durable, and resistant to weather and UV rays. Resin is available in various styles and colors, making it a popular choice for outdoor furniture.

Advantages:

- Lightweight and easy to move
- Resistant to weather and UV rays
- Available in a variety of styles and colors
- Low maintenance

Disadvantages:

- It may not be as environmentally friendly as natural materials
- May fade or discolor over time
- It may not be as durable as other materials

In summary, when selecting patio furniture, consider the available material options and their advantages and disadvantages. Choose a material that fits your style, budget and the climate in your area. With careful consideration and maintenance, your patio furniture can last years and provide a beautiful and functional outdoor space.



Size and Style

Determining the size and style of patio furniture that will best fit your outdoor space and complement your home's design.



Determine the size of your outdoor space: Before you start shopping for patio furniture, it's essential to measure your outdoor space to ensure that you select furniture that fits well. Consider the length and width of the area and any obstacles, such as trees or garden beds. In addition, take note of any features in the space that may impact furniture placement, such as steps or changes in elevation.

Consider the intended use of the space: Are you planning to use your outdoor space for dining, lounging, or both? The intended use will determine the type of furniture you need and the size of the pieces. For example, a large dining table and chairs may be a priority if you plan to entertain frequently. On the other hand, a sectional sofa or chaise lounge may be a better fit to create a cozy, relaxing seating area.

Match the furniture style to your home's design: Your outdoor space should be an extension of your home's design, so selecting patio furniture that complements your home's style is essential. Consider wrought iron or wood furniture if your home has a traditional design. If your home is modern, sleek metal or resin wicker pieces may be better.

Choose durable materials: Since patio furniture is exposed to the elements, selecting materials that can withstand outdoor conditions is important. Look for furniture made from materials such as teak, aluminum, or resin wicker, which are durable and weather-resistant.

Remember comfort: While the size and style of your patio furniture are essential, remember comfort. Look for furniture with comfortable cushions or pillows, and consider adding.



Durability

Ensure your patio furniture is built to last and withstand the elements and regular use.

Durability is an essential factor to consider when choosing patio furniture. It is important to select furniture that can withstand exposure to the elements such as rain, sun, and wind. Various materials are used in making patio furniture, and each has its own level of durability. Here are some tips to help you choose durable patio furniture that will last for years:



Material: As mentioned earlier, the material used to make patio furniture is crucial in determining its durability. The most durable materials are wrought iron, aluminum, and teak. These materials are resistant to rust, rot, and weather damage. However, they may require occasional maintenance, such as oiling or painting.

Construction: The construction of the patio furniture also plays a significant role in its durability. Look for furniture that has strong joints, reinforced corners, and sturdy hardware. Avoid furniture glued or held together with staples, as these weaken over time.



Durability

Cushions: If your patio furniture comes with pillows, choose ones made from durable materials such as Sunbrella or Outdura fabric. These fabrics are faderesistant, water-resistant, and easy to clean. Avoid cushions made from low-quality polyester, as they tend to fade and wear out quickly.



Storage: Proper storage is crucial in maintaining the durability of your patio furniture. During the offseason, store your furniture indoors or cover it with a high-quality outdoor cover. Storing during winter will protect it from harsh weather conditions and extend its lifespan





Durability


In conclusion, selecting durable patio furniture is essential for ensuring long-lasting comfort and enjoyment in your outdoor space. Considering the material, construction, cushions, and storage options, you can choose furniture that will withstand the elements and provide years of outdoor relaxation.





Select patio furniture that is both aesthetically pleasing and comfortable for you and your guests.

When selecting patio furniture, comfort is a crucial factor to consider. Your outdoor space should be an extension of your indoor living space and provide you with the same level of comfort and relaxation. Here are some key points to keep in mind when choosing comfortable patio furniture.





Cushions: Look for patio furniture with thick, comfortable cushions that support your back and buttocks. Quality cushions will also retain their shape and firmness for years to come. There are a few different factors to consider regarding the comfort of your patio furniture. First and foremost, you'll want to think about the seating itself. Look for chairs and sofas with thick cushions that provide plenty of comfort and support. Consider materials like Sunbrella fabric, which is durable and resistant to fading, mold, and mildew, making it an excellent choice for outdoor furniture.



Material: Consider the fabric of the cushions and the furniture itself. Materials like mesh or wicker may not be as comfortable as upholstered or padded options. Additionally, certain materials may retain heat, making them uncomfortable to sit on in hot weather.




Ergonomics: Look for patio furniture that is designed with ergonomics in mind. Chairs with angled backs and footrests will provide greater comfort, and chaise lounges with adjustable backs. In addition to cushions, you'll also want to think about the overall design of your patio furniture. Look for pieces with curved backs and armrests that allow you and your guests to sit comfortably for extended periods. Pay attention to the seat depth as well; you'll want to ensure that the chairs or sofas you choose provide enough room for people of all sizes to comfortably.





Size: Ensure the furniture is right for you and your guests. Oversized furniture may look great but must be more comfortable as correctly proportioned pieces. Another important consideration regarding the comfort of your patio furniture is the height of the chairs and tables. Make sure that the chairs you choose are comfortable for you and your guests to sit at and that the tables are comfortable for dining or enjoying drinks. If you plan on using your outdoor space for entertaining, consider choosing a mix of seating options, such as chairs and sofas, to accommodate different preferences.



Test it out: Finally, always test out patio furniture before purchasing. Sit in it, lean back, and get a feel for comfort. Don't be afraid to spend a little extra for high-quality, comfortable furniture that you'll be able to enjoy for years to come.






Finally, remember the little details that can make a big difference in the comfort of your patio furniture. Look for pieces with built-in features like cupholders or adjustable reclining backs, and consider adding additional cushions or pillows for added comfort.



Maintenance

Learn how to properly care for and maintain your patio furniture to extend its lifespan and protect your investment.

Outdoor furniture is an investment that requires proper care and maintenance to ensure that it lasts for years to come. Regular maintenance can extend the lifespan of your patio furniture and protect your investment. Here are some tips on how to properly care for and maintain your outdoor furniture:





Maintenance

Clean your patio furniture regularly

Dirt, dust, and other debris can accumulate on outdoor furniture over time, which can cause wear and tear. To prevent this, clean your patio furniture at least once every season. Use mild soap and warm water to clean the furniture, then rinse thoroughly.

Protect furniture from the elements

Sun, wind, and rain can all damage your patio furniture. To protect it, cover your furniture with a protective cover when it's not in use or during inclement weather. In addition, covering your

Store furniture during winter months

If you live in an area with harsh winters, storing your patio furniture indoors during the colder months is recommended. Keeping away will protect the furniture from snow and ice, which can cause damage.

Check for rust and other damage

Outdoor furniture can develop rust over time. Therefore, checking your furniture regularly for signs of wear and tear is essential. If you notice any damage, address it immediately to prevent further damage.

Use protective coatings

Applying protective coatings such as sealants and paint can help extend the lifespan of your patio furniture. In addition, protective coats will help protect the furniture from sun, rain, and other weather elements.



Maintenance



Clean your patio furniture regularly

Dirt, dust, and other debris can accumulate on outdoor furniture over time, which can cause wear and tear.

To prevent this, clean your patio furniture at least once every season.

Use mild soap and warm water to clean the furniture, then rinse thoroughly.

Protect furniture from the elements

Sun, wind, and rain can all damage your patio furniture. To protect it, cover your furniture with a protective cover when it's not in use or during inclement weather. In addition, covering your



Store furniture during winter months

If you live in an area with harsh winters, storing your patio furniture indoors during the colder months is recommended. Keeping away will protect the furniture from snow and ice, which can cause damage.



Sustainability

Lower your environmental impact. Choose patio furniture made with sustainable materials or manufactured with eco-friendly processes.



As consumers become increasingly environmentally conscious, sustainability has become an important factor to consider when selecting patio furniture. Sustainable patio furniture is made from materials that are eco-friendly and sourced in a responsible manner. Some materials that are commonly used in sustainable patio furniture include recycled plastic, reclaimed wood, and bamboo.

In addition to choosing sustainable materials, you can also look for furniture that is made by companies with a commitment to sustainability. Some companies use renewable energy sources, reduce waste in their production processes, and prioritize fair labor practices.

By selecting sustainable patio furniture, you can help reduce your environmental footprint and contribute to a more sustainable future. Not only will you be making a positive impact on the environment, but you can also enjoy your outdoor space with peace of mind knowing that your furniture was produced in an environmentally responsible manner



