
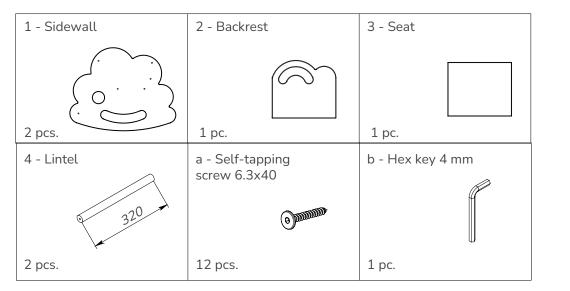
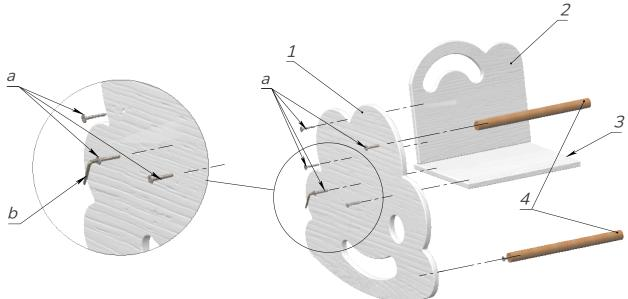


Rocker chair "Cloud"




ASSEMBLY DETAILS







Connect the backrest (2), seat (3) and alintel (4) to the sidewall (1) using the screws (a) and a hex key (b). See Pic. 1.



Pic. 2

Attach the other sidewall (1) to the previously assembled construction using the screws (a) and a hex key (b). See Pic. 2.



Use only for its intended purpose, indoors, under the direct supervision of adults.

Responsibility for any damage incurred by children during play on the furniture rests with the supervising adults.

Always be vigilant during children's play.