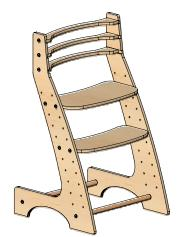
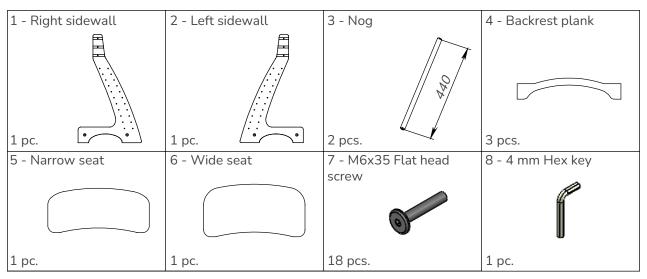
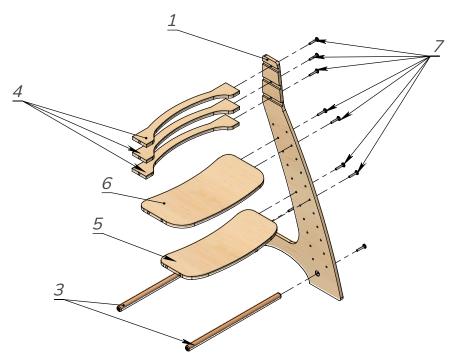


## Giraffe' chair



## ASSEMBLY DETAILS

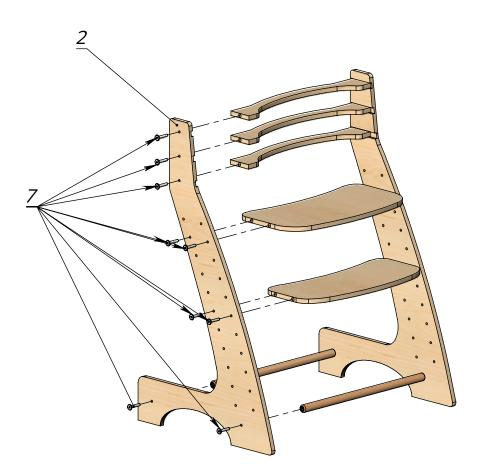




## Pic. 1

Take the Right sidewall (1) and using the screws (7) and a Hex key (8), connect both Seats (5,6), Backrest planks (4) and Nogs (3) to it. See Pic. 1





## Pic. 2

Take the screws (7) and using a Hex key (8), connect the Left sidewall (2) to the previously assembled construction



Use only for its intended purpose, indoors, under the direct supervision of adults. Maximum load weight - 60 kg / 132 lbs. Responsibility for any damage incurred by children during play on the furniture rests with the supervising adults. Always be vigilant during children's games. Have any questions? Contact us: support@woodandhearts.com