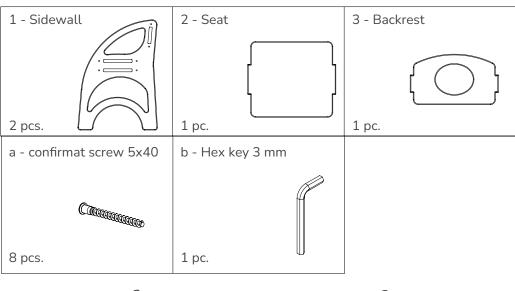


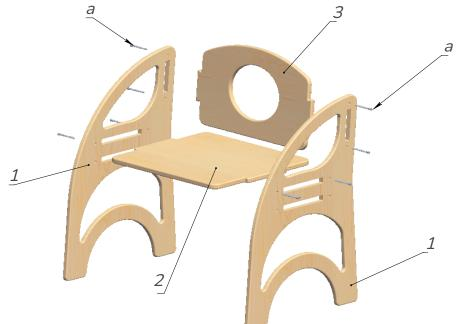
Pic. 1

Chair Small House



ASSEMBLY DETAILS

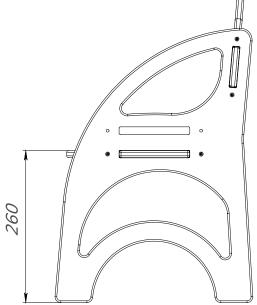




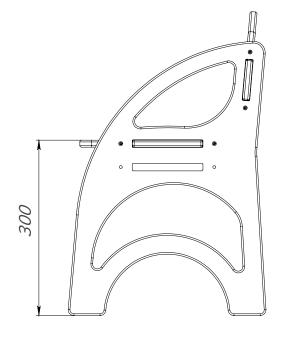
Take the seat (2) and the back (3) and using the confirmation screws (a) and a hex key (b) connect the sidewalls (1). See Pic. 1



Depending on the child's age and height, attach the seat in a corresponding position.







For the age of 4-6 years old



Use only for its intended purpose, indoors, under the direct supervision of adults.

Responsibility for any damage incurred by children during play on the furniture rests with the supervising adults.

Always be vigilant during children's games.