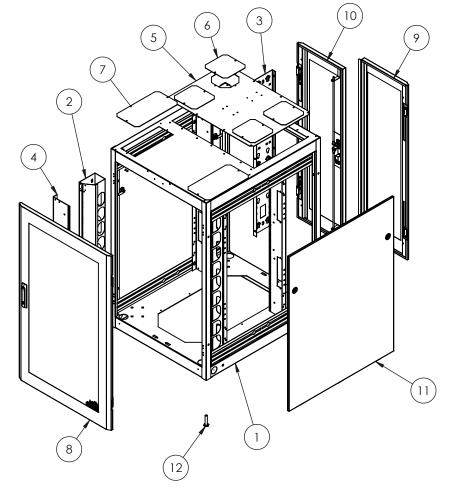
KitNet27x42x36_2195-001_Eng



NO.	NOTE	DESCRIPTION		
1	2195-002	FRAME 30 x 48 x 36 SERIES 4000		
2	1305022704	VERTICAL CABLE MGT 3.25 x (24) x 5		
3	2472-022	U.A.C. / V.C.M. 24RU 1 x (42) x 6	1	
4	1305039134 - (42)	MOUNTING RAIL CAGE-NUT 5.25" FOR BRUSH	4	
5	1305039067 - (27)	TOP COVER 4 FAN CUT-OUTS 6"	1	
6	1305027783	6" FAN CUTOUT COVER PLATE	4	
7	1305038320	TOP FRONT COVER PLATE	2	
8	1305028741	PERFORATED DOOR (27 x 42)	1	
9	1305028742	SPLIT DOOR PERFORATED LH (27 x 42)	1	
10	1305028743	SPLIT DOOR PERFORATED RH (27 x 42)	1	
11	1305028637	SIDE PANEL (42) x 36 WITH LOCKS	2	
12	OHIO NUT & BOLT FH 4440	LEVELLER, STEEL BASE 1/2-13	4	

NOTES:

- 1 MOUNTING RAIL TO HAVE RU MARKINGS.
- 2 APPROXIMATE WEIGTH: 229 LB.
- 3 CAPACITY: 3000 LB
- 4 50 CAGE-NUTS 10-32 SHIPPED LOOSE.
- 5 50 TRUSS HEAD SCREW 10-32 x 1/2 SHIPPED LOOSE.
- 6 FINISH: TEXTURED POWDER COAT
- 7 CERTIFIED TO CSA STANDARD C22.2 NO. 70950-1



PROPRIETARY AND CONFIDENTIAL THE INFORMATION CONTAINED IN THIS

DRAWING IS THE SOLE PROPERTY OF ELECTRON METAL A.I.G. INC. ANY REPRODUCTION IN PART OR AS A WHOLE WITHOUT THE WRITTEN PERMISSION OF A.I.G. ELECTRON METAL INC IS PROHIBITED.

BY:	Tit
D.	1111
٥.	
ED BY:	

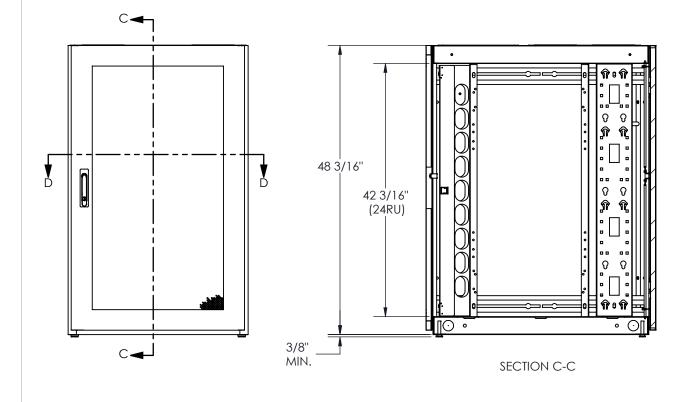
E.D.

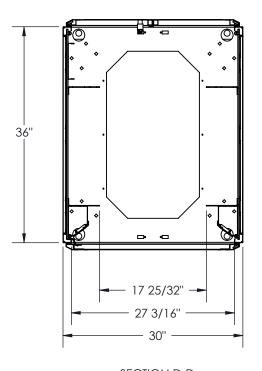
tle:

SERIES 4000 24RU (27 x 42) x 36 NET CFG 30 x 48 x 36

PROJECT:	FILE:				
G:\SWDwgs\Cabinets\Ser4000\EnsemblesReseau\	KitNet27x42x36_2195-001_Eng				
PARINO: CB4KNW-272436	2195-001	REV.:	3:64	2018-02-18	1 / 2

3





SECTION D-D

2/2



PROPRIETARY AND CONFIDENTIAL

THE INFORMATION CONTAINED IN THIS DRAWING IS THE SOLE PROPERTY OF ELECTRON METAL A.I.G. INC. ANY REPRODUCTION IN PART OR AS A WHOLE WITHOUT THE WRITTEN PERMISSION OF A.I.G. ELECTRON METAL INC IS PROHIBITED.

DRAWN BY:
E.D.

CHECKED BY:
E.D.

SERIES 4000 24RU (27 x 42) x 36 NET CFG 30 x 48 x 36

5 4 3