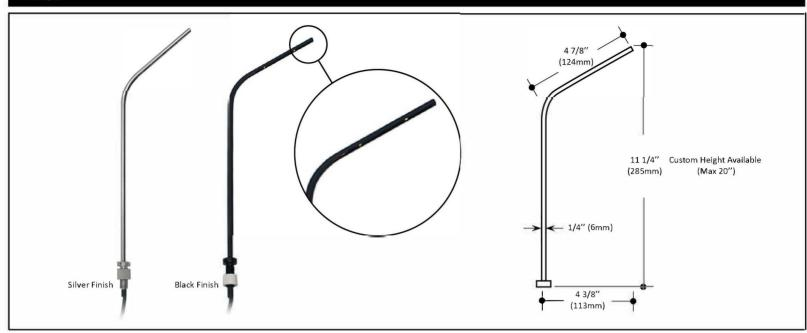


Part # 4003-R

## **Reed Series-Curve**

Туре	
Project	
Catalog No.	

### **IMAGE**



### **DESCRIPTION**

- Ultra slim 1/4" (6mm) diameter.
- · Zen-Like ultra clean minimalist design.
- 100° ultra wide beam angle to cover longer items not requiring a spot focus.
  Creates an ambience in the showcase.
- High colour accuracy of 90+ CRI.
- 3W total with a 290 lumens of illumination.
- Custom stem heights available up to a maximum of 20".
- Stem height is Tuneable on site for exact site conditions.
- Custom finishes available.
- cULus Listed.

### **FEATURES**

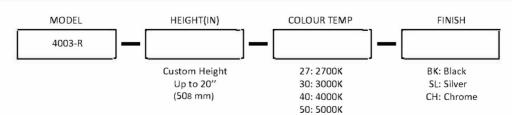
- Showcase Lighting
- Retail Displays
- Exhibit Lighting

### **SPECIFICATIONS**

Input <b>V</b> oltage	Remote driver 110 VAC in 350mA out	
Wattage	3W	
Colour Temp	2700K / 3000K / 4000K / 5000K	
Lumen Output	290 Lm@3000K; 95Lm/W	
CRI	>90	
Beam Angle	100°	
Power Factor	0.93	
Lamp Life	>50,000 hours	
Environment	IP20	
Certification	cULus	
Warranty	5 years - see published warranty terms for details	

<sup>\*</sup> Product specifications subject to change without notice.

### **ORDERING INSTRUCTIONS**



Example: 4003-R-10-30-BK = 4003-R, height 10 inches, 3000K, black finish



www.revlite.com info@revlite.com Phone: 416-299-7211







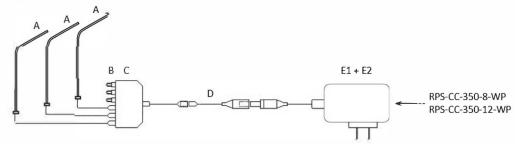
art	#	4002 D
		4003-R

# **Reed Series-Curve**

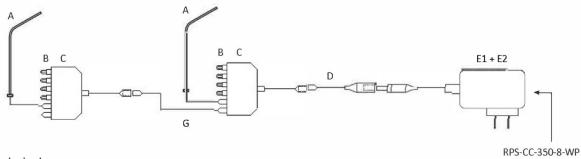
Т <b>у</b> ре	
Project	
Catalog No.	

### WIRING DIAGRAM - For reference purposes only. Not for installation. Not to scale.

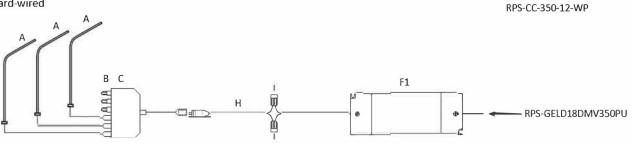
### Plug and Play wiring



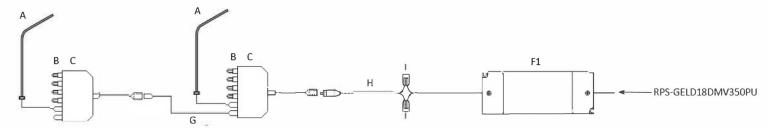
### Alternate Plug and Play wiring



#### Hard-wired



### Alternate Hard-wired



Max wiring distance between power supply and fixture is 20 feet. Up to six fixtures can be wired to a single distribution box (CC-6SP-500).

Α	Reed Series - Curve		RPS-GELD18DMV350PU, Constant Current Power Supply-Hardwire
В	CC-6SP-JP (Jumper)		(Min. # fixtures = 1, Max. # fixtures = 16)
С	CC-6SP-500 (5 jumpers included)		CC-1000-2, Constant Current extension cables in 1M, 1.5M & 2M
D	CC-AD00-2, 4" adapter cable. Male DC converter plug to male constant current		CC-1500-2, CC-2000-2
E1	RPS-CC-350-8-WP, Constant Current Power Supply- Plug n Play (Max. # fixtures = 7)	Н	CC-100-01M, 4" Constant Current Male with pigtail
E2	RPS-CC-350-12-WP, Constant Current Power Supply- Plug n Play (Max. # fixtures=10)	1	221-412, Wire Clamp





