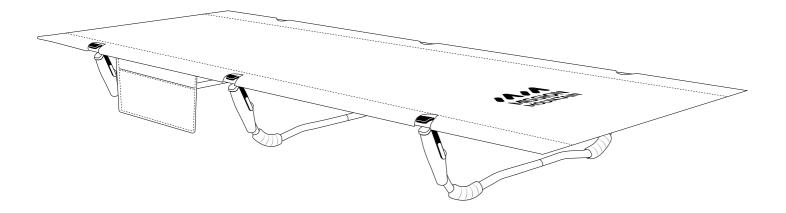
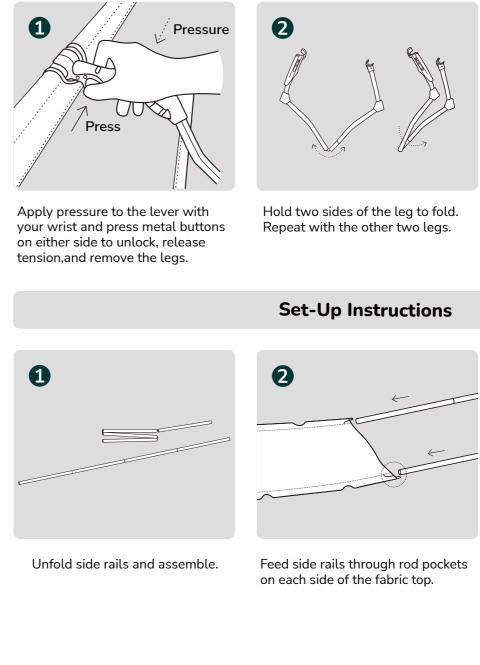
How to Disassemble



Mission Mountain A4 Camp Cot

Snooze in a snap, camping just got comfier.





Precautions

Please ensure the frame sections snap onto the side bars securely and the feet are in place before use.Use the camp cot on a firm, level surface for stability.

Package List



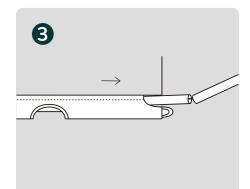


Storage Bag*1

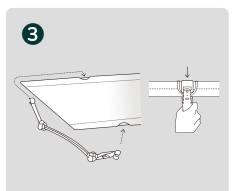
Side Rail*2

Made in China

Installation Manual



Remove the side rails from the pockets of the fabric top. Slide to separate and fold.



Unfold leg frames and click to secure. Attach leg frame brackets to side rails. Align all the tensioning levers on one side. Set the cot on its side, levers facing up, and apply pressure to lock the levers into position.

