
ASSEMBLY INSTRUCTIONS

EEI-6339/6340

V1.27.01.23





Let's get started!

*modway



Read through all of the instructions before starting



Approx. 30 minutes assembly time



2 people recommended for assembly



Care instructions are listed in the last step of this manual



Make sure you have all parts and components before discarding any packing materials **Only use hand tools to assemble this item**. Do not use power tools. Do not tighten bolts or screws completely until all hardware is lined up and inserted into the holes.

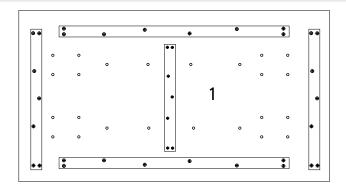
Do not over-tighten screws and bolts to avoid stripping the hardware or cracking the item.

Assemble your item on a flat, carpeted area, with plenty of space to work. This will prevent damage and scratches to your floors or the item while you're assembling the product.

Keep all components and packaging out of reach of children or animals to avoid risk of choking or suffocation.

Furniture components:

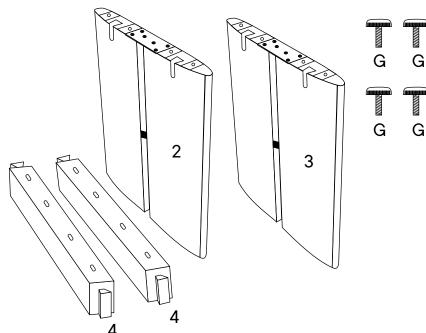
1	Top Panel	x 1
2	Left Leg	x 1
3	Right Leg	x 1
4	Bottom Support	x2



	Е			Е			Е			Е	
0	0	0	0	0	0	0	0	0	0	0	0
	Е			Ε			Ε			Е	
0	0	0	0	0	0	0	0	0	0	0	0

Provided hardware:

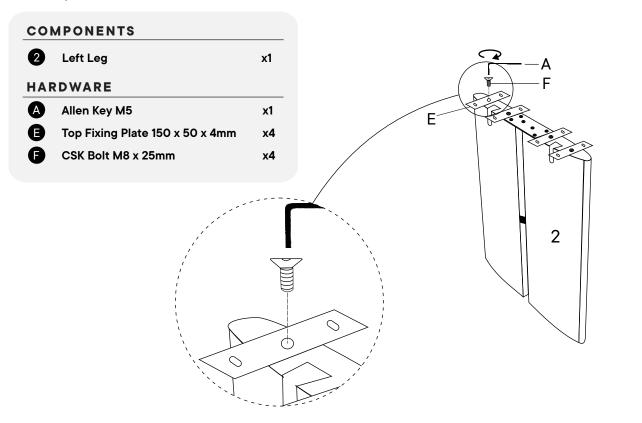
A		Allen Key M5	x1
В		JCB Bolt M8 x 25mm	x16
С		Flat Washer M8	x24
D		JCB Bolt M8 x 50mm	х8
E	0 • 0	Top Fixing Plate 150 x 50 x 4mm	x8
F		CSK Bolt M8 x 25mm	х8
G		Leveler Ø12 x 6mm (Pre Assembled)	x 4

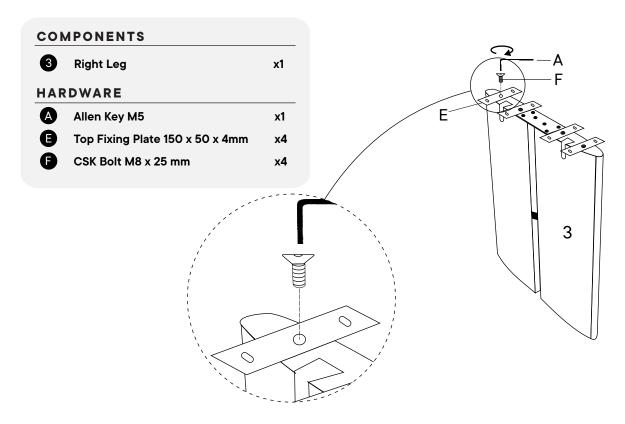


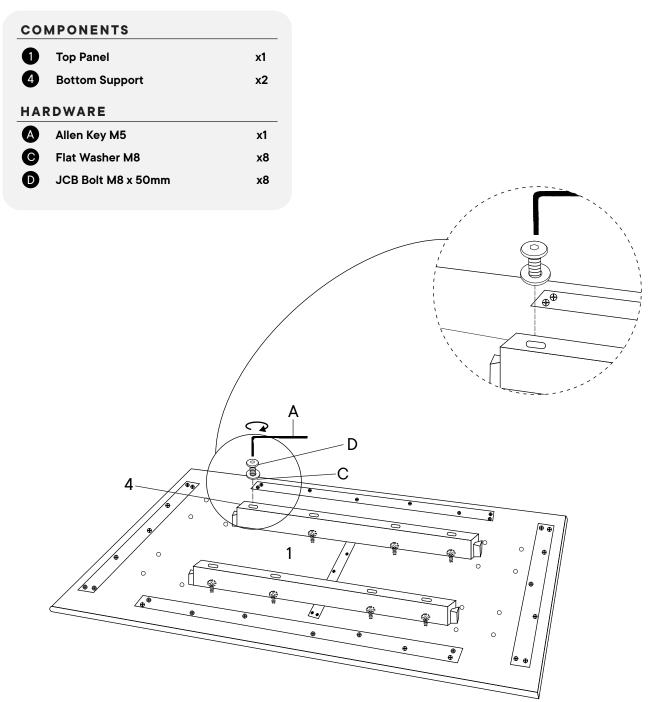


Missing parts or hardware? Need assistance? Contact us before returning your item. We're here to help! 609.256.9000 • cs@modway.com

Step 1



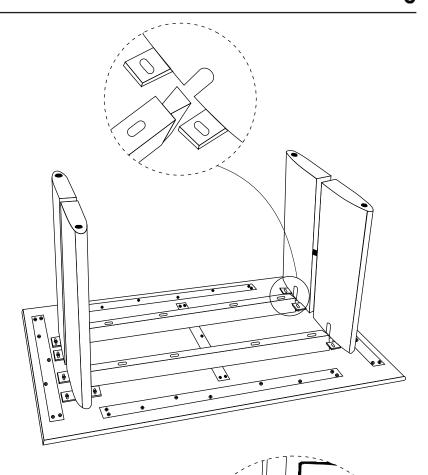


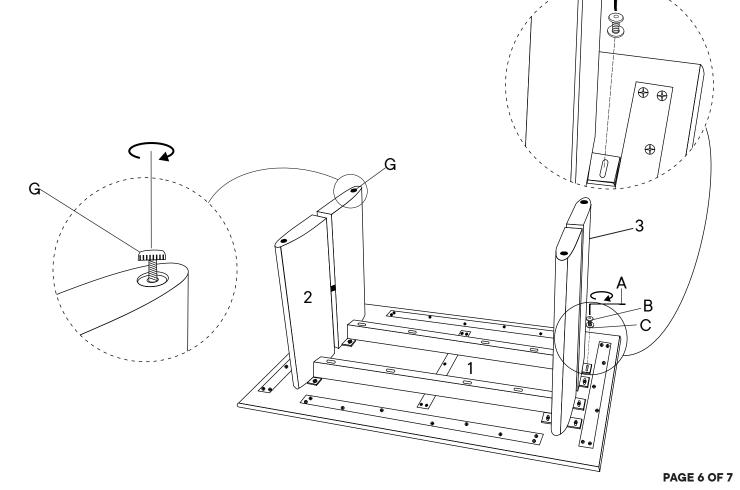


COMPONENTS		
1 Top Panel	x1	
Left Leg	x1	
ARDWARE		
Allen Key M5	x1	
JCB Bolt M8 x 25mm	x1 x8	
Flat Washer M8	x8	
-		
	2 A C P P P P P P P P P P P P P P P P P P	

*modway

0	Top Panel	x1
3	Right Leg	x1
HAI	RDWARE	
A	Allen Key M5	x1
₿	JCB Bolt M8 x 25mm	х8
0	Flat Washer M8	х8
G	Leveler Ø12 x 6mm	x4





Great job!

Dining table assembly is complete




CARING FOR YOUR ITEM

Indoor use only.

Not contract grade.

Clean using a non-abrasive cloth and a mild cleaner.

Never use harsh chemicals, as they could damage the finish or integrity of the item.



CONNECT WITH US! (6) (7)







Tag us @modway_furniture and #modway for a chance to be featured.