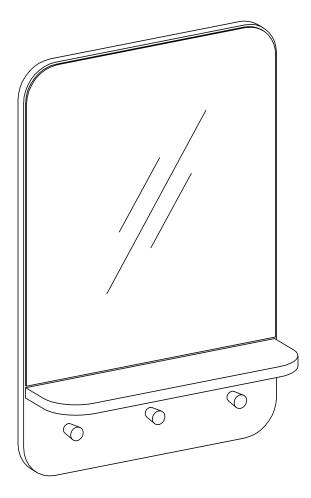
ASSEMBLY INSTRUCTIONS EEI-6348



Questions? Contact us! 609.256.9000 • cs@modway.com www.modway.com



Let's get started!

*modway



Read through all of the instructions before starting



Approx. 60 minutes assembly time



2 people recommended for assembly Care instructions are listed in the last step of this manual



Make sure you have all parts and components before discarding any packing materials **Only use hand tools to assemble this item**. Do not use power tools. Do not tighten bolts or screws completely until all hardware is lined up and inserted into the holes.

Do not over-tighten screws and bolts to avoid stripping the hardware or cracking the item.

Assemble your item on a flat, carpeted area, with plenty of space to work. This will prevent damage and scratches to your floors or the item while you're assembling the product.

Keep all components and packaging out of reach of children or animals to avoid risk of choking or suffocation.

Furniture components:

| 1 | Mirror Board | x1 |
|---|--------------|----|
| 2 | Shelf | x1 |

Provided hardware:

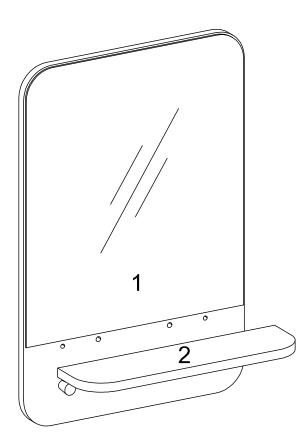
| A | | Plastic Dowel Ø8 x 32 mm | x2 |
|---|------------------------------|--------------------------|----|
| в | | Screw M 6.3 x 50 mm | x2 |
| с | ()mmm> | Screw M 6 x 13 mm | x6 |
| D | Ommuni | Screw M 4 x 25 mm | x3 |
| Е | () | Screw M 8 x 38 mm | x2 |
| F | | Allen Key | x1 |
| G | | Fisher Ø8 mm | x2 |
| н | () | Handle | x3 |
| I | $\bigcirc \circ \circ \circ$ | Hanging Plates | x2 |

What you need:

Phillips Head Screwdriver

You may also need:

- + Power Drill
- + Level



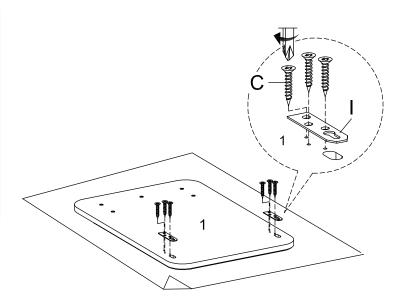
Wait!

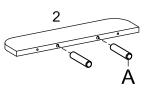
Missing parts or hardware? Need assistance? Contact us before returning your item. We're here to help! 609.256.9000 • cs@modway.com

*modway

Step 1

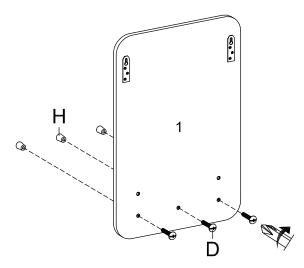
HARDWARE Plastic Dowel Ø8 x 32 mm A x2 C Screw M 6 x 13 mm **x6 Hanging Plates** 0 x2 COMPONENTS x1 1 **Mirror Board** x1 2 Shelf



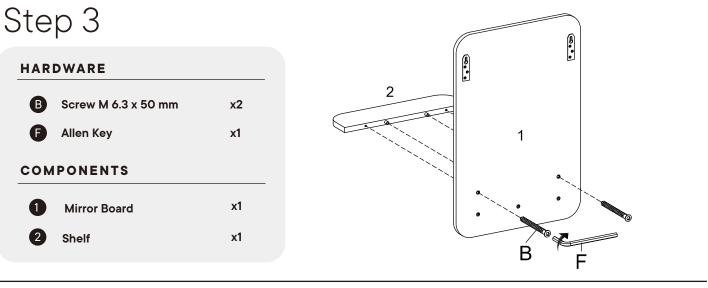


Step 2

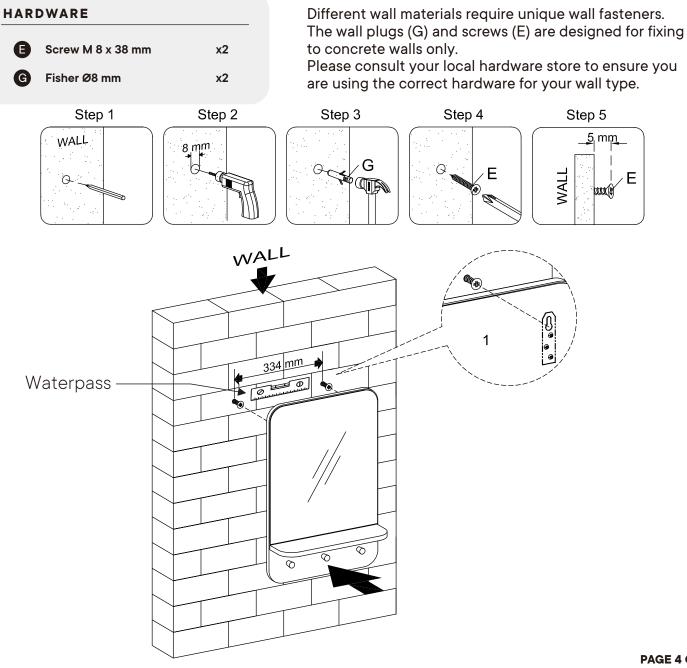




*modway



Step 4



Great job!

Mirror assembly is complete

CARING FOR YOUR ITEM

Indoor use only.

Not contract grade.

Clean using a non-abrasive cloth and a mild cleaner.

Never use harsh chemicals, as they could damage the finish or integrity of the item.

CONNECT WITH US!

Tag us **@modway_furniture** and **#modway** for a chance to be featured.

