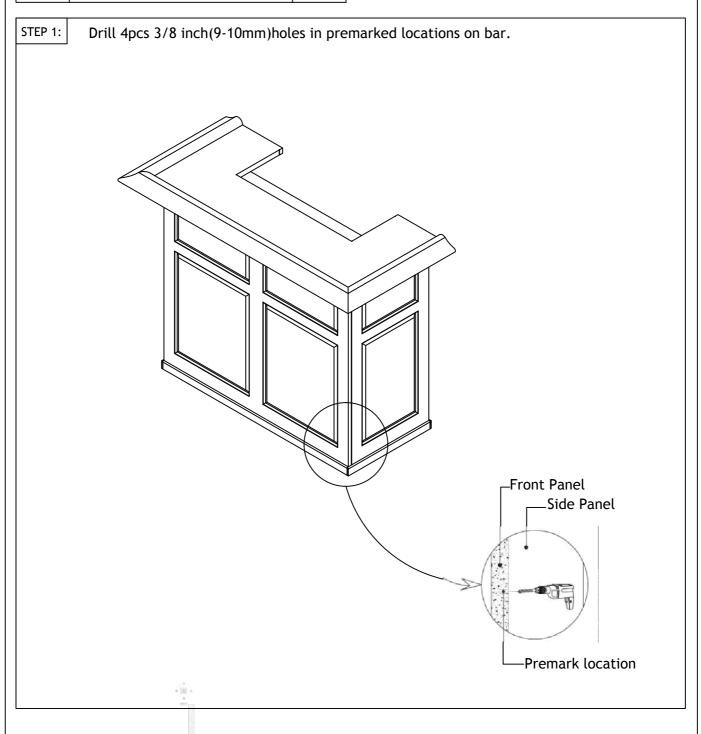
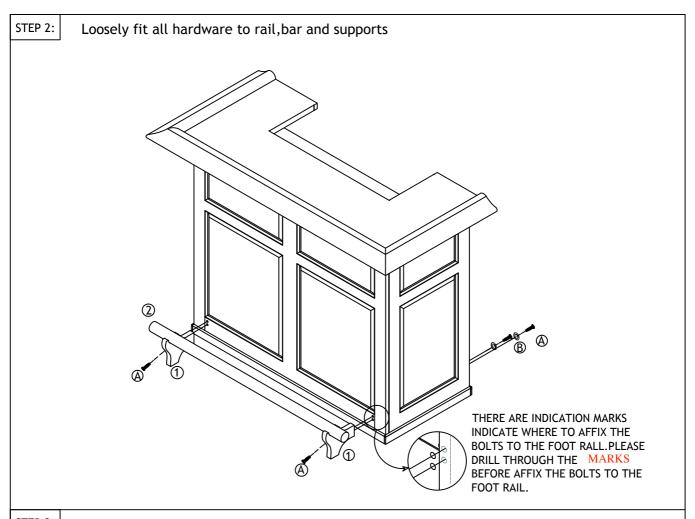
ASSEMBLY INSTRUCTIONS

MODEL:FR60 – FOOT RAIL FOR 60" DRY BAR
Read this instruction carefully.Refer hardware and furniture parts list for guidance.Be sure all parts are complate,before assembling. Place all wooden furniture part on a clean and flat soft surface to prevent scratches. Refer steps provided as assembling guide.

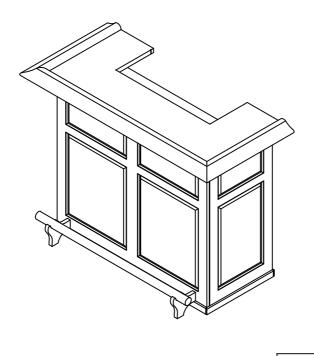
PART LIST				
ITEM	DESCRIPTION		QTY	
1	Brackets		2 PCS	
2	Bar		1 PC	

	HARDWARE LIST				
ITEM	DESCRIPTION	QTY			
Α	Bolt (1/4"*1-3/4")	0	6 PCS		
В	Washers(Dia16mm)	0	4 PCS		





STEP 3: Tighten bolts on foot rail 1st then tighten bolts inside bar to secure.



COMPLETED ASSEMBLY